## Medicaid At-A-Glance January 2016 – House District Medicaid Information

#### **House District 1**

Comprised of all of Lee and Scott Counties; all of the City of Norton; and part of Wise County

#### **House District 2**

Comprised of part of Prince William and Stafford Counties

#### **House District 3**

Comprised of all of Bland, Buchanan, and Tazewell Counties; and part of Russell County

#### **House District 4**

Comprised of all of Dickenson County; and part of Russell, Washington, and Wise Counties

#### **House District 5**

Comprised of the Cities of Bristol and Galax; Grayson County; and part of Smyth and Washington Counties

#### **House District 6**

Comprised of all of Carroll and Wythe Counties; and part of Smyth County

#### **House District 7**

Comprised of all of Floyd County; and part of Montgomery and Pulaski Counties

#### **House District 8**

Comprised of all of Craig County; all of the City of Salem; and part of Montgomery and Roanoke Counties

#### **House District 9**

Comprised of all of Patrick County; part of Franklin and Henry Counties

#### **House District 10**

Comprised of parts of Clark, Frederick, and Loudon Counties

#### **House District 11**

Comprised of part of the City of Roanoke

#### **House District 12**

Comprised of all of Giles County; all of the City of Radford; and part of Montgomery and Pulaski Counties

#### **House District 13**

Comprised of all of the City of Manassas Park; and part of Prince William County

#### **House District 14**

Comprised of all of the City of Danville; and part of Henry and Pittsylvania Counties

#### **House District 15**

Comprised of all of Page and Shenandoah Counties; and part of Rockingham and Warren Counties

#### **House District 16**

Comprised of all of the City of Martinsville; and part of Henry and Pittsylvania Counties

#### **House District 17**

Comprised of part of Botetourt and Roanoke Counties; and part of the City of Roanoke

#### **House District 18**

Comprised of all of Rappahannock County; and part of Culpeper, Fauquier, and Warren Counties

#### **House District 19**

Comprised of Alleghany County; the Cities of Bedford and Covington; and part of Bedford and Botetourt Counties

#### **House District 20**

Comprised of all of Highland County; all of the Cities of Staunton and Waynesboro; and part of Augusta and Nelson Counties

#### **House District 21**

Comprised of part of the Cities of Chesapeake and Virginia Beach

#### **House District 22**

Comprised of part of Bedford, Campbell, and Franklin Counties; and part of the City of Lynchburg

#### **House District 23**

Comprised of part of Amherst and Bedford Counties; and part of the City of Lynchburg

#### **House District 24**

Comprised of Bath and Rockbridge Counties; the Cities of Buena Vista and Lexington; and part of Amherst and Augusta Counties

#### **House District 25**

Comprised of part of Albemarle, Augusta, and Rockingham Counties

#### **House District 26**

Comprised of all of the City of Harrisonburg; and part of Rockingham County

#### **House District 27**

Comprised of part of Chesterfield County

#### **House District 28**

Comprised of part of the City of Fredericksburg; and part of Stafford County

#### **House District 29**

Comprised of all of the City of Winchester; and part of Frederick and Warren Counties

#### **House District 30**

Comprised of all of Madison and Orange Counties; and part of Culpeper County

#### **House District 31**

Comprised of part of Fauquier and Prince William Counties

#### **House District 32**

Comprised of part of Loudoun County

#### **House District 33**

Comprised of part of Clarke, Frederick, and Loudoun Counties

#### **House District 34**

Comprised of part of Fairfax and Loudoun Counties

#### **House District 35**

Comprised of part of Fairfax County

#### **House District 36**

Comprised of part of Fairfax County

#### **House District 37**

Comprised of all of the City of Fairfax; and part of Fairfax County

#### **House District 38**

Comprised of part of Fairfax County

#### **House District 39**

Comprised of part of Fairfax County

#### **House District 40**

Comprised of part of Fairfax and Prince William Counties

#### **House District 41**

Comprised of part of Fairfax County

#### **House District 42**

Comprised of part of Fairfax County

#### **House District 43**

Comprised of part of Fairfax County

#### **House District 44**

Comprised of part of Fairfax County

#### **House District 45**

Comprised of part of the City of Alexandria; and part of Arlington and Fairfax Counties

#### **House District 46**

Comprised of part of the City of Alexandria

#### **House District 47**

Comprised of part of Arlington County

#### **House District 48**

Comprised of part of Arlington and Fairfax Counties

#### **House District 49**

Comprised of part of Arlington and Fairfax Counties

#### **House District 50**

Comprised of all of the City of Manassas; and part of Prince William County

#### **House District 51**

Comprised of part of Prince William County

#### **House District 52**

Comprised of part of Prince William County

#### **House District 53**

Comprised of all of the City of Falls Church; and part of Fairfax County

#### **House District 54**

Comprised of part of Caroline and Spotsylvania Counties

#### **House District 55**

Comprised of part of Caroline, Hanover, and Spotsylvania Counties

#### **House District 56**

Comprised of all of Louisa County; part of Goochland, Henrico, and Spotsylvania Counties

#### **House District 57**

Comprised of all of the City of Charlottesville; and part of Albemarle County

#### **House District 58**

Comprised of all of Greene County; and part of Albemarle, Fluvanna, and Rockingham Counties

#### **House District 59**

Comprised of all of Appomattox and Buckingham Counties; and part of Albemarle, Campbell, and Nelson Counties

#### **House District 60**

Comprised of all of Charlotte, Halifax, and Prince Edward Counties; and part of Campbell County

#### **House District 61**

Comprised of Amelia, Cumberland, Mecklenburg, and Nottoway Counties; and part of Lunenburg County

#### **House District 62**

Comprised of part of Chesterfield, Henrico, and Prince George Counties; and part of the City of Hopewell

#### **House District 63**

Comprised of the City of Petersburg; part of Chesterfield, Dinwiddie, and Prince George Counties; and part of the City of Hopewell

#### **House District 64**

Comprised of part of the Cities of Franklin and Suffolk; and part of Isle of Wight, Prince George, Southampton, Surry, and Sussex Counties

#### **House District 65**

Comprised of all of Powhatan County; and part of Chesterfield, Fluvanna, and Goochland Counties

#### **House District 66**

Comprised of all of the City of Colonial Heights; and part of Chesterfield County

#### **House District 67**

Comprised of part of Fairfax and Loudoun Counties

#### **House District 68**

Comprised of part of Chesterfield and Henrico Counties; and part of the City of Richmond

#### **House District 69**

Comprised of part of the City of Richmond; and part of Chesterfield County

#### **House District 70**

Comprised of part of Chesterfield and Henrico Counties; and part of the City of Richmond

#### **House District 71**

Comprised of part of Henrico County; and part of the City of Richmond

#### **House District 72**

Comprised of part of Henrico County

#### **House District 73**

Comprised of part of Henrico County

#### **House District 74**

Comprised of all of Charles City County; part of Henrico County; and part of the City of Richmond

#### **House District 75**

Comprised of all of Brunswick and Greensville Counties; all of the City of Emporia; part of Dinwiddie, Isle of Wight, Lunenburg, Southampton, Surry, and Sussex Counties; and part of the City of Franklin

#### **House District 76**

Comprised of part of the Cities of Chesapeake and Suffolk

#### **House District 77**

Comprised of part of the Cities of Chesapeake and Suffolk

#### **House District 78**

Comprised of part of the City of Chesapeake

#### **House District 79**

Comprised of part of the Cities of Norfolk and Portsmouth

#### **House District 80**

Comprised of part of the Cities of Chesapeake, Norfolk, Portsmouth, and Suffolk

#### **House District 81**

Comprised of part of the Cities of Chesapeake and Virginia Beach

#### **House District 82**

Comprised of part of the City of Virginia Beach

#### **House District 83**

Comprised of part of the Cities of Norfolk and Virginia Beach

#### **House District 84**

Comprised of part of the City of Virginia Beach

#### **House District 85**

Comprised of part of the City of Virginia Beach

#### **House District 86**

Comprised of part of Fairfax and Loudoun Counties

#### **House District 87**

Comprised of part of Loudoun and Prince William Counties

#### **House District 88**

Comprised of part of Fauquier, Spotsylvania, and Stafford Counties; and part of the City of Fredericksburg

#### **House District 89**

Comprised of part of the City of Norfolk

#### **House District 90**

Comprised of part of the Cities of Norfolk and Virginia Beach

#### **House District 91**

Comprised of all of the City of Poquoson; part of the City of Hampton; and part of York County

#### **House District 92**

Comprised of part of the City of Hampton

#### **House District 93**

Comprised of all of the City of Williamsburg; part of James City and York Counties; and part of the City of Newport News

#### **House District 94**

Comprised of part of the City of Newport News

#### **House District 95**

Comprised of part of the Cities of Hampton and Newport News

#### **House District 96**

Comprised of part of James City and York Counties

#### **House District 97**

Comprised of all of New Kent County; and part of Hanover and King William Counties

#### **House District 98**

Comprised of all of Essex, Gloucester, King and Queen, Mathews, and Middlesex Counties; and part of and Prince William County

#### **House District 99**


Comprised of all of King George, Lancaster, Northumberland, Richmond, and Westmoreland Counties; and part of Caroline County

#### **House District 100**

Comprised of all of Accomack and Northampton Counties; and part of the Cities of Norfolk and Virginia Beach

Comprised of all of Lee and Scott Counties; all of the City of Norton; and part of Wise County (SFY 2015 Data Below)

Total District Population (2010): Medicaid/FAMIS Population <sup>2</sup> :	80,508 23,443
<del>-</del>	· · · · · · · · · · · · · · · · · · ·
Population with Medicaid or FAMIS:	29%
Enrolled Fee-for-Service (FFS) <sup>3</sup> :	8,337
Enrolled Managed Care Organization (MCO):	14,981
Commonwealth Coordinate Care (CCC):	9
In PACE Program <sup>4</sup> :	116
Dually Eligible Medicare Enrollees <sup>5</sup> :	5,731
In Nursing Facility <sup>6</sup> :	680
In Home/Community-based Waiver <sup>7</sup> :	685
In Money Follows the Person Program (MFP):	4
Total Costs for All recipients <sup>8</sup> :	\$114,034,086



Covered Population <sup>9</sup>	Number	Percent <sup>10</sup>
Adults	2,350	10%
Aged	1,659	7%
Blind and Disabled	4,996	21%
Children	9,845	42%
Other	4,206	18%
SMI GAP	122	0%
Pregnant women	387	2%

Service Categories	Total cost	Recipients <sup>11</sup>
Acute Care	\$12,867,528	5,465
Behavioral Health	\$10,093,699	1,481
Dental	\$386,653	6,009
Long Term Care <sup>12</sup>	\$20,643,650	1,155
MCO Payments <sup>13</sup>	\$57,664,409	14,828
Pharmacy	\$1,912,621	4,740
Primary Care <sup>14</sup>	\$10,465,525	8,571

Age Group <sup>15</sup>	Number	Percent <sup>10</sup>
0-20 years	10,489	45%
21-64 years	9,946	42%
65+ years	3,008	13%
85+ years	473	2%

Medanion 31 lans Operating in State	
Virginia Premier Health Plan	
Anthem	
INTotal Health	
Coventry Cares of Virginia	

171050 C timzea 1105 pitais
Holston Valley Medical Center
Lonesome Pine Hospital
Norton Community Hospital
Indian Path Hospital
Caris Healthcare, LP

Most Utilized Hospitals

Most Utilize	ea mursing	racinues
L-Rig Stone G	lan	

Heritage Hall-Big Stone Gap Lee Nursing and Rehabilitation

NOVA Hardth and Dahahilitadia

NOVA Health and Rehabilitation

Ridgecrest Manor Nursing and Rehabilitation Center

Heritage Hall Wise

<sup>&</sup>lt;sup>1</sup> This data is deemed reliable, however, due to the transient nature of the population and exacting geographic boundaries of the districts, there may be some variation in the data.

<sup>&</sup>lt;sup>2</sup> Figures based on all enrollees with a valid Virginia zip code; individuals enrolled under a temporary detention order are not included

<sup>&</sup>lt;sup>3</sup> Fee-for-Service includes individuals enrolled in adult care residences

<sup>&</sup>lt;sup>4</sup> Individuals are mutually exclusive between FFS, CCC, PACE or MCO categories

<sup>&</sup>lt;sup>5</sup> Based on any Medicare insurance, Part A, Part B or Parts A and B; individuals may be included in FFS, CCC or PACE counts

<sup>&</sup>lt;sup>6</sup> Includes skilled nursing facilities and intermediate care facilities; individuals included in FFS or CCC counts

<sup>&</sup>lt;sup>7</sup> Individuals in waivers may be included in FFS, CCC or MCO counts

<sup>&</sup>lt;sup>8</sup> Excludes transportation and other per member per month costs

Full coverage groups may include emergency (i.e., short term) Medicaid enrollees; **Adults** include adults in low-income families with children categories, former foster care and adult refugees; **Children** does not include children in blind, disabled, or pregnant women categories; **Other** includes individuals enrolled in limited benefit categories such as family planning services, the SMI GAP program and certain Medicare beneficiaries; **SMI Gap** is a sub-category of **Other** 

<sup>10</sup> Numbers may not add up to 100% due to rounding

<sup>&</sup>lt;sup>11</sup> Recipients are unduplicated within each category but may be duplicated between categories

<sup>&</sup>lt;sup>12</sup> Includes skilled nursing facilities, intermediate care facilities, home health, consumer directed services and assessments

<sup>&</sup>lt;sup>13</sup> Refers to capitation payments to plans

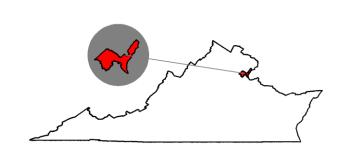
<sup>&</sup>lt;sup>14</sup> Includes laboratory, x-ray, physician and other practitioner claims

<sup>15</sup> Age 85+ is a subset of the 65+ category

<sup>&</sup>lt;sup>16</sup>Does not include health plans participating in the CCC program: Humana, Virginia Premier Health Plan and Anthem

Comprised of part of Prince William and Stafford Counties (SFY 2015 Data Below)

<b>Total District Population (2010):</b>	79,491
Medicaid/FAMIS Population <sup>2</sup> :	12,848
Population with Medicaid or FAMIS:	16%
Enrolled Fee-for-Service (FFS) <sup>3</sup> :	2,448
Enrolled Managed Care Organization (MCO):	10,145
Commonwealth Coordinate Care (CCC):	255
In PACE Program <sup>4</sup> :	0
Dually Eligible Medicare Enrollees <sup>5</sup> :	874
In Nursing Facility <sup>6</sup> :	69
In Home/Community-based Waiver <sup>7</sup> :	355
In Money Follows the Person Program (MFP):	2
Total Costs for All recipients <sup>8</sup> :	\$48,041,108



-		
Covered Population <sup>9</sup>	Number	Percent <sup>10</sup>
Adults	1,181	9%
Aged	335	3%
Blind and Disabled	873	7%
Children	8,510	66%
Other	1,442	11%
SMI GAP	7	0%
Pregnant women	507	4%

Service Categories	Total cost	Recipients <sup>11</sup>
Acute Care	\$4,183,685	1,681
Behavioral Health	\$3,772,244	402
Dental	\$295,240	5,009
Long Term Care <sup>12</sup>	\$5,666,684	332
MCO Payments <sup>13</sup>	\$23,603,488	10,406
Pharmacy	\$466,501	1,223
Primary Care <sup>14</sup>	\$10,053,266	3,477

_		
Age Group <sup>15</sup>	Number	Percent <sup>10</sup>
0-20 years	8,882	69%
21-64 years	3,405	27%
65+ years	561	4%
85+ years	76	1%

Medallion 3 Plans Operating in State <sup>16</sup>		
Anthem		
INTotal Health		

			ΤΛ	TOST (	cu IIU	shrars	
Po	tom	ac Ho	spital	Corp			
~	00			~			

Stafford Hospital LLC Mary Washington Hospital

**INOVA Fairfax Hospital** 

Novant Health Prince William Medical Center

#### **Most Utilized Nursing Facilities**

Envoy of Woodbridge, LLC

Golden Livingcenter-Fredericksburg

Woodbine Rehabilitation Health Center LLC

Falls Run Nursing and Rehabilitation Center

Manassas Health and Rehabilitation Center

<sup>&</sup>lt;sup>1</sup> This data is deemed reliable, however, due to the transient nature of the population and exacting geographic boundaries of the districts, there may be some variation in the data.

Figures based on all enrollees with a valid Virginia zip code; individuals enrolled under a temporary detention order are not included

<sup>&</sup>lt;sup>3</sup> Fee-for-Service includes individuals enrolled in adult care residences

<sup>&</sup>lt;sup>4</sup> Individuals are mutually exclusive between FFS, CCC, PACE or MCO categories

<sup>&</sup>lt;sup>5</sup> Based on any Medicare insurance, Part A, Part B or Parts A and B; individuals may be included in FFS, CCC or PACE counts

<sup>&</sup>lt;sup>6</sup> Includes skilled nursing facilities and intermediate care facilities; individuals included in FFS or CCC counts

<sup>&</sup>lt;sup>7</sup> Individuals in waivers may be included in FFS, CCC or MCO counts

<sup>&</sup>lt;sup>8</sup> Excludes transportation and other per member per month costs

<sup>&</sup>lt;sup>9</sup> Full coverage groups may include emergency (i.e., short term) Medicaid enrollees; Adults include adults in low-income families with children categories, former foster care and adult refugees; Children does not include children in blind, disabled, or pregnant women categories; Other includes individuals enrolled in limited benefit categories such as family planning services, the SMI GAP program and certain Medicare beneficiaries; SMI Gap is a sub-category of Other

<sup>10</sup> Numbers may not add up to 100% due to rounding

<sup>11</sup> Recipients are unduplicated within each category but may be duplicated between categories

<sup>&</sup>lt;sup>12</sup> Includes skilled nursing facilities, intermediate care facilities, home health and assessments

<sup>&</sup>lt;sup>13</sup> Includes acute care, primary care, pharmacy, transportation


<sup>&</sup>lt;sup>14</sup> Includes laboratory, x-ray, physician and other practitioners

<sup>&</sup>lt;sup>15</sup> Age 85+ is a subset of the 65+ category

<sup>&</sup>lt;sup>16</sup>Does not include health plans participating in the CCC program: Humana, Virginia Premier Health Plan and Anthem

Comprised of all of Bland, Buchanan, and Tazewell Counties; and part of Russell County (SFY 2015 Data Below)

<b>Total District Population (2010):</b>	80,583
<b>Medicaid/FAMIS Population<sup>2</sup>:</b>	19,391
Population with Medicaid or FAMIS:	24%
Enrolled Fee-for-Service (FFS) <sup>3</sup> :	6,462
Enrolled Managed Care Organization (MCO):	12,855
Commonwealth Coordinate Care (CCC):	17
In PACE Program <sup>4</sup> :	57
Dually Eligible Medicare Enrollees <sup>5</sup> :	4,288
In Nursing Facility <sup>6</sup> :	449
In Home/Community-based Waiver <sup>7</sup> :	336
In Money Follows the Person Program (MFP):	1
Total Costs for All recipients <sup>8</sup> :	\$83,400,539



Covered Population <sup>9</sup>	Number	Percent <sup>10</sup>
Adults	1,983	10%
Aged	877	5%
Blind and Disabled	4,073	21%
Children	8,538	44%
Other	3,525	18%
SMI GAP	65	0%
Pregnant women	395	2%

Service Categories	Total cost	Recipients <sup>11</sup>
Acute Care	\$7,456,378	4,277
Behavioral Health	\$6,262,710	1,106
Dental	\$403,878	4,711
Long Term Care <sup>12</sup>	\$12,282,991	622
MCO Payments <sup>13</sup>	\$48,384,641	12,642
Pharmacy	\$972,982	3,404
Primary Care <sup>14</sup>	\$7,636,959	6,937

Age Group <sup>15</sup>	Number	Percent <sup>10</sup>
0-20 years	9,089	47%
21-64 years	8,299	43%
65+ years	2,003	10%
85+ years	300	2%

Medallion 3 Plans Operating in State <sup>16</sup>
Virginia Premier Health Plan
INTotal Health
Anthem

#### **Most Utilized Hospitals**

Clinch Valley Medical Center

Bluefield Hospital Company LLC

Bristol Regional Medical Center

Southwestern Virginia Mental Health Institute

Carilion Medical Center

#### **Most Utilized Nursing Facilities**

Heritage Hall-Tazewell

Heritage Hall Grundy

Westwood Medical Park Operations LLC

Bland County Nursing and Rehabilitation

Maple Grove Rehabilitation and Healthcare

<sup>&</sup>lt;sup>1</sup> This data is deemed reliable, however, due to the transient nature of the population and exacting geographic boundaries of the districts, there may be some variation in the data.

<sup>&</sup>lt;sup>2</sup> Figures based on all enrollees with a valid Virginia zip code; individuals enrolled under a temporary detention order are not included

<sup>&</sup>lt;sup>3</sup> Fee-for-Service includes individuals enrolled in adult care residences

<sup>&</sup>lt;sup>4</sup> Individuals are mutually exclusive between FFS, CCC, PACE or MCO categories

<sup>&</sup>lt;sup>5</sup> Based on any Medicare insurance, Part A, Part B or Parts A and B; individuals may be included in FFS, CCC or PACE counts

<sup>&</sup>lt;sup>6</sup> Includes skilled nursing facilities and intermediate care facilities; individuals included in FFS or CCC counts

<sup>&</sup>lt;sup>7</sup> Individuals in waivers may be included in FFS, CCC or MCO counts

<sup>&</sup>lt;sup>8</sup> Excludes transportation and other per member per month costs

<sup>&</sup>lt;sup>9</sup> Full coverage groups may include emergency (i.e., short term) Medicaid enrollees; **Adults** include adults in low-income families with children categories, former foster care and adult refugees; **Children** does not include children in blind, disabled, or pregnant women categories; **Other** includes individuals enrolled in limited benefit categories such as family planning services, the SMI GAP program and certain Medicare beneficiaries; **SMI Gap** is a sub-category of **Other** 

<sup>10</sup> Numbers may not add up to 100% due to rounding

<sup>&</sup>lt;sup>11</sup> Recipients are unduplicated within each category but may be duplicated between categories

<sup>&</sup>lt;sup>12</sup> Includes skilled nursing facilities, intermediate care facilities, home health, consumer directed services and assessments

<sup>&</sup>lt;sup>13</sup> Includes capitation payments to plans


<sup>&</sup>lt;sup>14</sup> Includes laboratory, x-ray, physician and other practitioner claims

<sup>&</sup>lt;sup>15</sup> Age 85+ is a subset of the 65+ category

<sup>&</sup>lt;sup>16</sup>Does not include health plans participating in the CCC program: Humana, Virginia Premier Health Plan and Anthem

Comprised of all of Dickenson County; and part of Russell, Washington, and Wise Counties (SFY 2015 Data Below)

<b>Total District Population (2010):</b>	80,446
Medicaid/FAMIS Population <sup>2</sup> :	22,737
Population with Medicaid or FAMIS:	28%
Enrolled Fee-for-Service (FFS) <sup>3</sup> :	7,995
Enrolled Managed Care Organization (MCO):	14,681
Commonwealth Coordinate Care (CCC):	13
In PACE Program <sup>4</sup> :	48
Dually Eligible Medicare Enrollees <sup>5</sup> :	5,246
In Nursing Facility <sup>6</sup> :	353
In Home/Community-based Waiver <sup>7</sup> :	647
In Money Follows the Person Program (MFP):	5
Total Costs for All recipients <sup>8</sup> :	\$101,517,884



Covered Population9	Number	Percent <sup>10</sup>
Adults	2,246	10%
Aged	1,068	5%
Blind and Disabled	4,797	21%
Children	9,791	43%
Other	4,416	19%
SMI GAP	96	0%
Pregnant women	419	2%

Service Categories	Total cost	Recipients <sup>11</sup>
Acute Care	\$8,783,194	5,212
Behavioral Health	\$11,713,901	2,012
Dental	\$413,446	5,739
Long Term Care <sup>12</sup>	\$10,763,927	777
MCO Payments <sup>13</sup>	\$54,728,133	14,739
Pharmacy	\$1,200,005	4,316
Primary Care <sup>14</sup>	\$13,915,278	8,188

Age Group <sup>15</sup>	Number	Percent <sup>10</sup>
0-20 years	10,474	46%
21-64 years	9,783	43%
65+ years	2,480	11%
85+ years	345	2%

Medallion 3 Plans Operating in State <sup>16</sup>
Virginia Premier Health Plan
Anthem
INTotal Health
Coventry Cares of Virginia

Most Utilized Nursing Facilities

Most Utilized Hospitals
Johnston Memorial Hospital, Inc.
Bristol Regional Medical Center
Norton Community Hospital
Russell County Medical Center
Caris Healthcare, LP

Grace Healthcare of Abingdon
Heritage Hall, Clintwood
Maple Grove Rehabilitation and Healthcare
Abingdon Health and Rehabilitation Center

<sup>1</sup> This data is deemed reliable, however, due to the transient nature of the population and exacting geographic boundaries of the districts, there may be some

Valley Health Care Center

<sup>2</sup> Figures based on all enrollees with a valid Virginia zip code; individuals enrolled under a temporary detention order are not included <sup>3</sup> Fee-for-Service includes individuals enrolled in adult care residences

<sup>11</sup> Recipients are unduplicated within each category but may be duplicated between categories

variation in the data.

<sup>&</sup>lt;sup>4</sup> Individuals are mutually exclusive between FFS, CCC, PACE or MCO categories

<sup>&</sup>lt;sup>5</sup> Based on any Medicare insurance, Part A, Part B or Parts A and B; individuals may be included in FFS, CCC or PACE counts

<sup>&</sup>lt;sup>6</sup> Includes skilled nursing facilities and intermediate care facilities; individuals included in FFS or CCC counts

<sup>&</sup>lt;sup>7</sup> Individuals in waivers may be included in FFS, CCC or MCO counts

<sup>&</sup>lt;sup>8</sup> Excludes transportation and other per member per month costs

<sup>&</sup>lt;sup>9</sup> Full coverage groups may include emergency (i.e., short term) Medicaid enrollees; Adults include adults in low-income families with children categories, former foster care and adult refugees; Children does not include children in blind, disabled, or pregnant women categories; Other includes individuals enrolled in limited benefit categories such as family planning services, the SMI GAP program and certain Medicare beneficiaries; SMI Gap is a sub-category of Other
<sup>10</sup> Numbers may not add up to 100% due to rounding

<sup>&</sup>lt;sup>12</sup> Includes skilled nursing facilities, intermediate care facilities, home health, consumer directed services and assessments

<sup>&</sup>lt;sup>13</sup> Includes capitation payments to plans


<sup>&</sup>lt;sup>14</sup> Includes laboratory, x-ray, physician and other practitioner claims

<sup>&</sup>lt;sup>15</sup> Age 85+ is a subset of the 65+ category

<sup>&</sup>lt;sup>16</sup>Does not include health plans participating in the CCC program: Humana, Virginia Premier Health Plan and Anthem

Comprised of the Cities of Bristol and Galax; Grayson County; and part of Smyth and Washington Counties (SFY 2015 Data Below)

<b>Total District Population (2010):</b>	80,600
<b>Medicaid/FAMIS Population<sup>2</sup>:</b>	20,969
Population with Medicaid or FAMIS:	26%
Enrolled Fee-for-Service (FFS) <sup>3</sup> :	7,781
Enrolled Managed Care Organization (MCO):	13,177
Commonwealth Coordinate Care (CCC):	11
In PACE Program <sup>4</sup> :	0
Dually Eligible Medicare Enrollees <sup>5</sup> :	4,932
In Nursing Facility <sup>6</sup> :	617
In Home/Community-based Waiver <sup>7</sup> :	662
In Money Follows the Person Program (MFP):	1
Total Costs for All recipients <sup>8</sup> :	\$96,487,410



Covered Population <sup>9</sup>	Number	Percent <sup>10</sup>
Adults	2,030	10%
Aged	1,348	6%
Blind and Disabled	3,253	16%
Children	9,410	45%
Other	4,483	21%
SMI GAP	127	0%
Pregnant women	445	2%

Service Categories	Total cost	Recipients <sup>11</sup>
Acute Care	\$7,657,080	4,680
Behavioral Health	\$17,616,449	2,268
Dental	\$492,464	5,489
Long Term Care <sup>12</sup>	\$16,722,326	1,023
MCO Payments <sup>13</sup>	\$41,340,311	13,346
Pharmacy	\$1,102,508	3,706
Primary Care <sup>14</sup>	\$11,556,272	7,473

Age Group <sup>15</sup>	Number	Percent <sup>10</sup>
0-20 years	10,042	48%
21-64 years	8,168	39%
65+ years	2,759	13%
85+ years	556	3%

Medallion 3 Plans Operating in State <sup>16</sup>
Virginia Premier Health Plan
Anthem
INTotal Health
Coventry Cares of Virginia

## **Most Utilized Hospitals**

Johnston Memorial Hospital, Inc.

#### Twin County Regional Hospital

Bristol Regional Medical Center

#### Southwestern Virginia Mental Health Institute

Johnson City Medical Center Hospital

#### **Most Utilized Nursing Facilities**

Golden Living Center-Blue Ridge

Valley Health Care Center

Waddell Nursing Home

Grayson Facility Operations, LLC

NHC Healthcare

<sup>&</sup>lt;sup>1</sup> This data is deemed reliable, however, due to the transient nature of the population and exacting geographic boundaries of the districts, there may be some variation in the data.

<sup>&</sup>lt;sup>2</sup> Figures based on all enrollees with a valid Virginia zip code; individuals enrolled under a temporary detention order are not included

<sup>&</sup>lt;sup>3</sup> Fee-for-Service includes individuals enrolled in adult care residences

<sup>&</sup>lt;sup>4</sup> Individuals are mutually exclusive between FFS, CCC, PACE or MCO categories

<sup>&</sup>lt;sup>5</sup> Based on any Medicare insurance, Part A, Part B or Parts A and B; individuals may be included in FFS, CCC or PACE counts

<sup>&</sup>lt;sup>6</sup> Includes skilled nursing facilities and intermediate care facilities; individuals included in FFS or CCC counts

<sup>&</sup>lt;sup>7</sup> Individuals in waivers may be included in FFS, CCC or MCO counts

<sup>&</sup>lt;sup>8</sup> Excludes transportation and other per member per month costs

<sup>&</sup>lt;sup>9</sup> Full coverage groups may include emergency (i.e., short term) Medicaid enrollees; **Adults** include adults in low-income families with children categories, former foster care and adult refugees; **Children** does not include children in blind, disabled, or pregnant women categories; **Other** includes individuals enrolled in limited benefit categories such as family planning services, the SMI GAP program and certain Medicare beneficiaries; **SMI Gap** is a sub-category of **Other**<sup>10</sup> Numbers may not add up to 100% due to rounding

<sup>11</sup> Recipients are unduplicated within each category but may be duplicated between categories

<sup>&</sup>lt;sup>12</sup> Includes skilled nursing facilities, intermediate care facilities, home health, consumer directed services and assessments

<sup>&</sup>lt;sup>13</sup> Includes capitation payments to plans

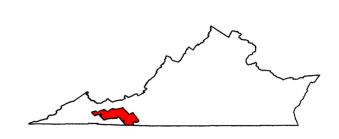
<sup>&</sup>lt;sup>14</sup> Includes laboratory, x-ray, physician and other practitioner claims

<sup>&</sup>lt;sup>15</sup> Age 85+ is a subset of the 65+ category

<sup>&</sup>lt;sup>16</sup>Does not include health plans participating in the CCC program: Humana, Virginia Premier Health Plan and Anthem

#### Medicaid At-A-Glance<sup>1</sup> January 2016 – House District 6 Comprised of all of Carroll and Wythe Counties; and part of Smyth County (SFY 2015 Data Below)

<b>Total District Population (2010):</b>	79,608
<b>Medicaid/FAMIS Population<sup>2</sup>:</b>	19,884
Population with Medicaid or FAMIS:	25%
Enrolled Fee-for-Service (FFS) <sup>3</sup> :	7,688
Enrolled Managed Care Organization (MCO):	12,161
Commonwealth Coordinate Care (CCC):	35
In PACE Program <sup>4</sup> :	0
Dually Eligible Medicare Enrollees <sup>5</sup> :	4,960
In Nursing Facility <sup>6</sup> :	655
In Home/Community-based Waiver <sup>7</sup> :	703
In Money Follows the Person Program (MFP):	5
Total Costs for All recipients <sup>8</sup> :	\$115,616,569



**Total cost** 

\$6,888,019

\$14,694,222

4,625

2,003

Covered Population <sup>9</sup>	Number	Percent <sup>10</sup>
Adults	1,776	9%
Aged	1,243	6%
Blind and Disabled	3,151	16%
Children	8,952	45%
Other	4,360	22%
SMI GAP	142	0%
Pregnant women	402	2%

ind and Disabled	3,151	16%	Dental	\$443,892	4,971
ildren	8,952	45%	Long Term Care <sup>12</sup>	\$40,052,011	981
her	4,360	22%	MCO Payments <sup>13</sup>	\$37,449,765	11,916
MI GAP	142	0%	Pharmacy	\$1,291,964	3,811
egnant women	402	2%	Primary Care <sup>14</sup>	\$14,796,696	7,559
ge Group <sup>15</sup>	Number	Percent <sup>10</sup>	Medallion 3 Plans	s Operating in Sta	ite <sup>16</sup>
20 years	9,585	48%	Virginia Premier Health Plan	l	

Anthem

**Service Categories** 

**Behavioral Health** 

**Acute Care** 

Age Group <sup>15</sup>	Number	Percent <sup>10</sup>
0-20 years	9,585	48%
21-64 years	7,672	39%
65+ years	2,627	13%
85+ years	519	3%

**Most Utilized Hospitals** 

Most	Ttilia	od N	ircino	Faci	lities

Twin County Regional Hospital Carrington Place At Wytheville

Francis Marion Manor Health and Rehabilitation Wythe County Community Hospital

Carilion New River Valley Med Trinity Mission of Hillsville

Carilion Medical Center Heritage Hall-Laurel Meadows

Southwestern Virginia Mental Health Institute Edgemont Center, Inc.

<sup>&</sup>lt;sup>1</sup> This data is deemed reliable, however, due to the transient nature of the population and exacting geographic boundaries of the districts, there may be some variation in the data.

Figures based on all enrollees with a valid Virginia zip code; individuals enrolled under a temporary detention order are not included

<sup>&</sup>lt;sup>3</sup> Fee-for-Service includes individuals enrolled in adult care residences

<sup>&</sup>lt;sup>4</sup> Individuals are mutually exclusive between FFS, CCC, PACE or MCO categories

<sup>&</sup>lt;sup>5</sup> Based on any Medicare insurance, Part A, Part B or Parts A and B; individuals may be included in FFS, CCC or PACE counts

<sup>&</sup>lt;sup>6</sup> Includes skilled nursing facilities and intermediate care facilities; individuals included in FFS or CCC counts

<sup>&</sup>lt;sup>7</sup> Individuals in waivers may be included in FFS, CCC or MCO counts

<sup>&</sup>lt;sup>8</sup> Excludes transportation and other per member per month costs

<sup>&</sup>lt;sup>9</sup> Full coverage groups may include emergency (i.e., short term) Medicaid enrollees; **Adults** include adults in low-income families with children categories, former foster care and adult refugees; Children does not include children in blind, disabled, or pregnant women categories; Other includes individuals enrolled in limited benefit categories such as family planning services, the SMI GAP program and certain Medicare beneficiaries; SMI Gap is a sub-category of Other

<sup>10</sup> Numbers may not add up to 100% due to rounding

<sup>11</sup> Recipients are unduplicated within each category but may be duplicated between categories

<sup>&</sup>lt;sup>12</sup> Includes skilled nursing facilities, intermediate care facilities, home health, consumer directed services and assessments

<sup>&</sup>lt;sup>13</sup> Includes capitation payments to plans

<sup>&</sup>lt;sup>14</sup> Includes laboratory, x-ray, physician and other practitioner claims


<sup>&</sup>lt;sup>15</sup> Age 85+ is a subset of the 65+ category

<sup>&</sup>lt;sup>16</sup>Does not include health plans participating in the CCC program: Humana, Virginia Premier Health Plan and Anthem

#### Medicaid At-A-Glance<sup>1</sup> January 2016 – House District 7 Comprised of all of Floyd County; and part of Montgomery and Pulaski Counties (SFY 2015 Data Below)

\$73,032,853

<b>Total District Population (2010):</b>	80,146
<b>Medicaid/FAMIS Population<sup>2</sup>:</b>	13,997
Population with Medicaid or FAMIS:	17%
Enrolled Fee-for-Service (FFS) <sup>3</sup> :	4,489
Enrolled Managed Care Organization (MCO):	8,832
Commonwealth Coordinate Care (CCC):	675
In PACE Program <sup>4</sup> :	1
Dually Eligible Medicare Enrollees <sup>5</sup> :	3,008
In Nursing Facility <sup>6</sup> :	503
In Home/Community-based Waiver <sup>7</sup> :	411
In Money Follows the Person Program (MFP):	5



Covered Population <sup>9</sup>	Number	Percent <sup>10</sup>
Adults	1,305	9%
Aged	793	6%
Blind and Disabled	2,048	15%
Children	6,502	46%
Other	3,039	22%
SMI GAP	72	0%
Pregnant women	310	2%

Tregnant women	310	270
Age Group <sup>15</sup>	Number	Percent <sup>10</sup>
0-20 years	6,965	50%
21-64 years	5,385	38%
65+ years	1,647	12%
85+ years	365	3%

Service Categories	Total cost	Recipients <sup>11</sup>
Acute Care	\$4,697,956	2,632
Behavioral Health	\$11,423,282	2,029
Dental	\$286,891	3,835
Long Term Care <sup>12</sup>	\$13,857,978	727
MCO Payments <sup>13</sup>	\$30,629,529	9,455
Pharmacy	\$838,803	2,278
Primary Care <sup>14</sup>	\$11,298,415	4,806

Medallion 3 Plans Operating in State <sup>16</sup>				
Virginia Premier Health Plan				

#### **Most Utilized Hospitals**

Carilion New River Valley Medical

Carilion Medical Center

Lewis-Gale Hospital, Inc.

Montgomery Regional Hospital

Total Costs for All recipients<sup>8</sup>:

Southwestern Virginia Mental Health Institute

#### **Most Utilized Nursing Facilities**

Heritage Hall Blacksburg

Highland Ridge Rehabilitation Center

Pulaski Health Care Center

Skyline Facility Operations LLC

Kroontje Health Care Center

<sup>&</sup>lt;sup>1</sup> This data is deemed reliable, however, due to the transient nature of the population and exacting geographic boundaries of the districts, there may be some variation in the data.

<sup>&</sup>lt;sup>2</sup> Figures based on all enrollees with a valid Virginia zip code; individuals enrolled under a temporary detention order are not included

<sup>&</sup>lt;sup>3</sup> Fee-for-Service includes individuals enrolled in adult care residences

<sup>&</sup>lt;sup>4</sup> Individuals are mutually exclusive between FFS, CCC, PACE or MCO categories

<sup>&</sup>lt;sup>5</sup> Based on any Medicare insurance, Part A, Part B or Parts A and B; individuals may be included in FFS, CCC or PACE counts

<sup>&</sup>lt;sup>6</sup> Includes skilled nursing facilities and intermediate care facilities; individuals included in FFS or CCC counts

<sup>&</sup>lt;sup>7</sup> Individuals in waivers may be included in FFS, CCC or MCO counts

<sup>&</sup>lt;sup>8</sup> Excludes transportation and other per member per month costs

<sup>&</sup>lt;sup>9</sup> Full coverage groups may include emergency (i.e., short term) Medicaid enrollees; **Adults** include adults in low-income families with children categories, former foster care and adult refugees; **Children** does not include children in blind, disabled, or pregnant women categories; **Other** includes individuals enrolled in limited benefit categories such as family planning services, the SMI GAP program and certain Medicare beneficiaries; **SMI Gap** is a sub-category of **Other** 

<sup>10</sup> Numbers may not add up to 100% due to rounding

<sup>11</sup> Recipients are unduplicated within each category but may be duplicated between categories

<sup>&</sup>lt;sup>12</sup> Includes skilled nursing facilities, intermediate care facilities, home health, consumer directed services and assessments

<sup>13</sup> Includes capitation payments to plans

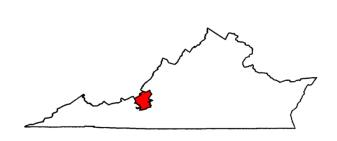
<sup>&</sup>lt;sup>14</sup> Includes laboratory, x-ray, physician and other practitioner claims

<sup>&</sup>lt;sup>15</sup> Age 85+ is a subset of the 65+ category

<sup>&</sup>lt;sup>16</sup>Does not include health plans participating in the CCC program: Humana, Virginia Premier Health Plan and Anthem

Comprised of all of Craig County; all of the City of Salem; and part of Montgomery and Roanoke Counties (SFY 2015 Data Below)

<b>Total District Population (2010):</b>	80,508
<b>Medicaid/FAMIS Population<sup>2</sup>:</b>	11,739
<b>Population with Medicaid or FAMIS:</b>	15%
Enrolled Fee-for-Service (FFS) <sup>3</sup> :	3,415
Enrolled Managed Care Organization (MCO):	7,695
Commonwealth Coordinate Care (CCC):	615
In PACE Program <sup>4</sup> :	14
Dually Eligible Medicare Enrollees <sup>5</sup> :	2,201
In Nursing Facility <sup>6</sup> :	519
In Home/Community-based Waiver <sup>7</sup> :	318
In Money Follows the Person Program (MFP):	5
Total Costs for All recipients <sup>8</sup> :	\$68,611,651



Covered Population <sup>9</sup>	Number	Percent <sup>10</sup>
Adults	1,076	9%
Aged	757	6%
Blind and Disabled	1,624	14%
Children	5,881	50%
Other	2,106	18%
SMI GAP	28	0%
Pregnant women	295	3%

Pregnant women	295	3%
Age Group <sup>15</sup>	Number	Percent <sup>10</sup>
0-20 years	6,330	54%
21-64 years	4,206	36%
65+ years	1,203	10%
85+ years	324	3%

Service Categories	Total cost	Recipients <sup>11</sup>
Acute Care	\$10,748,387	2,140
Behavioral Health	\$7,360,926	1,075
Dental	\$144,118	2,936
Long Term Care <sup>12</sup>	\$11,898,126	655
MCO Payments <sup>13</sup>	\$26,045,817	8,051
Pharmacy	\$720,573	1,907
Primary Care <sup>14</sup>	\$11,693,703	3,890

Medallion 3 Plans	Operating in State <sup>16</sup>
V' ' ' D ' II 1/1 D1	

T 7.				TT	1.1	T)1
Virg	nn	ıa Pi	emier	· He	alth	Plan

			_		
Most	-	гн		~~~~	40.0

Carilion Medical Center

Lewis-Gale Hospital, Inc.

Catawba Hospital (Cd)

Carilion New River Valley Med

Montgomery Regional Hospital

#### **Most Utilized Nursing Facilities**

Richfield Nursing Center

Salem Health and Rehabilitation Center

Snyder Nursing Home

Friendship Health and Rehabilitation Center, Inc.

Raleigh Court Health Care Center

<sup>&</sup>lt;sup>1</sup> This data is deemed reliable, however, due to the transient nature of the population and exacting geographic boundaries of the districts, there may be some variation in the data.

<sup>&</sup>lt;sup>2</sup> Figures based on all enrollees with a valid Virginia zip code; individuals enrolled under a temporary detention order are not included

<sup>&</sup>lt;sup>3</sup> Fee-for-Service includes individuals enrolled in adult care residences

<sup>&</sup>lt;sup>4</sup> Individuals are mutually exclusive between FFS, CCC, PACE or MCO categories

<sup>&</sup>lt;sup>5</sup> Based on any Medicare insurance, Part A, Part B or Parts A and B; individuals may be included in FFS, CCC or PACE counts

<sup>&</sup>lt;sup>6</sup> Includes skilled nursing facilities and intermediate care facilities; individuals included in FFS or CCC counts

<sup>&</sup>lt;sup>7</sup> Individuals in waivers may be included in FFS, CCC or MCO counts

<sup>&</sup>lt;sup>8</sup> Excludes transportation and other per member per month costs

<sup>&</sup>lt;sup>9</sup> Full coverage groups may include emergency (i.e., short term) Medicaid enrollees; **Adults** include adults in low-income families with children categories, former foster care and adult refugees; **Children** does not include children in blind, disabled, or pregnant women categories; **Other** includes individuals enrolled in limited benefit categories such as family planning services, the SMI GAP program and certain Medicare beneficiaries; **SMI Gap** is a sub-category of **Other** 

<sup>10</sup> Numbers may not add up to 100% due to rounding

Recipients are unduplicated within each category but may be duplicated between categories

<sup>&</sup>lt;sup>12</sup> Includes skilled nursing facilities, intermediate care facilities, home health, consumer directed services and assessments

<sup>&</sup>lt;sup>13</sup> Includes capitation payments to plans

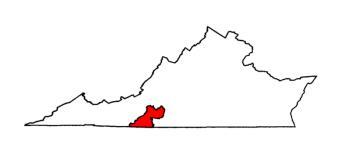
<sup>&</sup>lt;sup>14</sup> Includes laboratory, x-ray, physician and other practitioner claims

<sup>&</sup>lt;sup>15</sup> Age 85+ is a subset of the 65+ category

<sup>&</sup>lt;sup>16</sup>Does not include health plans participating in the CCC program: Humana, Virginia Premier Health Plan and Anthem

#### Medicaid At-A-Glance<sup>1</sup> January 2016 – House District 9 Comprised of all of Patrick County; part of Franklin and Henry Counties (SFY 2015 Data Below)

<b>Total District Population (2010):</b>	80,574
<b>Medicaid/FAMIS Population<sup>2</sup>:</b>	18,680
Population with Medicaid or FAMIS:	23%
Enrolled Fee-for-Service (FFS) <sup>3</sup> :	6,151
Enrolled Managed Care Organization (MCO):	11,834
Commonwealth Coordinate Care (CCC):	695
In PACE Program <sup>4</sup> :	0
Dually Eligible Medicare Enrollees <sup>5</sup> :	3,958
In Nursing Facility <sup>6</sup> :	505
In Home/Community-based Waiver <sup>7</sup> :	708
In Money Follows the Person Program (MFP):	8
Total Costs for All recipients <sup>8</sup> :	\$82,054,212



**Total cost** 

\$6,870,177

Covered Population <sup>9</sup>	Number	Percent <sup>10</sup>
Adults	1,669	9%
Aged	1,030	6%
Blind and Disabled	2,544	14%
Children	8,738	47%
Other	4,303	23%
SMI GAP	63	0%
Pregnant women	396	2%

%	Behavioral Health	\$10,820,986	1,391	
%	Dental	\$392,877	4,745	
%	Long Term Care <sup>12</sup>	\$14,845,822	932	
%	MCO Payments <sup>13</sup>	\$39,063,757	12,184	
%	Pharmacy	\$1,150,862	2,663	
%	Primary Care <sup>14</sup>	\$8,909,731	6,086	
10	Medallion 3 Plans Operating in State <sup>16</sup>			

8		
Age Group <sup>15</sup>	Number	Percent <sup>10</sup>
0-20 years	9,426	50%
21-64 years	7,142	38%
65+ years	2,112	11%
85+ years	431	2%

**Most Utilized Nursing Facilities** 

#### Most Utilized Hospitals

Carilion Medical Center

Memorial Hospital Martinsville-Henry County

Lewis-Gale Hospital, Inc.

Southern Virginia Mental Health Institute

Memorial Hospital of Martinsville

Blue Ridge Nursing Center, Inc.

Virginia Premier Health Plan

Trinity Mission Health and Rehabilitation

Franklin Health and Rehabilitation Center

Golden Livingcenter-Martinsville

Blue Ridge Rehabilitation Center

<sup>&</sup>lt;sup>1</sup> This data is deemed reliable, however, due to the transient nature of the population and exacting geographic boundaries of the districts, there may be some variation in the data.

<sup>&</sup>lt;sup>2</sup> Figures based on all enrollees with a valid Virginia zip code; individuals enrolled under a temporary detention order are not included

<sup>&</sup>lt;sup>3</sup> Fee-for-Service includes individuals enrolled in adult care residences

<sup>&</sup>lt;sup>4</sup> Individuals are mutually exclusive between FFS, CCC, PACE or MCO categories

<sup>&</sup>lt;sup>5</sup> Based on any Medicare insurance, Part A, Part B or Parts A and B; individuals may be included in FFS, CCC or PACE counts

<sup>&</sup>lt;sup>6</sup> Includes skilled nursing facilities and intermediate care facilities; individuals included in FFS or CCC counts

<sup>&</sup>lt;sup>7</sup> Individuals in waivers may be included in FFS, CCC or MCO counts

<sup>&</sup>lt;sup>8</sup> Excludes transportation and other per member per month costs

<sup>&</sup>lt;sup>9</sup> Full coverage groups may include emergency (i.e., short term) Medicaid enrollees; **Adults** include adults in low-income families with children categories, former foster care and adult refugees; **Children** does not include children in blind, disabled, or pregnant women categories; **Other** includes individuals enrolled in limited benefit categories such as family planning services, the SMI GAP program and certain Medicare beneficiaries; **SMI Gap** is a sub-category of **Other** 

Numbers may not add up to 100% due to rounding

<sup>11</sup> Recipients are unduplicated within each category but may be duplicated between categories

<sup>&</sup>lt;sup>12</sup> Includes skilled nursing facilities, intermediate care facilities, home health, consumer directed services and assessments

<sup>&</sup>lt;sup>13</sup> Includes capitation payments to plans

<sup>&</sup>lt;sup>14</sup> Includes laboratory, x-ray, physician and other practitioner claims


<sup>&</sup>lt;sup>15</sup> Age 85+ is a subset of the 65+ category

<sup>&</sup>lt;sup>16</sup>Does not include health plans participating in the CCC program: Humana, Virginia Premier Health Plan and Anthem

## Medicaid At-A-Glance<sup>1</sup> January 2016 – House District 10 Comprised of parts of Clark, Frederick, and Loudon Counties

(SFY 2015 Data Below)

<b>Total District Population (2010):</b>	80,617
<b>Medicaid/FAMIS Population<sup>2</sup>:</b>	8,104
Population with Medicaid or FAMIS:	10%
Enrolled Fee-for-Service (FFS) <sup>3</sup> :	2,209
Enrolled Managed Care Organization (MCO):	5,886
Commonwealth Coordinate Care (CCC):	9
In PACE Program <sup>4</sup> :	0
Dually Eligible Medicare Enrollees <sup>5</sup> :	906
In Nursing Facility <sup>6</sup> :	188
In Home/Community-based Waiver <sup>7</sup> :	258
In Money Follows the Person Program (MFP):	0
Total Costs for All recipients <sup>8</sup> :	\$36,245,688



Covered Population <sup>9</sup>	Number	Percent <sup>10</sup>
Adults	521	6%
Aged	501	6%
Blind and Disabled	599	7%
Children	5,177	64%
Other	1,005	12%
SMI GAP	6	0%
Pregnant women	301	4%

Service Categories	Total cost	Recipients
Acute Care	\$4,216,524	1,368
Behavioral Health	\$1,840,814	227
Dental	\$256,667	2,920
Long Term Care <sup>12</sup>	\$10,756,952	361
MCO Payments <sup>13</sup>	\$12,798,285	5,980
Pharmacy	\$388,067	858
Primary Care <sup>14</sup>	\$5,988,379	2,564

G		
Age Group <sup>15</sup>	Number	Percent <sup>10</sup>
0-20 years	5,417	67%
21-64 years	1,949	24%
65+ years	738	9%
85+ years	180	2%

Medallion 3 Plans Operating in State <sup>10</sup>		
Anthem		
INTotal Health		
Virginia Premier Health Plan		

#### **Most Utilized Hospitals**

Loudoun Memorial Hospital

Winchester Medical Center

Columbia Reston Hospital Center

**INOVA Fairfax Hospital** 

**Dominion Hospital** 

	TITLETA T		474.4
N/LOCIT	111700	TIMOTH	T HOOTISTIAG
	UJJIIIVASU		g Facilities

Heritage Hall Nursing and Rehabilitation Center

Loudoun Nursing and Rehabilitation Center

Evergreen Health and Rehabilitation

Cri Brambleton ICF

Envoy of Winchester, LLC

<sup>&</sup>lt;sup>1</sup> This data is deemed reliable, however, due to the transient nature of the population and exacting geographic boundaries of the districts, there may be some variation in the data.

<sup>&</sup>lt;sup>2</sup> Figures based on all enrollees with a valid Virginia zip code; individuals enrolled under a temporary detention order are not included

<sup>&</sup>lt;sup>3</sup> Fee-for-Service includes individuals enrolled in adult care residences

<sup>&</sup>lt;sup>4</sup> Individuals are mutually exclusive between FFS, CCC, PACE or MCO categories

<sup>&</sup>lt;sup>5</sup> Based on any Medicare insurance, Part A, Part B or Parts A and B; individuals may be included in FFS, CCC or PACE counts

<sup>&</sup>lt;sup>6</sup> Includes skilled nursing facilities and intermediate care facilities; individuals included in FFS or CCC counts

<sup>&</sup>lt;sup>7</sup> Individuals in waivers may be included in FFS, CCC or MCO counts

<sup>&</sup>lt;sup>8</sup> Excludes transportation and other per member per month costs

<sup>&</sup>lt;sup>9</sup> Full coverage groups may include emergency (i.e., short term) Medicaid enrollees; **Adults** include adults in low-income families with children categories, former foster care and adult refugees; **Children** does not include children in blind, disabled, or pregnant women categories; **Other** includes individuals enrolled in limited benefit categories such as family planning services, the SMI GAP program and certain Medicare beneficiaries; **SMI Gap** is a sub-category of **Other** 

<sup>10</sup> Numbers may not add up to 100% due to rounding

<sup>&</sup>lt;sup>11</sup> Recipients are unduplicated within each category but may be duplicated between categories

<sup>&</sup>lt;sup>12</sup> Includes skilled nursing facilities, intermediate care facilities, home health, consumer directed services and assessments

<sup>&</sup>lt;sup>13</sup> Includes capitation payments to plans

<sup>&</sup>lt;sup>14</sup> Includes laboratory, x-ray, physician and other practitioner claims

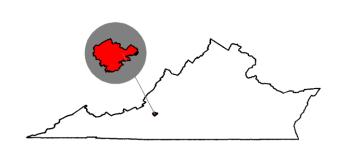
<sup>&</sup>lt;sup>15</sup> Age 85+ is a subset of the 65+ category

<sup>&</sup>lt;sup>16</sup>Does not include health plans participating in the CCC program: Humana, Virginia Premier Health Plan and Anthem

Comprised of part of the City of Roanoke

(SFY 2015 Data Below)

<b>Total District Population (2010):</b>	80,132
Medicaid/FAMIS Population <sup>2</sup> :	26,224
Population with Medicaid or FAMIS:	33%
Enrolled Fee-for-Service (FFS) <sup>3</sup> :	6,009
Enrolled Managed Care Organization (MCO):	18,743
Commonwealth Coordinate Care (CCC):	1,445
In PACE Program <sup>4</sup> :	27
Dually Eligible Medicare Enrollees <sup>5</sup> :	4,288
In Nursing Facility <sup>6</sup> :	501
In Home/Community-based Waiver <sup>7</sup> :	414
In Money Follows the Person Program (MFP):	18
Total Costs for All recipients <sup>8</sup> :	\$132,456,093



Covered Population <sup>9</sup>	Number	Percent <sup>10</sup>
Adults	2,903	11%
Aged	969	4%
Blind and Disabled	4,387	17%
Children	12,981	50%
Other	4,308	16%
SMI GAP	84	0%
Pregnant women	676	3%

Age Group <sup>15</sup>	Number	Percent <sup>10</sup>
0-20 years	14,095	54%
21-64 years	10,216	39%
65+ years	1,913	7%
85+ years	319	1%

<b>Service Categories</b>	Total cost	Recipients <sup>11</sup>
Acute Care	\$11,206,644	5,142
Behavioral Health	\$24,638,609	2,608
Dental	\$140,423	6,636
Long Term Care <sup>12</sup>	\$14,376,303	816
MCO Payments <sup>13</sup>	\$69,036,595	21,034
Pharmacy	\$884,121	3,327
Primary Care <sup>14</sup>	\$12,173,399	8,587

Medallion 3 Plans Operating in State <sup>16</sup>		
Virginia Premier Health Plan		

#### **Most Utilized Hospitals**

Carilion Medical Center

Lewis-Gale Hospital, Inc.

Catawba Hospital (Cd)

Carilion Roanoke Memorial Hosp

Carilion New River Valley Med

#### **Most Utilized Nursing Facilities**

Avante At Roanoke

Springtree Health Care and Rehabilitation Center

Virginia Veterans Care Center

Raleigh Court Health Care Center

Friendship Health and Rehabilitation Center, Inc.

<sup>&</sup>lt;sup>1</sup> This data is deemed reliable, however, due to the transient nature of the population and exacting geographic boundaries of the districts, there may be some variation in the data.

<sup>&</sup>lt;sup>2</sup> Figures based on all enrollees with a valid Virginia zip code; individuals enrolled under a temporary detention order are not included

<sup>&</sup>lt;sup>3</sup> Fee-for-Service includes individuals enrolled in adult care residences

<sup>&</sup>lt;sup>4</sup> Individuals are mutually exclusive between FFS, CCC, PACE or MCO categories

<sup>&</sup>lt;sup>5</sup> Based on any Medicare insurance, Part A, Part B or Parts A and B; individuals may be included in FFS, CCC or PACE counts

<sup>&</sup>lt;sup>6</sup> Includes skilled nursing facilities and intermediate care facilities; individuals included in FFS or CCC counts

<sup>&</sup>lt;sup>7</sup> Individuals in waivers may be included in FFS, CCC or MCO counts

<sup>&</sup>lt;sup>8</sup> Excludes transportation and other per member per month costs

<sup>&</sup>lt;sup>9</sup> Full coverage groups may include emergency (i.e., short term) Medicaid enrollees; **Adults** include adults in low-income families with children categories, former foster care and adult refugees; **Children** does not include children in blind, disabled, or pregnant women categories; **Other** includes individuals enrolled in limited benefit categories such as family planning services, the SMI GAP program and certain Medicare beneficiaries; **SMI Gap** is a sub-category of **Other** 

Numbers may not add up to 100% due to rounding
 Recipients are unduplicated within each category but may be duplicated between categories

<sup>&</sup>lt;sup>12</sup> Includes skilled nursing facilities, intermediate care facilities, home health, consumer directed services and assessments

<sup>&</sup>lt;sup>13</sup> Includes capitation payments to plans


<sup>&</sup>lt;sup>14</sup> Includes laboratory, x-ray, physician and other practitioner claims

<sup>&</sup>lt;sup>15</sup> Age 85+ is a subset of the 65+ category

<sup>&</sup>lt;sup>16</sup>Does not include health plans participating in the CCC program: Humana, Virginia Premier Health Plan and Anthem

Comprised of all of Giles County; all of the City of Radford; and part of Montgomery and Pulaski Counties (SFY 2015 Data Below)

<b>Total District Population (2010):</b>	80,492
Medicaid/FAMIS Population <sup>2</sup> :	9,622
Population with Medicaid or FAMIS:	12%
Enrolled Fee-for-Service (FFS) <sup>3</sup> :	2,803
Enrolled Managed Care Organization (MCO):	6,325
Commonwealth Coordinate Care (CCC):	493
In PACE Program <sup>4</sup> :	1
Dually Eligible Medicare Enrollees <sup>5</sup> :	1,805
In Nursing Facility <sup>6</sup> :	199
In Home/Community-based Waiver <sup>7</sup> :	272
In Money Follows the Person Program (MFP):	3
Total Costs for All recipients <sup>8</sup> :	\$46,112,435



Covered Population <sup>9</sup>	Number	Percent <sup>10</sup>
Adults	984	10%
Aged	397	4%
Blind and Disabled	1,479	15%
Children	4,605	48%
Other	1,901	20%
SMI GAP	39	0%
Pregnant women	256	3%

Age Group <sup>15</sup>	Number	Percent <sup>10</sup>
0-20 years	4,957	52%
21-64 years	3,822	40%
65+ years	843	9%
85+ years	182	2%

<b>Service Categories</b>	Total cost	Recipients <sup>11</sup>
Acute Care	\$3,729,856	1,739
Behavioral Health	\$7,605,005	1,471
Dental	\$188,508	2,349
Long Term Care <sup>12</sup>	\$5,329,524	342
MCO Payments <sup>13</sup>	\$21,855,181	6,735
Pharmacy	\$445,732	1,380
Primary Care <sup>14</sup>	\$6,958,630	3,188

Medallion 3 Plans Operating in State <sup>16</sup>			
Virginia Premier Health Plan			

#### **Most Utilized Hospitals**

Carilion New River Valley Med

Carilion Medical Center

Lewis-Gale Hospital, Inc.

Montgomery Regional Hospital

Southwestern Virginia Mental Health Institute

#### **Most Utilized Nursing Facilities**

Heritage Hall- Rich Creek

Radford Nursing and Rehabilitation Center

Heritage Hall Blacksburg

Highland Ridge Rehabilitation Center

Kroontje Health Care Center

<sup>&</sup>lt;sup>1</sup> This data is deemed reliable, however, due to the transient nature of the population and exacting geographic boundaries of the districts, there may be some variation in the data.

<sup>&</sup>lt;sup>2</sup> Figures based on all enrollees with a valid Virginia zip code; individuals enrolled under a temporary detention order are not included

<sup>&</sup>lt;sup>3</sup> Fee-for-Service includes individuals enrolled in adult care residences

<sup>&</sup>lt;sup>4</sup> Individuals are mutually exclusive between FFS, CCC, PACE or MCO categories

<sup>&</sup>lt;sup>5</sup> Based on any Medicare insurance, Part A, Part B or Parts A and B; individuals may be included in FFS, CCC or PACE counts

<sup>&</sup>lt;sup>6</sup> Includes skilled nursing facilities and intermediate care facilities; individuals included in FFS or CCC counts

<sup>&</sup>lt;sup>7</sup> Individuals in waivers may be included in FFS, CCC or MCO counts

<sup>&</sup>lt;sup>8</sup> Excludes transportation and other per member per month costs

<sup>&</sup>lt;sup>9</sup> Full coverage groups may include emergency (i.e., short term) Medicaid enrollees; **Adults** include adults in low-income families with children categories, former foster care and adult refugees; **Children** does not include children in blind, disabled, or pregnant women categories; **Other** includes individuals enrolled in limited benefit categories such as family planning services, the SMI GAP program and certain Medicare beneficiaries; **SMI Gap** is a sub-category of **Other** 

<sup>10</sup> Numbers may not add up to 100% due to rounding

<sup>11</sup> Recipients are unduplicated within each category but may be duplicated between categories

<sup>&</sup>lt;sup>12</sup> Includes skilled nursing facilities, intermediate care facilities, home health, consumer directed services and assessments

<sup>&</sup>lt;sup>13</sup> Includes capitation payments to plans

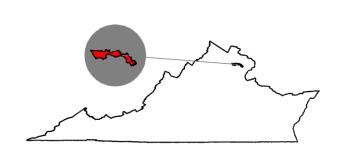
<sup>&</sup>lt;sup>14</sup> Includes laboratory, x-ray, physician and other practitioner claims

<sup>&</sup>lt;sup>15</sup> Age 85+ is a subset of the 65+ category

<sup>&</sup>lt;sup>16</sup>Does not include health plans participating in the CCC program: Humana, Virginia Premier Health Plan and Anthem

Comprised of all of the City of Manassas Park; and part of Prince William County (SFY 2015 Data Below)

<b>Total District Population (2010):</b>	80,579
Medicaid/FAMIS Population <sup>2</sup> :	14,078
Population with Medicaid or FAMIS:	17%
Enrolled Fee-for-Service (FFS) <sup>3</sup> :	2,659
Enrolled Managed Care Organization (MCO):	11,192
Commonwealth Coordinate Care (CCC):	227
In PACE Program <sup>4</sup> :	0
Dually Eligible Medicare Enrollees <sup>5</sup> :	914
In Nursing Facility <sup>6</sup> :	123
In Home/Community-based Waiver <sup>7</sup> :	292
In Money Follows the Person Program (MFP):	2
Total Costs for All recipients <sup>8</sup> :	\$46,600,789



Covered Population <sup>9</sup>	Number	Percent <sup>10</sup>
Adults	929	7%
Aged	446	3%
Blind and Disabled	813	6%
Children	9,891	70%
Other	1,416	10%
SMI GAP	14	0%
Pregnant women	583	4%

Age Group <sup>15</sup>	Number	Percent <sup>10</sup>
0-20 years	10,279	73%
21-64 years	3,086	22%
65+ years	713	5%
85+ years	122	1%

Service Categories	Total cost	Recipients <sup>11</sup>
Acute Care	\$5,154,531	1,933
Behavioral Health	\$4,370,002	415
Dental	\$619,033	5,080
Long Term Care <sup>12</sup>	\$7,880,763	328
MCO Payments <sup>13</sup>	\$22,671,073	11,678
Pharmacy	\$455,020	1,220
Primary Care <sup>14</sup>	\$5,450,367	3,799

<b>Medallion 3 Plans Operating in State</b> <sup>16</sup>		
Anthem		
INTotal Health		

#### **Most Utilized Hospitals**

Novant Health Prince William Medical Center

Fair Oaks Hospital

**INOVA Fairfax Hospital** 

University of Virginia Hospital

Fauquier Hospital

### **Most Utilized Nursing Facilities**

Gainesville Health and Rehabilitation

Manassas Health and Rehabilitation Center

Community Residences, Inc.-Cri Oak St.ICF

Cherrydale Health and Rehabilitation Center

Oak Springs of Warrenton

<sup>&</sup>lt;sup>1</sup> This data is deemed reliable, however, due to the transient nature of the population and exacting geographic boundaries of the districts, there may be some variation in the data.

<sup>&</sup>lt;sup>2</sup> Figures based on all enrollees with a valid Virginia zip code; individuals enrolled under a temporary detention order are not included

<sup>&</sup>lt;sup>3</sup> Fee-for-Service includes individuals enrolled in adult care residences

<sup>&</sup>lt;sup>4</sup> Individuals are mutually exclusive between FFS, CCC, PACE or MCO categories

<sup>&</sup>lt;sup>5</sup> Based on any Medicare insurance, Part A, Part B or Parts A and B; individuals may be included in FFS, CCC or PACE counts

<sup>&</sup>lt;sup>6</sup> Includes skilled nursing facilities and intermediate care facilities; individuals included in FFS or CCC counts

<sup>&</sup>lt;sup>7</sup> Individuals in waivers may be included in FFS, CCC or MCO counts

<sup>&</sup>lt;sup>8</sup> Excludes transportation and other per member per month costs

<sup>&</sup>lt;sup>9</sup> Full coverage groups may include emergency (i.e., short term) Medicaid enrollees; **Adults** include adults in low-income families with children categories, former foster care and adult refugees; **Children** does not include children in blind, disabled, or pregnant women categories; **Other** includes individuals enrolled in limited benefit categories such as family planning services, the SMI GAP program and certain Medicare beneficiaries; **SMI Gap** is a sub-category of **Other** 

<sup>10</sup> Numbers may not add up to 100% due to rounding

<sup>&</sup>lt;sup>11</sup> Recipients are unduplicated within each category but may be duplicated between categories

<sup>&</sup>lt;sup>12</sup> Includes skilled nursing facilities, intermediate care facilities, home health, consumer directed services and assessments

<sup>&</sup>lt;sup>13</sup> Includes capitation payments to plans

<sup>&</sup>lt;sup>14</sup> Includes laboratory, x-ray, physician and other practitioner claims


<sup>&</sup>lt;sup>15</sup> Age 85+ is a subset of the 65+ category

<sup>&</sup>lt;sup>16</sup>Does not include health plans participating in the CCC program: Humana, Virginia Premier Health Plan and Anthem

## Medicaid At-A-Glance<sup>1</sup> January 2016 – House District 14 Comprised of all of the City of Danville; and part of Henry and Pittsylvania Counties

(SFY 2015 Data Below)

<b>Total District Population (2010):</b>	79,407
<b>Medicaid/FAMIS Population<sup>2</sup>:</b>	25,779
Population with Medicaid or FAMIS:	32%
Enrolled Fee-for-Service (FFS) <sup>3</sup> :	9,060
Enrolled Managed Care Organization (MCO):	16,706
Commonwealth Coordinate Care (CCC):	13
In PACE Program <sup>4</sup> :	0
Dually Eligible Medicare Enrollees <sup>5</sup> :	5,267
In Nursing Facility <sup>6</sup> :	796
In Home/Community-based Waiver <sup>7</sup> :	1,192
In Money Follows the Person Program (MFP):	5
Total Costs for All recipients <sup>8</sup> :	\$136,657,719



Covered Population <sup>9</sup>	Number	Percent <sup>10</sup>
Adults	2,592	10%
Aged	1,509	6%
<b>Blind and Disabled</b>	4,225	16%
Children	11,724	45%
Other	5,228	20%
SMI GAP	42	0%
Pregnant women	501	2%

<u> </u>		
Age Group <sup>15</sup>	Number	Percent <sup>10</sup>
0-20 years	12,729	49%
21-64 years	10,119	39%
65+ years	2,931	11%
85+ years	699	3%

Service Categories	Total cost	Recipients <sup>11</sup>
Acute Care	\$10,290,248	4,948
Behavioral Health	\$18,731,006	1,626
Dental	\$404,230	7,575
Long Term Care <sup>12</sup>	\$30,416,801	1,487
MCO Payments <sup>13</sup>	\$54,902,231	16,437
Pharmacy	\$1,172,001	4,190
Primary Care <sup>14</sup>	\$20,741,203	8,809

Medallion 3 Plans Operating in State <sup>16</sup>		
Optima Family Care		
Virginia Premier Health Plan		

#### **Most Utilized Hospitals**

Danville Regional Medical Center

Carilion Medical Center

Poplar Springs Hospital

Memorial Hospital Martinsville-Henry County

Southern Virginia Mental Health Institute

#### **Most Utilized Nursing Facilities**

Roman Eagle Rehabilitation and Health Care Center, Inc.

Golden Livingcenter-Martinsville

Riverside Health Care Center

Piney Forest Health Care Center

Danville Healthcare Group, Inc.

<sup>&</sup>lt;sup>1</sup> This data is deemed reliable, however, due to the transient nature of the population and exacting geographic boundaries of the districts, there may be some variation in the data.

<sup>&</sup>lt;sup>2</sup> Figures based on all enrollees with a valid Virginia zip code; individuals enrolled under a temporary detention order are not included

<sup>&</sup>lt;sup>3</sup> Fee-for-Service includes individuals enrolled in adult care residences

<sup>&</sup>lt;sup>4</sup> Individuals are mutually exclusive between FFS, CCC, PACE or MCO categories

<sup>&</sup>lt;sup>5</sup> Based on any Medicare insurance, Part A, Part B or Parts A and B; individuals may be included in FFS, CCC or PACE counts

<sup>&</sup>lt;sup>6</sup> Includes skilled nursing facilities and intermediate care facilities; individuals included in FFS or CCC counts

<sup>&</sup>lt;sup>7</sup> Individuals in waivers may be included in FFS, CCC or MCO counts

<sup>&</sup>lt;sup>8</sup> Excludes transportation and other per member per month costs

<sup>&</sup>lt;sup>9</sup> Full coverage groups may include emergency (i.e., short term) Medicaid enrollees; **Adults** include adults in low-income families with children categories, former foster care and adult refugees; **Children** does not include children in blind, disabled, or pregnant women categories; **Other** includes individuals enrolled in limited benefit categories such as family planning services, the SMI GAP program and certain Medicare beneficiaries; **SMI Gap** is a sub-category of **Other** 

<sup>10</sup> Numbers may not add up to 100% due to rounding

<sup>&</sup>lt;sup>11</sup> Recipients are unduplicated within each category but may be duplicated between categories

<sup>&</sup>lt;sup>12</sup> Includes skilled nursing facilities, intermediate care facilities, home health, consumer directed services and assessments

<sup>&</sup>lt;sup>13</sup> Includes capitation payments to plans

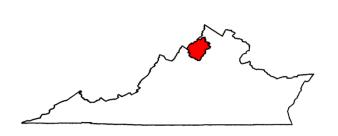
<sup>&</sup>lt;sup>14</sup> Includes laboratory, x-ray, physician and other practitioner claims

<sup>&</sup>lt;sup>15</sup> Age 85+ is a subset of the 65+ category

<sup>&</sup>lt;sup>16</sup>Does not include health plans participating in the CCC program: Humana, Virginia Premier Health Plan and Anthem

Comprised of all of Page and Shenandoah Counties; and part of Rockingham and Warren Counties (SFY 2015 Data Below)

<b>Total District Population (2010):</b>	80,630
<b>Medicaid/FAMIS Population<sup>2</sup>:</b>	15,830
Population with Medicaid or FAMIS:	20%
Enrolled Fee-for-Service (FFS) <sup>3</sup> :	5,344
Enrolled Managed Care Organization (MCO):	10,451
Commonwealth Coordinate Care (CCC):	35
In PACE Program <sup>4</sup> :	0
Dually Eligible Medicare Enrollees <sup>5</sup> :	2,984
In Nursing Facility <sup>6</sup> :	438
In Home/Community-based Waiver <sup>7</sup> :	697
In Money Follows the Person Program (MFP):	0
Total Costs for All recipients <sup>8</sup> :	\$72,877,040



Covered Population <sup>9</sup>	Number	Percent <sup>10</sup>
Adults	1,516	10%
Aged	856	5%
Blind and Disabled	2,030	13%
Children	8,182	52%
Other	2,814	18%
SMI GAP	22	0%
Pregnant women	432	3%

Acute Care	\$6,558,274	3,112
Behavioral Health	\$5,426,085	844
Dental	\$407,365	4,076
Long Term Care <sup>12</sup>	\$14,495,385	830
MCO Payments <sup>13</sup>	\$29,988,849	10,182
Pharmacy	\$755,351	2,374
Primary Care <sup>14</sup>	\$15,245,732	5,258
Medallion 3 Plans Operating in State 16		

Age Group <sup>15</sup>	Number	Percent <sup>10</sup>
0-20 years	8,640	55%
21-64 years	5,420	34%
65+ years	1,770	11%
85+ years	392	2%

Medallion 3 Plans Operating in State <sup>16</sup>
Virginia Premier Health Plan
Anthem
Optima Family Care

Most Utilized Hosp	oitals
Sentara RMH Medical Center	

Warren Memorial Hospital, Inc.

Winchester Medical Center

University of Virginia Hospital

Southern Care Staunton

#### **Most Utilized Nursing Facilities**

Montvue Nursing Home

**Service Categories** 

Life Care Center of New Market

Skyline Terrace Convalescent Home

Woodstock Facility Operations LLC

Harrison I C Residence

<sup>&</sup>lt;sup>1</sup> This data is deemed reliable, however, due to the transient nature of the population and exacting geographic boundaries of the districts, there may be some variation in the data.

<sup>&</sup>lt;sup>2</sup> Figures based on all enrollees with a valid Virginia zip code; individuals enrolled under a temporary detention order are not included

<sup>&</sup>lt;sup>3</sup> Fee-for-Service includes individuals enrolled in adult care residences

<sup>&</sup>lt;sup>4</sup> Individuals are mutually exclusive between FFS, CCC, PACE or MCO categories

<sup>&</sup>lt;sup>5</sup> Based on any Medicare insurance, Part A, Part B or Parts A and B; individuals may be included in FFS, CCC or PACE counts

<sup>&</sup>lt;sup>6</sup> Includes skilled nursing facilities and intermediate care facilities; individuals included in FFS or CCC counts

<sup>&</sup>lt;sup>7</sup> Individuals in waivers may be included in FFS, CCC or MCO counts

<sup>&</sup>lt;sup>8</sup> Excludes transportation and other per member per month costs

<sup>&</sup>lt;sup>9</sup> Full coverage groups may include emergency (i.e., short term) Medicaid enrollees; **Adults** include adults in low-income families with children categories, former foster care and adult refugees; **Children** does not include children in blind, disabled, or pregnant women categories; **Other** includes individuals enrolled in limited benefit categories such as family planning services, the SMI GAP program and certain Medicare beneficiaries; **SMI Gap** is a sub-category of **Other**<sup>10</sup> Numbers may not add up to 100% due to rounding

<sup>11</sup> Recipients are unduplicated within each category but may be duplicated between categories

<sup>&</sup>lt;sup>12</sup> Includes skilled nursing facilities, intermediate care facilities, home health, consumer directed services and assessments

<sup>&</sup>lt;sup>13</sup> Includes capitation payments to plans

<sup>&</sup>lt;sup>14</sup> Includes laboratory, x-ray, physician and other practitioner claims

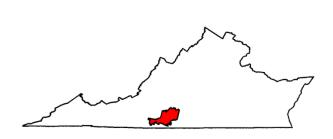
<sup>&</sup>lt;sup>15</sup> Age 85+ is a subset of the 65+ category

<sup>&</sup>lt;sup>16</sup>Does not include health plans participating in the CCC program: Humana, Virginia Premier Health Plan and Anthem

## Medicaid At-A-Glance<sup>1</sup> January 2016 – House District 16 Comprised of all of the City of Martinsville; and part of Henry and Pittsylvania Counties

(SFY 2015 Data Below)

<b>Total District Population (2010):</b>	79,692
<b>Medicaid/FAMIS Population<sup>2</sup>:</b>	21,969
Population with Medicaid or FAMIS:	28%
Enrolled Fee-for-Service (FFS) <sup>3</sup> :	8,239
Enrolled Managed Care Organization (MCO):	13,693
Commonwealth Coordinate Care (CCC):	37
In PACE Program <sup>4</sup> :	0
Dually Eligible Medicare Enrollees <sup>5</sup> :	4,954
In Nursing Facility <sup>6</sup> :	731
In Home/Community-based Waiver <sup>7</sup> :	1,334
In Money Follows the Person Program (MFP):	10
Total Costs for All recipients <sup>8</sup> :	\$105,251,735



Covered Population <sup>9</sup>	Number	Percent <sup>10</sup>
Adults	1,901	9%
Aged	1,550	7%
Blind and Disabled	3,310	15%
Children	10,091	46%
Other	4,675	21%
SMI GAP	85	0%
Pregnant women	442	2%

· · · · · · · · · · ·		
Age Group <sup>15</sup>	Number	Percent <sup>10</sup>
0-20 years	10,891	50%
21-64 years	8,170	37%
65+ years	2,908	13%
85+ years	696	3%

<b>Service Categories</b>	Total cost	Recipients <sup>11</sup>
Acute Care	\$8,057,135	4,595
Behavioral Health	\$13,138,399	1,460
Dental	\$479,792	6,025
Long Term Care <sup>12</sup>	\$25,044,051	1,566
MCO Payments <sup>13</sup>	\$43,295,248	13,934
Pharmacy	\$1,385,401	3,872
Primary Care <sup>14</sup>	\$13,851,709	7,967

Medallion 3 Plans Operating in State <sup>16</sup>	
Virginia Premier Health Plan	

**Optima Family Care** 

T .				
IV/ OCI		11700	OC)	pitals
	U	moen		Juliano.

Carilion Medical Center

Memorial Hospital Martinsville-Henry County

Danville Regional Medical Center

Virginia Baptist Hospital

Poplar Springs Hospital

#### **Most Utilized Nursing Facilities**

Blue Ridge Rehabilitation Center

Chatham Health and Rehabilitation Center

Gretna Health Care Center

Stanleytown Health Care Center

Riverside Health Care Center

<sup>&</sup>lt;sup>1</sup> This data is deemed reliable, however, due to the transient nature of the population and exacting geographic boundaries of the districts, there may be some variation in the data.

<sup>&</sup>lt;sup>2</sup> Figures based on all enrollees with a valid Virginia zip code; individuals enrolled under a temporary detention order are not included

<sup>&</sup>lt;sup>3</sup> Fee-for-Service includes individuals enrolled in adult care residences

<sup>&</sup>lt;sup>4</sup> Individuals are mutually exclusive between FFS, CCC, PACE or MCO categories

<sup>&</sup>lt;sup>5</sup> Based on any Medicare insurance, Part A, Part B or Parts A and B; individuals may be included in FFS, CCC or PACE counts

<sup>&</sup>lt;sup>6</sup> Includes skilled nursing facilities and intermediate care facilities; individuals included in FFS or CCC counts

<sup>&</sup>lt;sup>7</sup> Individuals in waivers may be included in FFS, CCC or MCO counts

<sup>&</sup>lt;sup>8</sup> Excludes transportation and other per member per month costs

<sup>&</sup>lt;sup>9</sup> Full coverage groups may include emergency (i.e., short term) Medicaid enrollees; **Adults** include adults in low-income families with children categories, former foster care and adult refugees; **Children** does not include children in blind, disabled, or pregnant women categories; **Other** includes individuals enrolled in limited benefit categories such as family planning services, the SMI GAP program and certain Medicare beneficiaries; **SMI Gap** is a sub-category of **Other** 

<sup>10</sup> Numbers may not add up to 100% due to rounding

<sup>&</sup>lt;sup>11</sup> Recipients are unduplicated within each category but may be duplicated between categories

<sup>&</sup>lt;sup>12</sup> Includes skilled nursing facilities, intermediate care facilities, home health, consumer directed services and assessments

<sup>&</sup>lt;sup>13</sup> Includes capitation payments to plans

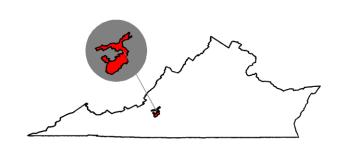
<sup>&</sup>lt;sup>14</sup> Includes laboratory, x-ray, physician and other practitioner claims

<sup>&</sup>lt;sup>15</sup> Age 85+ is a subset of the 65+ category

<sup>&</sup>lt;sup>16</sup>Does not include health plans participating in the CCC program: Humana, Virginia Premier Health Plan and Anthem

Comprised of part of Botetourt and Roanoke Counties; and part of the City of Roanoke (SFY 2015 Data Below)

Total District Population (2010): Medicaid/FAMIS Population <sup>2</sup> :	80,631 12,818
<del>-</del>	*
Population with Medicaid or FAMIS:	16%
Enrolled Fee-for-Service (FFS) <sup>3</sup> :	3,631
Enrolled Managed Care Organization (MCO):	8,426
Commonwealth Coordinate Care (CCC):	735
In PACE Program <sup>4</sup> :	26
Dually Eligible Medicare Enrollees <sup>5</sup> :	2,594
In Nursing Facility <sup>6</sup> :	637
In Home/Community-based Waiver <sup>7</sup> :	324
In Money Follows the Person Program (MFP):	12
Total Costs for All recipients <sup>8</sup> :	\$71,617,003



Covered Population <sup>9</sup>	Number	Percent <sup>10</sup>
Adults	1,193	9%
Aged	898	7%
Blind and Disabled	1,944	15%
Children	6,337	49%
Other	2,140	17%
SMI GAP	29	0%
Pregnant women	306	2%

Age Group <sup>15</sup>	Number	Percent <sup>10</sup>
0-20 years	6,869	54%
21-64 years	4,472	35%
65+ years	1,477	12%
85+ years	366	3%

Service Categories	Total cost	Recipients <sup>11</sup>
Acute Care	\$6,957,245	2,313
Behavioral Health	\$9,707,793	1,047
Dental	\$66,451	3,124
Long Term Care <sup>12</sup>	\$15,964,731	805
MCO Payments <sup>13</sup>	\$28,834,134	8,811
Pharmacy	\$768,955	2,043
Primary Care <sup>14</sup>	\$9,317,694	4,234

Medallion 3 Plans Operating in State <sup>16</sup>	
Virginia Premier Health Plan	

5	WW.484 3	
Most	litilized	Hospitals

Carilion Medical Center

Lewis-Gale Hospital, Inc.

Catawba Hospital

Carilion Roanoke Memorial Hospital

Lewis Gale Medical Center Main

#### **Most Utilized Nursing Facilities**

Friendship Health and Rehabilitation Center, Inc.

The Berkshire Health Care Center

Pheasant Ridge Nursing and Rehabilitation

South Roanoke Nursing Home

Salem Health and Rehabilitation Center

<sup>&</sup>lt;sup>1</sup> This data is deemed reliable, however, due to the transient nature of the population and exacting geographic boundaries of the districts, there may be some variation in the data.

<sup>&</sup>lt;sup>2</sup> Figures based on all enrollees with a valid Virginia zip code; individuals enrolled under a temporary detention order are not included

<sup>&</sup>lt;sup>3</sup> Fee-for-Service includes individuals enrolled in adult care residences

<sup>&</sup>lt;sup>4</sup> Individuals are mutually exclusive between FFS, CCC, PACE or MCO categories

<sup>&</sup>lt;sup>5</sup> Based on any Medicare insurance, Part A, Part B or Parts A and B; individuals may be included in FFS, CCC or PACE counts

<sup>&</sup>lt;sup>6</sup> Includes skilled nursing facilities and intermediate care facilities; individuals included in FFS or CCC counts

<sup>&</sup>lt;sup>7</sup> Individuals in waivers may be included in FFS, CCC or MCO counts

<sup>&</sup>lt;sup>8</sup> Excludes transportation and other per member per month costs

<sup>&</sup>lt;sup>9</sup> Full coverage groups may include emergency (i.e., short term) Medicaid enrollees; **Adults** include adults in low-income families with children categories, former foster care and adult refugees; **Children** does not include children in blind, disabled, or pregnant women categories; **Other** includes individuals enrolled in limited benefit categories such as family planning services, the SMI GAP program and certain Medicare beneficiaries; **SMI Gap** is a sub-category of **Other** 

<sup>10</sup> Numbers may not add up to 100% due to rounding

<sup>&</sup>lt;sup>11</sup> Recipients are unduplicated within each category but may be duplicated between categories

<sup>&</sup>lt;sup>12</sup> Includes skilled nursing facilities, intermediate care facilities, home health, consumer directed services and assessments

<sup>&</sup>lt;sup>13</sup> Includes capitation payments to plans

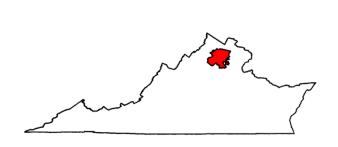
<sup>&</sup>lt;sup>14</sup> Includes laboratory, x-ray, physician and other practitioner claims

<sup>&</sup>lt;sup>15</sup> Age 85+ is a subset of the 65+ category

<sup>&</sup>lt;sup>16</sup>Does not include health plans participating in the CCC program: Humana, Virginia Premier Health Plan and Anthem

Comprised of all of Rappahannock County; and part of Culpeper, Fauquier, and Warren Counties (SFY 2015 Data Below)

<b>Total District Population (2010):</b>	79,450
<b>Medicaid/FAMIS Population<sup>2</sup>:</b>	10,445
<b>Population with Medicaid or FAMIS:</b>	13%
Enrolled Fee-for-Service (FFS) <sup>3</sup> :	3,058
Enrolled Managed Care Organization (MCO):	7,306
Commonwealth Coordinate Care (CCC):	81
In PACE Program <sup>4</sup> :	0
Dually Eligible Medicare Enrollees <sup>5</sup> :	1,367
In Nursing Facility <sup>6</sup> :	200
In Home/Community-based Waiver <sup>7</sup> :	495
In Money Follows the Person Program (MFP):	1
Total Costs for All recipients <sup>8</sup> :	\$46,736,852



**Total cost** 

\$6,795,228

\$4,946,565

\$8,318,224

\$147,790

Recipients<sup>11</sup>

2,139

3,142

513

542 7,573 1,466 3,627

Covered Population <sup>9</sup>	Number	Percent <sup>10</sup>
Adults	971	9%
Aged	505	5%
Blind and Disabled	1,167	11%
Children	5,806	56%
Other	1,686	16%
SMI GAP	36	0%
Pregnant women	310	3%

Other	1,686	16%	MCO Payments <sup>13</sup>	\$19,893,375
SMI GAP	36	0%	Pharmacy	\$713,345
Pregnant women	310	3%	Primary Care <sup>14</sup>	\$5,922,325
S			_	
Age Group <sup>15</sup>	Number	Percent <sup>10</sup>	Medallion 3 Plan	s Operating in Sta
Age Group <sup>15</sup> 0-20 years	<b>Number</b> 6,174	Percent <sup>10</sup> 59%	Medallion 3 Plan Anthem	s Operating in Sta

9%

2%

Most Utilized Hospitals		
Fauquier Hospital		
University of Virginia Hospital		
Warren Memorial Hospital, Inc.		
Poplar Springs Hospital		
Culpeper Regional Hospital		

Magt	1 4 1 7 0 0	A THEOREM	<b>Facilities</b>
A USU			n atomities
		ر - سنساست المساوي	

Oak Springs of Warrenton

**Service Categories** 

**Behavioral Health** 

**Long Term Care**<sup>12</sup>

**Acute Care** 

**Dental** 

Fauquier Health Rehabilitation and Nursing Center

Culpeper Health and Rehabilitation Center

Warren Memorial Hospital

Heritage Hall - Front Royal

190

65+ years

85+ years

<sup>&</sup>lt;sup>1</sup> This data is deemed reliable, however, due to the transient nature of the population and exacting geographic boundaries of the districts, there may be some variation in the data.

<sup>&</sup>lt;sup>2</sup> Figures based on all enrollees with a valid Virginia zip code; individuals enrolled under a temporary detention order are not included

<sup>&</sup>lt;sup>3</sup> Fee-for-Service includes individuals enrolled in adult care residences

<sup>&</sup>lt;sup>4</sup> Individuals are mutually exclusive between FFS, CCC, PACE or MCO categories

<sup>&</sup>lt;sup>5</sup> Based on any Medicare insurance, Part A, Part B or Parts A and B; individuals may be included in FFS, CCC or PACE counts

<sup>&</sup>lt;sup>6</sup> Includes skilled nursing facilities and intermediate care facilities; individuals included in FFS or CCC counts

<sup>&</sup>lt;sup>7</sup> Individuals in waivers may be included in FFS, CCC or MCO counts

<sup>&</sup>lt;sup>8</sup> Excludes transportation and other per member per month costs

<sup>&</sup>lt;sup>9</sup> Full coverage groups may include emergency (i.e., short term) Medicaid enrollees; **Adults** include adults in low-income families with children categories, former foster care and adult refugees; **Children** does not include children in blind, disabled, or pregnant women categories; **Other** includes individuals enrolled in limited benefit categories such as family planning services, the SMI GAP program and certain Medicare beneficiaries; **SMI Gap** is a sub-category of **Other** 

<sup>10</sup> Numbers may not add up to 100% due to rounding

<sup>&</sup>lt;sup>11</sup> Recipients are unduplicated within each category but may be duplicated between categories

<sup>&</sup>lt;sup>12</sup> Includes skilled nursing facilities, intermediate care facilities, home health, consumer directed services and assessments

<sup>&</sup>lt;sup>13</sup> Includes capitation payments to plans

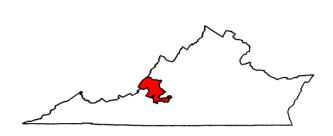
<sup>&</sup>lt;sup>14</sup> Includes laboratory, x-ray, physician and other practitioner claims

<sup>&</sup>lt;sup>15</sup> Age 85+ is a subset of the 65+ category

<sup>&</sup>lt;sup>16</sup>Does not include health plans participating in the CCC program: Humana, Virginia Premier Health Plan and Anthem

Comprised of Alleghany County; the Cities of Bedford and Covington; and part of Bedford and Botetourt Counties (SFY 2015 Data Below)

<b>Total District Population (2010):</b>	80,080
<b>Medicaid/FAMIS Population<sup>2</sup>:</b>	14,283
<b>Population with Medicaid or FAMIS:</b>	18%
Enrolled Fee-for-Service (FFS) <sup>3</sup> :	4,428
Enrolled Managed Care Organization (MCO):	8,952
Commonwealth Coordinate Care (CCC):	881
In PACE Program <sup>4</sup> :	22
Dually Eligible Medicare Enrollees <sup>5</sup> :	3,203
In Nursing Facility <sup>6</sup> :	601
In Home/Community-based Waiver <sup>7</sup> :	643
In Money Follows the Person Program (MFP):	11
Total Costs for All recipients <sup>8</sup> :	\$82,072,749



Covered Population <sup>9</sup>	Number	Percent <sup>10</sup>
Adults	1,240	9%
Aged	942	7%
Blind and Disabled	2,500	18%
Children	6,663	47%
Other	2,605	18%
SMI GAP	50	0%
Pregnant women	333	2%

Age Group <sup>15</sup>	Number	Percent <sup>10</sup>
0-20 years	7,238	51%
21-64 years	5,332	37%
65+ years	1,713	12%
85+ years	409	3%

Service Categories	Total cost	Recipients <sup>11</sup>
Acute Care	\$7,161,006	2,863
Behavioral Health	\$7,779,863	1,024
Dental	\$98,548	3,117
Long Term Care <sup>12</sup>	\$21,101,065	970
MCO Payments <sup>13</sup>	\$32,590,395	9,480
Pharmacy	\$1,040,593	2,398
Primary Care <sup>14</sup>	\$12,301,279	4,991

Carilion Medical Center
Lewis-Gale Hospital, Inc.
Virginia Baptist Hospital

**Most Utilized Hospitals** 

Greenbrier Valley Medical Center

ARH Acquisition Corp

Most	Utilized	l Nur	sing ]	Facil	ities
------	----------	-------	--------	-------	-------

Golden Living Center-Alleghany

**Bedford County Nursing Home** 

Carrington Place At Botetourt Commons

The Springs Nursing Center

The Woodlands Health and Rehabilitation Center

<sup>&</sup>lt;sup>1</sup> This data is deemed reliable, however, due to the transient nature of the population and exacting geographic boundaries of the districts, there may be some variation in the data.

<sup>&</sup>lt;sup>2</sup> Figures based on all enrollees with a valid Virginia zip code; individuals enrolled under a temporary detention order are not included

<sup>&</sup>lt;sup>3</sup> Fee-for-Service includes individuals enrolled in adult care residences

<sup>&</sup>lt;sup>4</sup> Individuals are mutually exclusive between FFS, CCC, PACE or MCO categories

<sup>&</sup>lt;sup>5</sup> Based on any Medicare insurance, Part A, Part B or Parts A and B; individuals may be included in FFS, CCC or PACE counts

<sup>&</sup>lt;sup>6</sup> Includes skilled nursing facilities and intermediate care facilities; individuals included in FFS or CCC counts

<sup>&</sup>lt;sup>7</sup> Individuals in waivers may be included in FFS, CCC or MCO counts

<sup>&</sup>lt;sup>8</sup> Excludes transportation and other per member per month costs

<sup>&</sup>lt;sup>9</sup> Full coverage groups may include emergency (i.e., short term) Medicaid enrollees; **Adults** include adults in low-income families with children categories, former foster care and adult refugees; **Children** does not include children in blind, disabled, or pregnant women categories; **Other** includes individuals enrolled in limited benefit categories such as family planning services, the SMI GAP program and certain Medicare beneficiaries; **SMI Gap** is a sub-category of **Other** 

<sup>10</sup> Numbers may not add up to 100% due to rounding

<sup>&</sup>lt;sup>11</sup> Recipients are unduplicated within each category but may be duplicated between categories

<sup>&</sup>lt;sup>12</sup> Includes skilled nursing facilities, intermediate care facilities, home health, consumer directed services and assessments

<sup>&</sup>lt;sup>13</sup> Includes capitation payments to plans

<sup>&</sup>lt;sup>14</sup> Includes laboratory, x-ray, physician and other practitioner claims

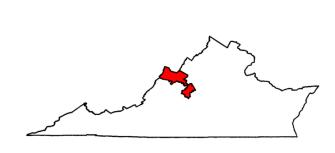
<sup>&</sup>lt;sup>15</sup> Age 85+ is a subset of the 65+ category

<sup>&</sup>lt;sup>16</sup>Does not include health plans participating in the CCC program: Humana, Virginia Premier Health Plan and Anthem

Comprised of all of Highland County; all of the Cities of Staunton and Waynesboro; and part of Augusta and Nelson Counties

(SFY 2015 Data Below)

	(SF 1 ZVIS Data D
Total Population District (2010):	79,334
Medicaid/FAMIS Population <sup>2</sup> :	15,952
Population with Medicaid or FAMIS:	20%
Enrolled Fee-for-Service (FFS) <sup>3</sup> :	4,951
Enrolled Managed Care Organization (MCO):	10,463
Commonwealth Coordinate Care (CCC):	537
In PACE Program <sup>4</sup> :	1
Dually Eligible Medicare Enrollees <sup>5</sup> :	3,022
In Nursing Facility <sup>6</sup> :	439
In Home/Community-based Waiver <sup>7</sup> :	596
In Money Follows the Person Program (MFP):	6
Total Costs for All recipients <sup>8</sup> :	\$74,591,268



Covered Population <sup>9</sup>	Number	Percent <sup>10</sup>
Adults	1,484	9%
Aged	763	5%
Blind and Disabled	2,220	14%
Children	7,967	50%
Other	3,125	20%
SMI GAP	7	0%
Pregnant women	393	2%

Service Categories	Total cost	Recipients <sup>11</sup>
Acute Care	\$7,446,260	3,445
Behavioral Health	\$6,743,064	973
Dental	\$561,435	4,395
Long Term Care <sup>12</sup>	\$13,671,558	804
MCO Payments <sup>13</sup>	\$32,733,038	10,950
Pharmacy	\$1,001,972	2,306
Primary Care <sup>14</sup>	\$12,433,940	5,472

Age Group <sup>15</sup>	Number	Percent <sup>10</sup>
0-20 years	8,464	53%
21-64 years	5,884	37%
65+ years	1,604	10%
85+ years	329	2%

Medallion 3 Plans Operating in State <sup>16</sup>
Virginia Premier Health Plan
Optima Family Care

Most Utilized Hospitals
University of Virginia Hospital
Augusta Medical Center
Sentara RMH Medical Center
Poplar Springs Hospital
Childhelp Incorporated

Most Utilized Nursing Facilities
Envoy of Staunton, LLC
Avante At Waynesboro
Kings Daughters Facility Operations, LLC
Augusta Facility Operations LLC
Greenstone Residence MR

<sup>1</sup> This data is deemed reliable, however, due to the transient nature of the population and exacting geographic boundaries of the districts, there may be some variation in the data.

<sup>&</sup>lt;sup>2</sup> Figures based on all enrollees with a valid Virginia zip code; individuals enrolled under a temporary detention order are not included

<sup>&</sup>lt;sup>3</sup> Fee-for-Service includes individuals enrolled in adult care residences

<sup>&</sup>lt;sup>4</sup> Individuals are mutually exclusive between FFS, CCC, PACE or MCO categories

<sup>&</sup>lt;sup>5</sup> Based on any Medicare insurance, Part A, Part B or Parts A and B; individuals may be included in FFS, CCC or PACE counts

<sup>&</sup>lt;sup>6</sup> Includes skilled nursing facilities and intermediate care facilities; individuals included in FFS or CCC counts

<sup>&</sup>lt;sup>7</sup> Individuals in waivers may be included in FFS, CCC or MCO counts

<sup>&</sup>lt;sup>8</sup> Excludes transportation and other per member per month costs

<sup>&</sup>lt;sup>9</sup> Full coverage groups may include emergency (i.e., short term) Medicaid enrollees; **Adults** include adults in low-income families with children categories, former foster care and adult refugees; **Children** does not include children in blind, disabled, or pregnant women categories; **Other** includes individuals enrolled in limited benefit categories such as family planning services, the SMI GAP program and certain Medicare beneficiaries; **SMI Gap** is a sub-category of **Other** 

<sup>10</sup> Numbers may not add up to 100% due to rounding

<sup>&</sup>lt;sup>11</sup> Recipients are unduplicated within each category but may be duplicated between categories

<sup>&</sup>lt;sup>12</sup> Includes skilled nursing facilities, intermediate care facilities, home health, consumer directed services and assessments

<sup>&</sup>lt;sup>13</sup> Includes capitation payments to plans

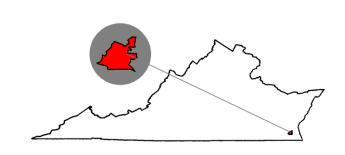
<sup>&</sup>lt;sup>14</sup> Includes laboratory, x-ray, physician and other practitioner claims

<sup>&</sup>lt;sup>15</sup> Age 85+ is a subset of the 65+ category

<sup>&</sup>lt;sup>16</sup>Does not include health plans participating in the CCC program: Humana, Virginia Premier Health Plan and Anthem

# Medicaid At-A-Glance<sup>1</sup> January 2016 – House District 21 Comprised of part of the Cities of Chesapeake and Virginia Beach (SFY 2015 Data Below)

Total Population District (2010):	79,608
Medicaid/FAMIS Population <sup>2</sup> :	9,802
Population with Medicaid or FAMIS:	12%
Enrolled Fee-for-Service (FFS) <sup>3</sup> :	2,430
Enrolled Managed Care Organization (MCO):	7,037
Commonwealth Coordinate Care (CCC):	311
In PACE Program <sup>4</sup> :	24
Dually Eligible Medicare Enrollees <sup>5</sup> :	1,064
In Nursing Facility <sup>6</sup> :	110
In Home/Community-based Waiver <sup>7</sup> :	397
In Money Follows the Person Program (MFP):	3
Total Costs for All recipients <sup>8</sup> :	\$47,709,408



Covered Population <sup>9</sup>	Number	Percent <sup>10</sup>
Adults	1,008	10%
Aged	428	4%
Blind and Disabled	1,081	11%
Children	5,531	56%
Other	1,458	15%
SMI GAP	28	0%
Pregnant women	296	3%

1 regnant women	270	570
Age Group <sup>15</sup>	Number	Percent <sup>10</sup>
0-20 years	5,858	60%
21-64 years	3,277	33%
65+ years	667	7%
85+ years	179	2%

Service Categories	Total cost	Recipients <sup>11</sup>
Acute Care	\$3,525,005	1,388
Behavioral Health	\$3,326,070	348
Dental	\$115,712	3,033
Long Term Care <sup>12</sup>	\$6,852,960	309
MCO Payments <sup>13</sup>	\$19,759,176	7,132
Pharmacy	\$583,512	1,229
Primary Care <sup>14</sup>	\$13,546,973	2,732

Medallion 3 Plans Operating in State <sup>16</sup>
Optima Family Care
Anthem
Virginia Premier Health Plan

3.6 (1	TT	WW	
Vlost	lilized	Hospitals	ı

Virginia Beach Psychiatric Center

Sentara Princess Anne Hospital

Sentara Norfolk General Hospital

Sentara Leigh Hospital

Chesapeake General Hospital

3.6 4.7	T4 ***	TAT		***4*	
Most I	lfilize	d Niirs	sing R	acilitie	S

Autumn Care of Chesapeake

Bay Pointe Medical and Rehabilitation Center

Indian Rivers Residence City of Virginia Beach

Sentara Nursing Center - Virginia Beach

Virginia Beach Health Care and Rehabilitation

<sup>&</sup>lt;sup>1</sup> This data is deemed reliable, however, due to the transient nature of the population and exacting geographic boundaries of the districts, there may be some variation in the data.

<sup>&</sup>lt;sup>2</sup> Figures based on all enrollees with a valid Virginia zip code; individuals enrolled under a temporary detention order are not included

<sup>&</sup>lt;sup>3</sup> Fee-for-Service includes individuals enrolled in adult care residences

<sup>&</sup>lt;sup>4</sup> Individuals are mutually exclusive between FFS, CCC, PACE or MCO categories

<sup>&</sup>lt;sup>5</sup> Based on any Medicare insurance, Part A, Part B or Parts A and B; individuals may be included in FFS, CCC or PACE counts

<sup>&</sup>lt;sup>6</sup> Includes skilled nursing facilities and intermediate care facilities; individuals included in FFS or CCC counts

<sup>&</sup>lt;sup>7</sup> Individuals in waivers may be included in FFS, CCC or MCO counts

<sup>&</sup>lt;sup>8</sup> Excludes transportation and other per member per month costs

<sup>&</sup>lt;sup>9</sup> Full coverage groups may include emergency (i.e., short term) Medicaid enrollees; **Adults** include adults in low-income families with children categories, former foster care and adult refugees; **Children** does not include children in blind, disabled, or pregnant women categories; **Other** includes individuals enrolled in limited benefit categories such as family planning services, the SMI GAP program and certain Medicare beneficiaries; **SMI Gap** is a sub-category of **Other** 

<sup>10</sup> Numbers may not add up to 100% due to rounding

<sup>11</sup> Recipients are unduplicated within each category but may be duplicated between categories

<sup>&</sup>lt;sup>12</sup> Includes skilled nursing facilities, intermediate care facilities, home health, consumer directed services and assessments

<sup>&</sup>lt;sup>13</sup> Includes capitation payments to plans


<sup>&</sup>lt;sup>14</sup> Includes laboratory, x-ray, physician and other practitioner claims

<sup>&</sup>lt;sup>15</sup> Age 85+ is a subset of the 65+ category

<sup>&</sup>lt;sup>16</sup>Does not include health plans participating in the CCC program: Humana, Virginia Premier Health Plan and Anthem

Comprised of part of Bedford, Campbell, and Franklin Counties; and part of the City of Lynchburg (SFY 2015 Data Below)

<b>Total Population District (2010):</b>	79,307
<b>Medicaid/FAMIS Population<sup>2</sup>:</b>	19,143
Population with Medicaid or FAMIS:	24%
Enrolled Fee-for-Service (FFS) <sup>3</sup> :	6,217
Enrolled Managed Care Organization (MCO):	12,694
Commonwealth Coordinate Care (CCC):	163
In PACE Program <sup>4</sup> :	69
Dually Eligible Medicare Enrollees <sup>5</sup> :	3,432
In Nursing Facility <sup>6</sup> :	705
In Home/Community-based Waiver <sup>7</sup> :	594
In Money Follows the Person Program (MFP):	2
Total Costs for All recipients <sup>8</sup> :	\$158,275,971



Covered Population <sup>9</sup>	Number	Percent <sup>10</sup>
Adults	1,825	10%
Aged	790	4%
Blind and Disabled	3,395	18%
Children	9,146	48%
Other	3,484	18%
SMI GAP	93	0%
Pregnant women	503	3%

Acute Care	\$10,331,741	3,970
Behavioral Health	\$16,608,478	2,108
Dental	\$139,404	4,297
Long Term Care <sup>12</sup>	\$74,686,511	1,157
MCO Payments <sup>13</sup>	\$41,908,224	13,077
Pharmacy	\$943,805	2,964
Primary Care <sup>14</sup>	\$13,657,808	6,619
M. I. III	0 4 : 04	. 16

Age Group <sup>15</sup>	Number	Percent <sup>10</sup>
0-20 years	10,020	52%
21-64 years	7,457	39%
65+ years	1,666	9%
85+ years	335	2%

Medallion 3 Plans Operating in State <sup>16</sup>		
Virginia Premier Health Plan		
Optima Family Care		
Coventry Cares of Virginia		

	Most	Utilized	Hospi	tals
Virginia Baptist	Hospi	tal		

Carilion Medical Center

Poplar Springs Hospital

Centera Health, Inc.

University of Virginia Hospital

#### **Most Utilized Nursing Facilities**

Lynchburg Health Rehabilitation Center

Medical Care Center Lynchburg Virginia LLC

The Carrington, Inc.

**Service Categories** 

Liberty Ridge Health and Rehabilitation Center.

Virginia Baptist Hospital Guggenheimer

<sup>&</sup>lt;sup>1</sup> This data is deemed reliable, however, due to the transient nature of the population and exacting geographic boundaries of the districts, there may be some variation in the data.

<sup>&</sup>lt;sup>2</sup> Figures based on all enrollees with a valid Virginia zip code; individuals enrolled under a temporary detention order are not included

<sup>&</sup>lt;sup>3</sup> Fee-for-Service includes individuals enrolled in adult care residences

<sup>&</sup>lt;sup>4</sup> Individuals are mutually exclusive between FFS, CCC, PACE or MCO categories

<sup>&</sup>lt;sup>5</sup> Based on any Medicare insurance, Part A, Part B or Parts A and B; individuals may be included in FFS, CCC or PACE counts

<sup>&</sup>lt;sup>6</sup> Includes skilled nursing facilities and intermediate care facilities; individuals included in FFS or CCC counts

<sup>&</sup>lt;sup>7</sup> Individuals in waivers may be included in FFS, CCC or MCO counts

<sup>&</sup>lt;sup>8</sup> Excludes transportation and other per member per month costs

<sup>&</sup>lt;sup>9</sup> Full coverage groups may include emergency (i.e., short term) Medicaid enrollees; **Adults** include adults in low-income families with children categories, former foster care and adult refugees; **Children** does not include children in blind, disabled, or pregnant women categories; **Other** includes individuals enrolled in limited benefit categories such as family planning services, the SMI GAP program and certain Medicare beneficiaries; **SMI Gap** is a sub-category of **Other** 

<sup>10</sup> Numbers may not add up to 100% due to rounding

<sup>&</sup>lt;sup>11</sup> Recipients are unduplicated within each category but may be duplicated between categories

<sup>&</sup>lt;sup>12</sup> Includes skilled nursing facilities, intermediate care facilities, home health, consumer directed services and assessments

<sup>&</sup>lt;sup>13</sup> Includes capitation payments to plans

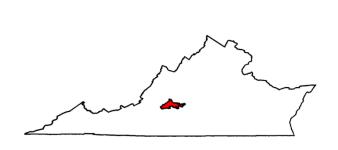
<sup>&</sup>lt;sup>14</sup> Includes laboratory, x-ray, physician and other practitioner claims

<sup>&</sup>lt;sup>15</sup> Age 85+ is a subset of the 65+ category

<sup>&</sup>lt;sup>16</sup>Does not include health plans participating in the CCC program: Humana, Virginia Premier Health Plan and Anthem

Comprised of part of Amherst and Bedford Counties; and part of the City of Lynchburg (SFY 2015 Data Below)

<b>Total Population District (2010):</b>	79,330
Medicaid/FAMIS Population <sup>2</sup> :	10,445
Population with Medicaid or FAMIS:	13%
Enrolled Fee-for-Service (FFS) <sup>3</sup> :	3,547
Enrolled Managed Care Organization (MCO):	6,787
Commonwealth Coordinate Care (CCC):	82
In PACE Program <sup>4</sup> :	29
Dually Eligible Medicare Enrollees <sup>5</sup> :	1,772
In Nursing Facility <sup>6</sup> :	263
In Home/Community-based Waiver <sup>7</sup> :	468
In Money Follows the Person Program (MFP):	4
Total Costs for All recipients <sup>8</sup> :	\$61,278,825



Covered Population <sup>9</sup>	Number	Percent <sup>10</sup>
Adults	866	8%
Aged	424	4%
Blind and Disabled	1,616	15%
Children	5,223	50%
Other	1,976	19%
SMI GAP	63	0%
Pregnant women	340	3%

Service Categories	Total cost	Recipients <sup>11</sup>
Acute Care	\$4,989,848	2,111
Behavioral Health	\$8,251,858	1,048
Dental	\$78,765	2,427
Long Term Care <sup>12</sup>	\$11,844,911	482
MCO Payments <sup>13</sup>	\$20,180,016	6,714
Pharmacy	\$614,925	1,616
Primary Care <sup>14</sup>	\$15,318,502	3,561

Age Group <sup>15</sup>	Number	Percent <sup>10</sup>
0-20 years	5,680	54%
21-64 years	3,864	37%
65+ years	901	9%
85+ years	228	2%

Medallion 3 Plans Operating in State <sup>16</sup>
Virginia Premier Health Plan
Optima Family Care
Coventry Cares of Virginia

**Most Utilized Nursing Facilities** 

Most Othizea Hospitais
Virginia Baptist Hospital
Carilion Medical Center
Centera Health, Inc.
Poplar Springs Hospital

Avante At Lynchburg

Summit Health and Rehabilitation Center

**Bedford County Nursing Home** 

Lynchburg Health Rehabilitation Center

Westminster Canterbury of Lynchburg

<sup>1</sup> This data is deemed reliable, however, due to the transient nature of the population and exacting geographic boundaries of the districts, there may be some variation in the data.

University of Virginia Hospital

Figures based on all enrollees with a valid Virginia zip code; individuals enrolled under a temporary detention order are not included

<sup>&</sup>lt;sup>3</sup> Fee-for-Service includes individuals enrolled in adult care residences

<sup>&</sup>lt;sup>4</sup> Individuals are mutually exclusive between FFS, CCC, PACE or MCO categories

<sup>&</sup>lt;sup>5</sup> Based on any Medicare insurance, Part A, Part B or Parts A and B; individuals may be included in FFS, CCC or PACE counts

<sup>&</sup>lt;sup>6</sup> Includes skilled nursing facilities and intermediate care facilities; individuals included in FFS or CCC counts

<sup>&</sup>lt;sup>7</sup> Individuals in waivers may be included in FFS, CCC or MCO counts

<sup>&</sup>lt;sup>8</sup> Excludes transportation and other per member per month costs

<sup>&</sup>lt;sup>9</sup> Full coverage groups may include emergency (i.e., short term) Medicaid enrollees; **Adults** include adults in low-income families with children categories, former foster care and adult refugees; Children does not include children in blind, disabled, or pregnant women categories; Other includes individuals enrolled in limited benefit categories such as family planning services, the SMI GAP program and certain Medicare beneficiaries; SMI Gap is a sub-category of Other

<sup>10</sup> Numbers may not add up to 100% due to rounding 11 Recipients are unduplicated within each category but may be duplicated between categories

<sup>&</sup>lt;sup>12</sup> Includes skilled nursing facilities, intermediate care facilities, home health, consumer directed services and assessments

<sup>&</sup>lt;sup>13</sup> Includes capitation payments to plans

<sup>&</sup>lt;sup>14</sup> Includes laboratory, x-ray, physician and other practitioner claims

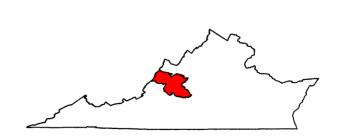
<sup>&</sup>lt;sup>15</sup> Age 85+ is a subset of the 65+ category

<sup>&</sup>lt;sup>16</sup>Does not include health plans participating in the CCC program: Humana, Virginia Premier Health Plan and Anthem

Comprised of Bath and Rockbridge Counties; the Cities of Buena Vista and Lexington; and part of Amherst and Augusta Counties

(SFY 2015 Data Below)

<b>Total Population District (2010):</b>	79,678
<b>Medicaid/FAMIS Population<sup>2</sup>:</b>	13,296
<b>Population with Medicaid or FAMIS:</b>	17%
Enrolled Fee-for-Service (FFS) <sup>3</sup> :	4,301
Enrolled Managed Care Organization (MCO):	8,490
Commonwealth Coordinate Care (CCC):	494
In PACE Program <sup>4</sup> :	11
Dually Eligible Medicare Enrollees <sup>5</sup> :	2,823
In Nursing Facility <sup>6</sup> :	354
In Home/Community-based Waiver <sup>7</sup> :	497
In Money Follows the Person Program (MFP):	4
Total Costs for All recipients <sup>8</sup> :	\$67,984,516



Covered Population <sup>9</sup>	Number	Percent <sup>10</sup>
Adults	1,102	8%
Aged	781	6%
Blind and Disabled	1,995	15%
Children	6,528	49%
Other	2,544	19%
SMI GAP	41	0%
Pregnant women	346	3%

Service Categories	Total cost	Recipients <sup>11</sup>
Acute Care	\$5,614,467	2,729
Behavioral Health	\$7,886,441	994
Dental	\$324,229	3,337
Long Term Care <sup>12</sup>	\$11,171,536	692
MCO Payments <sup>13</sup>	\$28,104,598	8,562
Pharmacy	\$651,924	1,942
Primary Care <sup>14</sup>	\$14,231,322	4,685

Age Group <sup>15</sup>	Number	Percent <sup>10</sup>
0-20 years	6,951	52%
21-64 years	4,679	35%
65+ years	1,666	13%
85+ years	359	3%

Medallion 3 Plans Operating in State <sup>16</sup>	
Virginia Premier Health Plan	
Optima Family Care	

## **Most Utilized Hospitals**

Virginia Baptist Hospital

Carilion Medical Center

University of Virginia Hospital

Augusta Medical Center

Poplar Springs Hospital

#### **Most Utilized Nursing Facilities**

Shenandoah Valley Health Care

Fairmont Crossing Rehabilitation and Health

Heritage Hall-Lexington

Lexington Retirement Community, Inc.

Fairmont Crossing Rehabilitation

<sup>&</sup>lt;sup>1</sup> This data is deemed reliable, however, due to the transient nature of the population and exacting geographic boundaries of the districts, there may be some variation in the data.

<sup>&</sup>lt;sup>2</sup> Figures based on all enrollees with a valid Virginia zip code; individuals enrolled under a temporary detention order are not included

<sup>&</sup>lt;sup>3</sup> Fee-for-Service includes individuals enrolled in adult care residences

<sup>&</sup>lt;sup>4</sup> Individuals are mutually exclusive between FFS, CCC, PACE or MCO categories

<sup>&</sup>lt;sup>5</sup> Based on any Medicare insurance, Part A, Part B or Parts A and B; individuals may be included in FFS, CCC or PACE counts

<sup>&</sup>lt;sup>6</sup> Includes skilled nursing facilities and intermediate care facilities; individuals included in FFS or CCC counts

<sup>&</sup>lt;sup>7</sup> Individuals in waivers may be included in FFS, CCC or MCO counts

<sup>&</sup>lt;sup>8</sup> Excludes transportation and other per member per month costs

<sup>&</sup>lt;sup>9</sup> Full coverage groups may include emergency (i.e., short term) Medicaid enrollees; Adults include adults in low-income families with children categories, former foster care and adult refugees; Children does not include children in blind, disabled, or pregnant women categories; Other includes individuals enrolled in limited benefit categories such as family planning services, the SMI GAP program and certain Medicare beneficiaries; SMI Gap is a sub-category of Other

<sup>&</sup>lt;sup>10</sup> Numbers may not add up to 100% due to rounding

<sup>11</sup> Recipients are unduplicated within each category but may be duplicated between categories

<sup>&</sup>lt;sup>12</sup> Includes skilled nursing facilities, intermediate care facilities, home health, consumer directed services and assessments

<sup>&</sup>lt;sup>13</sup> Includes capitation payments to plans

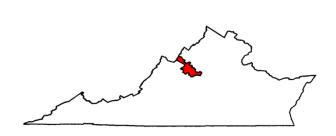
<sup>&</sup>lt;sup>14</sup> Includes laboratory, x-ray, physician and other practitioner claims

<sup>&</sup>lt;sup>15</sup> Age 85+ is a subset of the 65+ category

<sup>&</sup>lt;sup>16</sup>Does not include health plans participating in the CCC program: Humana, Virginia Premier Health Plan and Anthem

#### Medicaid At-A-Glance<sup>1</sup> January 2016 – House District 25 Comprised of part of Albemarle, Augusta, and Rockingham Counties (SFY 2015 Data Below)

<b>Total Population District (2010):</b>	80,011
<b>Medicaid/FAMIS Population<sup>2</sup>:</b>	9,594
Population with Medicaid or FAMIS:	12%
Enrolled Fee-for-Service (FFS) <sup>3</sup> :	2,828
Enrolled Managed Care Organization (MCO):	6,408
Commonwealth Coordinate Care (CCC):	353
In PACE Program <sup>4</sup> :	5
Dually Eligible Medicare Enrollees <sup>5</sup> :	1,600
In Nursing Facility <sup>6</sup> :	257
In Home/Community-based Waiver <sup>7</sup> :	366
In Money Follows the Person Program (MFP):	2
Total Costs for All recipients <sup>8</sup> :	\$43,571,560



Covered Population <sup>9</sup>	Number	Percent <sup>10</sup>
Adults	754	8%
Aged	476	5%
Blind and Disabled	1,208	13%
Children	5,227	54%
Other	1,698	18%
SMI GAP	13	0%
Pregnant women	231	2%

Service Categories	Total cost	Recipients11
Acute Care	\$4,598,097	1,811
Behavioral Health	\$4,789,613	541
Dental	\$402,076	2,858
Long Term Care <sup>12</sup>	\$6,540,558	457
MCO Payments <sup>13</sup>	\$18,296,849	6,572
Pharmacy	\$602,218	1,330
Primary Care <sup>14</sup>	\$8,342,149	3,101

Age Group <sup>15</sup>	Number	Percent <sup>10</sup>
0-20 years	5,558	58%
21-64 years	3,132	33%
65+ years	904	9%
85+ years	251	3%

<b>Medallion 3 Plans Operating in State<sup>16</sup></b>
Virginia Premier Health Plan
Optima Family Care

#### **Most Utilized Hospitals**

University of Virginia Hospital

Sentara RMH Medical Center

Augusta Medical Center

Rockingham Memorial Hospital

Martha Jefferson Hospital

#### **Most Utilized Nursing Facilities**

Augusta Facility Operations LLC

Bridgewater Home, Inc.

Sunnyside Presbyterian Home

Shenandoah Nursing Home

Envoy of Staunton, LLC

<sup>&</sup>lt;sup>1</sup> This data is deemed reliable, however, due to the transient nature of the population and exacting geographic boundaries of the districts, there may be some variation in the data.

<sup>&</sup>lt;sup>2</sup> Figures based on all enrollees with a valid Virginia zip code; individuals enrolled under a temporary detention order are not included

<sup>&</sup>lt;sup>3</sup> Fee-for-Service includes individuals enrolled in adult care residences

<sup>&</sup>lt;sup>4</sup> Individuals are mutually exclusive between FFS, CCC, PACE or MCO categories

<sup>&</sup>lt;sup>5</sup> Based on any Medicare insurance, Part A, Part B or Parts A and B; individuals may be included in FFS, CCC or PACE counts

<sup>&</sup>lt;sup>6</sup> Includes skilled nursing facilities and intermediate care facilities; individuals included in FFS or CCC counts

<sup>&</sup>lt;sup>7</sup> Individuals in waivers may be included in FFS, CCC or MCO counts

<sup>&</sup>lt;sup>8</sup> Excludes transportation and other per member per month costs

<sup>&</sup>lt;sup>9</sup> Full coverage groups may include emergency (i.e., short term) Medicaid enrollees; **Adults** include adults in low-income families with children categories, former foster care and adult refugees; **Children** does not include children in blind, disabled, or pregnant women categories; **Other** includes individuals enrolled in limited benefit categories such as family planning services, the SMI GAP program and certain Medicare beneficiaries; **SMI Gap** is a sub-category of **Other** 

<sup>10</sup> Numbers may not add up to 100% due to rounding

<sup>&</sup>lt;sup>11</sup> Recipients are unduplicated within each category but may be duplicated between categories

<sup>&</sup>lt;sup>12</sup> Includes skilled nursing facilities, intermediate care facilities, home health, consumer directed services and assessments

<sup>&</sup>lt;sup>13</sup> Includes capitation payments to plans

<sup>&</sup>lt;sup>14</sup> Includes laboratory, x-ray, physician and other practitioner claims

<sup>&</sup>lt;sup>15</sup> Age 85+ is a subset of the 65+ category

<sup>&</sup>lt;sup>16</sup>Does not include health plans participating in the CCC program: Humana, Virginia Premier Health Plan and Anthem

#### Medicaid At-A-Glance<sup>1</sup> January 2016 – House District 26 Comprised of all of the City of Harrisonburg; and part of Rockingham County (SFY 2015 Data Below)

<b>Total Population District (2010):</b>	80,688
<b>Medicaid/FAMIS Population<sup>2</sup>:</b>	13,534
Population with Medicaid or FAMIS:	17%
Enrolled Fee-for-Service (FFS) <sup>3</sup> :	3,673
Enrolled Managed Care Organization (MCO):	9,590
Commonwealth Coordinate Care (CCC):	271
In PACE Program <sup>4</sup> :	0
Dually Eligible Medicare Enrollees <sup>5</sup> :	1,865
In Nursing Facility <sup>6</sup> :	323
In Home/Community-based Waiver <sup>7</sup> :	336
In Money Follows the Person Program (MFP):	4
Total Costs for All recipients <sup>8</sup> :	\$60,341,246



Covered Population <sup>9</sup>	Number	Percent <sup>10</sup>
Adults	1,012	7%
Aged	604	4%
Blind and Disabled	1,464	11%
Children	8,037	59%
Other	1,940	14%
SMI GAP	33	0%
Pregnant women	477	4%

Service Categories	Total cost	Recipients <sup>11</sup>
Acute Care	\$4,895,946	2,504
Behavioral Health	\$6,463,853	746
Dental	\$836,131	4,908
Long Term Care <sup>12</sup>	\$9,777,008	620
MCO Payments <sup>13</sup>	\$25,340,280	9,929
Pharmacy	\$732,526	1,716
Primary Care <sup>14</sup>	\$8,279,064	4,789

Age Group <sup>15</sup>	Number	Percent <sup>10</sup>
0-20 years	8,447	62%
21-64 years	3,952	29%
65+ years	1,135	8%
85+ years	59	2%

Medallion 3 Plans Operating in State <sup>10</sup>
Virginia Premier Health Plan
Optima Family Care

Most Utilized Hospitals
Sentara RMH Medical Center
Rockingham Memorial Hospital
University of Virginia Hospital
Southern Care Staunton
Western State Hospital

Most Utilized Nursing Facilities
Harrisonburg Health and Rehabilitation Center
Avante at Harrisonburg
Oak Lea Nursing Home
Harrison I C Residence
Envoy of Staunton, LLC

<sup>1</sup> This data is deemed reliable, however, due to the transient nature of the population and exacting geographic boundaries of the districts, there may be some variation in the data.

<sup>&</sup>lt;sup>2</sup> Figures based on all enrollees with a valid Virginia zip code; individuals enrolled under a temporary detention order are not included

<sup>&</sup>lt;sup>3</sup> Fee-for-Service includes individuals enrolled in adult care residences

<sup>&</sup>lt;sup>4</sup> Individuals are mutually exclusive between FFS, CCC, PACE or MCO categories

<sup>&</sup>lt;sup>5</sup> Based on any Medicare insurance, Part A, Part B or Parts A and B; individuals may be included in FFS, CCC or PACE counts

<sup>&</sup>lt;sup>6</sup> Includes skilled nursing facilities and intermediate care facilities; individuals included in FFS or CCC counts

<sup>&</sup>lt;sup>7</sup> Individuals in waivers may be included in FFS, CCC or MCO counts

<sup>&</sup>lt;sup>8</sup> Excludes transportation and other per member per month costs

<sup>&</sup>lt;sup>9</sup> Full coverage groups may include emergency (i.e., short term) Medicaid enrollees; **Adults** include adults in low- income families with children categories, former foster care and adult refugees; **Children** does not include children in blind, disabled, or pregnant women categories; **Other** includes individuals enrolled in limited benefit categories such as family planning services, the SMI GAP program and certain Medicare beneficiaries; **SMI Gap** is a sub-category of **Other** 

<sup>10</sup> Numbers may not add up to 100% due to rounding

<sup>&</sup>lt;sup>11</sup> Recipients are unduplicated within each category but may be duplicated between categories

<sup>&</sup>lt;sup>12</sup> Includes skilled nursing facilities, intermediate care facilities, home health, consumer directed services and assessments

<sup>&</sup>lt;sup>13</sup> Includes capitation payments to plans

<sup>&</sup>lt;sup>14</sup> Includes laboratory, x-ray, physician and other practitioner claims

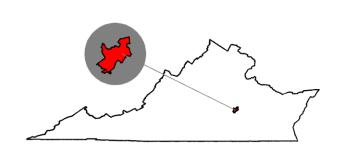
<sup>&</sup>lt;sup>15</sup> Age 85+ is a subset of the 65+ category

<sup>&</sup>lt;sup>16</sup>Does not include health plans participating in the CCC program: Humana, Virginia Premier Health Plan and Anthem

Comprised of part of Chesterfield County

(SFY 2015 Data Below)

<b>Total District Population (2010):</b>	79,381
Medicaid/FAMIS Population <sup>2</sup> :	10,342
Population with Medicaid or FAMIS:	13%
Enrolled Fee-for-Service (FFS) <sup>3</sup> :	2,642
Enrolled Managed Care Organization (MCO):	8,280
Commonwealth Coordinate Care (CCC):	262
In PACE Program <sup>4</sup> :	22
Dually Eligible Medicare Enrollees <sup>5</sup> :	1,105
In Nursing Facility <sup>6</sup> :	132
In Home/Community-based Waiver <sup>7</sup> :	512
In Money Follows the Person Program (MFP):	3
Total Costs for All recipients <sup>8</sup> :	\$19,604,690



Covered Population <sup>9</sup>	Number	Percent <sup>10</sup>
Adults	1,152	10 %
Aged	358	3%
Blind and Disabled	1,164	10%
Children	6,674	60%
Other	1,544	14%
SMI GAP	12	0%
Pregnant women	314	3%

Service Categories	Total cost	Recipients <sup>11</sup>
Acute Care	\$5,363,116	1,696
Behavioral Health	\$5,576,511	561
Dental	\$249,267	3,876
Long Term Care <sup>12</sup>	\$4,963,072	288
MCO Payments <sup>13</sup>	\$23,808,925	8,587
Pharmacy	\$753,175	1,294
Primary Care <sup>14</sup>	\$19,638,650	3,007

Age Group <sup>15</sup>	Number	Percent <sup>10</sup>
0-20 years	7,134	64%
21-64 years	3,477	31%
65+ years	595	5%
85+ years	159	1%

Medallion 3 Plans Operating in State <sup>16</sup>
Anthem
Coventry Cares of Virginia
Virginia Premier Health Plan
Optima Family Care

#### **Most Utilized Hospitals**

Virginia Commonwealth University Health Systems

Bon Secours St. Francis Medical Center

Chippenham Johnston-Willis

Poplar Springs Hospital

Henrico Doctors Hospital

Moet I	Itilizad	Nurging	Facilities

**Envoy of Stratford Hills** 

Envoy of Westover Hills-Envoy of Richmond

Lucy Corr Nursing Home

The Laurels of Bon Air, LLC

Beaufont Health Care Center

<sup>&</sup>lt;sup>1</sup> This data is deemed reliable, however, due to the transient nature of the population and exacting geographic boundaries of the districts, there may be some variation in the data.

<sup>&</sup>lt;sup>2</sup> Figures based on all enrollees with a valid Virginia zip code; individuals enrolled under a temporary detention order are not included

<sup>&</sup>lt;sup>3</sup> Fee-for-Service includes individuals enrolled in adult care residences

<sup>&</sup>lt;sup>4</sup> Individuals are mutually exclusive between FFS, CCC, PACE or MCO categories

<sup>&</sup>lt;sup>5</sup> Based on any Medicare insurance, Part A, Part B or Parts A and B; individuals may be included in FFS, CCC or PACE counts

<sup>&</sup>lt;sup>6</sup> Includes skilled nursing facilities and intermediate care facilities; individuals included in FFS or CCC counts

<sup>&</sup>lt;sup>7</sup> Individuals in waivers may be included in FFS, CCC or MCO counts

<sup>&</sup>lt;sup>8</sup> Excludes transportation and other per member per month costs

<sup>&</sup>lt;sup>9</sup> Full coverage groups may include emergency (i.e., short term) Medicaid enrollees; Adults include adults in low- income families with children categories, former foster care and adult refugees; Children does not include children in blind, disabled, or pregnant women categories; Other includes individuals enrolled in limited benefit categories such as family planning services, the SMI GAP program and certain Medicare beneficiaries; SMI Gap is a sub-category of Other Numbers may not add up to 100% due to rounding

<sup>11</sup> Recipients are unduplicated within each category but may be duplicated between categories

<sup>&</sup>lt;sup>12</sup> Includes skilled nursing facilities, intermediate care facilities, home health, consumer directed services and assessments

<sup>&</sup>lt;sup>13</sup> Includes capitation payments to plans

<sup>&</sup>lt;sup>14</sup> Includes laboratory, x-ray, physician and other practitioner claims

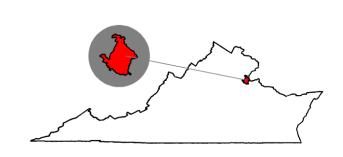
<sup>&</sup>lt;sup>15</sup> Age 85+ is a subset of the 65+ category

<sup>&</sup>lt;sup>16</sup>Does not include health plans participating in the CCC program: Humana, Virginia Premier Health Plan and Anthem

## Medicaid At-A-Glance<sup>1</sup> January 2016 – House District 28 Comprised of part of the City of Fredericksburg; and part of Stafford County

(SFY 2015 Data Below)

<b>Total District Population (2010):</b>	79,304	
<b>Medicaid/FAMIS Population<sup>2</sup>:</b>	13,135	
Population with Medicaid or FAMIS:		
Enrolled Fee-for-Service (FFS) <sup>3</sup> :	3,175	
Enrolled Managed Care Organization (MCO):	9,665	
Commonwealth Coordinate Care (CCC):	295	
In PACE Program <sup>4</sup> :	0	
Dually Eligible Medicare Enrollees <sup>5</sup> :	1,210	
In Nursing Facility <sup>6</sup> :	145	
In Home/Community-based Waiver <sup>7</sup> :	384	
In Money Follows the Person Program (MFP):	1	
Total Costs for All recipients <sup>8</sup> :	\$57,257,939	



Covered Population <sup>9</sup>	Number	Percent <sup>10</sup>
Adults	1,426	11%
Aged	336	3%
Blind and Disabled	1,137	9%
Children	7,824	60%
Other	,023	15%
SMI GAP	5	0%
Pregnant women	389	3%

O		
Age Group <sup>15</sup>	Number	Percent <sup>10</sup>
0-20 years	8,208	62%
21-64 years	4,255	32%
65+ years	672	5%
85+ years	123	1%

Service Categories	Total cost	Recipients <sup>11</sup>
Acute Care	\$5,329,723	1,977
Behavioral Health	\$5,593,512	513
Dental	\$223,785	4,535
Long Term Care <sup>12</sup>	\$6,455,540	365
MCO Payments <sup>13</sup>	\$26,754,444	10,028
Pharmacy	\$588,201	1,503
Primary Care <sup>14</sup>	\$12,312,733	3,948

Medallion 3 Plans Operating in State <sup>16</sup>		
Anthem		
Virginia Premier Health Plan		

#### **Most Utilized Hospitals**

Mary Washington Hospital

Stafford Hospital LLC

Poplar Springs Hospital

Spotsylvania Medical Center, Inc.

Potomac Hospital Corp

#### **Most Utilized Nursing Facilities**

Woodmont Center

Golden Livingcenter-Fredericksburg

Falls Run Nursing and Rehabilitation Center

Fredericksburg Health Care, LLC

Heritage Hall-King George

<sup>&</sup>lt;sup>1</sup> This data is deemed reliable, however, due to the transient nature of the population and exacting geographic boundaries of the districts, there may be some variation in the data.

Figures based on all enrollees with a valid Virginia zip code; individuals enrolled under a temporary detention order are not included

<sup>&</sup>lt;sup>3</sup> Fee-for-Service includes individuals enrolled in adult care residences

<sup>&</sup>lt;sup>4</sup> Individuals are mutually exclusive between FFS, CCC, PACE or MCO categories

<sup>&</sup>lt;sup>5</sup> Based on any Medicare insurance, Part A, Part B or Parts A and B; individuals may be included in FFS, CCC or PACE counts

<sup>&</sup>lt;sup>6</sup> Includes skilled nursing facilities and intermediate care facilities; individuals included in FFS or CCC counts

<sup>&</sup>lt;sup>7</sup> Individuals in waivers may be included in FFS, CCC or MCO counts

<sup>&</sup>lt;sup>8</sup> Excludes transportation and other per member per month costs

<sup>&</sup>lt;sup>9</sup> Full coverage groups may include emergency (i.e., short term) Medicaid enrollees; **Adults** include adults in low- income families with children categories, former foster care and adult refugees; Children does not include children in blind, disabled, or pregnant women categories; Other includes individuals enrolled in limited benefit categories such as family planning services, the SMI GAP program and certain Medicare beneficiaries; SMI Gap is a sub-category of Other

<sup>10</sup> Numbers may not add up to 100% due to rounding 11 Recipients are unduplicated within each category but may be duplicated between categories

<sup>&</sup>lt;sup>12</sup> Includes skilled nursing facilities, intermediate care facilities, home health, consumer directed services and assessments

<sup>&</sup>lt;sup>13</sup> Includes capitation payments to plans

<sup>&</sup>lt;sup>14</sup> Includes laboratory, x-ray, physician and other practitioner claims

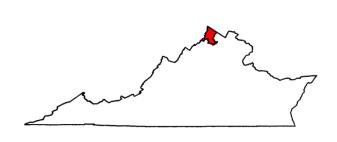
<sup>&</sup>lt;sup>15</sup> Age 85+ is a subset of the 65+ category

<sup>&</sup>lt;sup>16</sup>Does not include health plans participating in the CCC program: Humana, Virginia Premier Health Plan and Anthem

## Medicaid At-A-Glance<sup>1</sup> January 2016 – House District 29 Comprised of all of the City of Winchester; and part of Frederick and Warren Counties

(SFY 2015 Data Below)

<b>Total District Population (2010):</b>	79,851
Medicaid/FAMIS Population <sup>2</sup> :	14,971
Population with Medicaid or FAMIS:	
Enrolled Fee-for-Service (FFS) <sup>3</sup> :	4,491
Enrolled Managed Care Organization (MCO):	10,475
Commonwealth Coordinate Care (CCC):	5
In PACE Program <sup>4</sup> :	0
Dually Eligible Medicare Enrollees <sup>5</sup> :	1,964
In Nursing Facility <sup>6</sup> :	337
In Home/Community-based Waiver <sup>7</sup> :	586
In Money Follows the Person Program (MFP):	1
Total Costs for All recipients <sup>8</sup> :	\$68,698,167



Covered Population <sup>9</sup>	Number	Percent <sup>10</sup>
Adults	1,286	9%
Aged	640	4%
Blind and Disabled	1,791	12%
Children	8,299	55%
Other	2,462	16%
SMI GAP	15	0%
Pregnant women	493	3%

Service Categories	Total cost	Recipients <sup>11</sup>
Acute Care	\$5,319,296	2,521
Behavioral Health	\$6,672,662	876
Dental	\$177,710	4,949
Long Term Care <sup>12</sup>	\$14,007,846	726
MCO Payments <sup>13</sup>	\$26,847,447	10,584
Pharmacy	\$755,851	1,931
Primary Care <sup>14</sup>	\$14,917,356	4,602

Age Group <sup>15</sup>	Number	Percent <sup>10</sup>
0-20 years	8,847	59%
21-64 years	4,951	33%
65+ years	1,173	8%
85+ years	253	2%

Medallion 3 Plans Operating in State <sup>16</sup>		
Virginia Premier Health Plan		
Anthem		

3 AT 4	T T				
N/LOCT		17700	OC	n to	C
Most	ш	III MELL	II UM		Ю.

Winchester Medical Center

City Hospital, Inc.

Warren Memorial Hospital, Inc.

Poplar Springs Hospital

Winchester Medical Center, Inc.

#### **Most Utilized Nursing Facilities**

Evergreen Health and Rehabilitation

Warren Memorial Hospital

Heritage Hall - Front Royal

Envoy of Winchester, LLC

Rose Hill Nursing Home

<sup>&</sup>lt;sup>1</sup> This data is deemed reliable, however, due to the transient nature of the population and exacting geographic boundaries of the districts, there may be some variation in the data.

<sup>&</sup>lt;sup>2</sup> Figures based on all enrollees with a valid Virginia zip code; individuals enrolled under a temporary detention order are not included

<sup>&</sup>lt;sup>3</sup> Fee-for-Service includes individuals enrolled in adult care residences

<sup>&</sup>lt;sup>4</sup> Individuals are mutually exclusive between FFS, CCC, PACE or MCO categories

<sup>&</sup>lt;sup>5</sup> Based on any Medicare insurance, Part A, Part B or Parts A and B; individuals may be included in FFS, CCC or PACE counts

<sup>&</sup>lt;sup>6</sup> Includes skilled nursing facilities and intermediate care facilities; individuals included in FFS or CCC counts

<sup>&</sup>lt;sup>7</sup> Individuals in waivers may be included in FFS, CCC or MCO counts

<sup>&</sup>lt;sup>8</sup> Excludes transportation and other per member per month costs

<sup>&</sup>lt;sup>9</sup> Full coverage groups may include emergency (i.e., short term) Medicaid enrollees; **Adults** include adults in low- income families with children categories, former foster care and adult refugees; **Children** does not include children in blind, disabled, or pregnant women categories; **Other** includes individuals enrolled in limited benefit categories such as family planning services, the SMI GAP program and certain Medicare beneficiaries; **SMI Gap** is a sub-category of **Other** 

Numbers may not add up to 100% due to rounding
 Recipients are unduplicated within each category but may be duplicated between categories

<sup>&</sup>lt;sup>12</sup> Includes skilled nursing facilities, intermediate care facilities, home health, consumer directed services and assessments

<sup>&</sup>lt;sup>13</sup> Includes capitation payments to plans

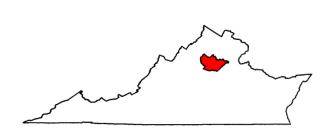
<sup>&</sup>lt;sup>14</sup> Includes laboratory, x-ray, physician and other practitioner claims

<sup>15</sup> Age 85+ is a subset of the 65+ category

<sup>&</sup>lt;sup>16</sup>Does not include health plans participating in the CCC program: Humana, Virginia Premier Health Plan and Anthem

Comprised of all of Madison and Orange Counties; and part of Culpeper County (SFY 2015 Data Below)

<b>Total District Population (2010):</b>	80,583
<b>Medicaid/FAMIS Population<sup>2</sup>:</b>	15,188
Population with Medicaid or FAMIS:	19%
Enrolled Fee-for-Service (FFS) <sup>3</sup> :	3,952
Enrolled Managed Care Organization (MCO):	10,570
Commonwealth Coordinate Care (CCC):	665
In PACE Program <sup>4</sup> :	1
Dually Eligible Medicare Enrollees <sup>5</sup> :	2,211
In Nursing Facility <sup>6</sup> :	422
In Home/Community-based Waiver <sup>7</sup> :	583
In Money Follows the Person Program (MFP):	2
Total Costs for All recipients <sup>8</sup> :	\$68,481,196



Covered Population <sup>9</sup>	Number	Percent <sup>10</sup>
Adults	1,399	9%
Aged	779	5%
Blind and Disabled	1,711	11%
Children	8,455	56%
Other	2,403	16%
SMI GAP	25	0%
Pregnant women	441	3%

Service Categories	Total cost	Recipients
Acute Care	\$5,863,735	3,005
Behavioral Health	\$8,013,604	746
Dental	\$216,298	4,796
Long Term Care <sup>12</sup>	\$11,814,013	702
MCO Payments <sup>13</sup>	\$33,522,939	10,913
Pharmacy	\$793,531	1,935
Primary Care <sup>14</sup>	\$8,257,076	4,850

Age Group <sup>15</sup>	Number	Percent <sup>10</sup>
0-20 years	8,942	59%
·	- ,-	32%
21-64 years	4,853	2270
65+ years	1,393	9%
85+ years	291	2%

Medallion 3 Plans Operating in State <sup>16</sup>		
INTotal Health		
Anthem		
Optima Family Care		

#### **Most Utilized Hospitals**

University of Virginia Hospital

Culpeper Regional Hospital

Poplar Springs Hospital

Culpeper Memorial Hospital, Inc.

Martha Jefferson Hospital

#### **Most Utilized Nursing Facilities**

Culpeper Health and Rehabilitation Center

Dogwood Village of Orange County Health

Autumn Care of Madison

Mountain View Nursing Home

Trinity Mission Health and Rehabilitation

<sup>&</sup>lt;sup>1</sup> This data is deemed reliable, however, due to the transient nature of the population and exacting geographic boundaries of the districts, there may be some variation in the data.

<sup>&</sup>lt;sup>2</sup> Figures based on all enrollees with a valid Virginia zip code; individuals enrolled under a temporary detention order are not included

<sup>&</sup>lt;sup>3</sup> Fee-for-Service includes individuals enrolled in adult care residences

<sup>&</sup>lt;sup>4</sup> Individuals are mutually exclusive between FFS, CCC, PACE or MCO categories

<sup>&</sup>lt;sup>5</sup> Based on any Medicare insurance, Part A, Part B or Parts A and B; individuals may be included in FFS, CCC or PACE counts

<sup>&</sup>lt;sup>6</sup> Includes skilled nursing facilities and intermediate care facilities; individuals included in FFS or CCC counts

<sup>&</sup>lt;sup>7</sup> Individuals in waivers may be included in FFS, CCC or MCO counts

<sup>&</sup>lt;sup>8</sup> Excludes transportation and other per member per month costs

Full coverage groups may include emergency (i.e., short term) Medicaid enrollees; **Adults** include adults in low- income families with children categories, former foster care and adult refugees; **Children** does not include children in blind, disabled, or pregnant women categories; **Other** includes individuals enrolled in limited benefit categories such as family planning services, the SMI GAP program and certain Medicare beneficiaries; **SMI Gap** is a sub-category of **Other** 

Numbers may not add up to 100% due to rounding
 Recipients are unduplicated within each category but may be duplicated between categories

<sup>&</sup>lt;sup>12</sup> Includes skilled nursing facilities, intermediate care facilities, home health, consumer directed services and assessments

<sup>&</sup>lt;sup>13</sup> Includes capitation payments to plans

<sup>&</sup>lt;sup>14</sup> Includes laboratory, x-ray, physician and other practitioner claims

<sup>&</sup>lt;sup>15</sup> Age 85+ is a subset of the 65+ category

<sup>&</sup>lt;sup>16</sup>Does not include health plans participating in the CCC program: Humana, Virginia Premier Health Plan and Anthem

## Comprised of part of Fauquier and Prince William Counties (SFY 2015 Data Below)


<b>Total District Population (2010):</b>	79,210	
Medicaid/FAMIS Population <sup>2</sup> :	9,535	
Population with Medicaid or FAMIS:	12%	
Enrolled Fee-for-Service (FFS) <sup>3</sup> :	2,154	
Enrolled Managed Care Organization (MCO):	7,167	
Commonwealth Coordinate Care (CCC):	214	
In DACE Program <sup>4</sup> :	0	

Enrolled Managed Care Organization (MCO): 7,167
Commonwealth Coordinate Care (CCC): 214
In PACE Program<sup>4</sup>: 0
Dually Eligible Medicare Enrollees<sup>5</sup>: 774
In Nursing Facility<sup>6</sup>: 60

In Home/Community-based Waiver<sup>7</sup>:

407
In Money Follows the Person Program (MFP):

Total Costs for All recipients<sup>8</sup>: \$36,837,203



Covered Population <sup>9</sup>	Number	Percent <sup>10</sup>
Adults	889	9%
Aged	365	4%
Blind and Disabled	843	9%
Children	5,975	63%
Other	1,144	12%
SMI GAP	16	0%
Pregnant women	319	3%

Age Group <sup>15</sup>	Number	Percent <sup>10</sup>
0-20 years	6,334	66%
21-64 years	2,642	28%
65+ years	559	6%
85+ years	120	1%

Service Categories	Total cost	Recipients <sup>11</sup>
Acute Care	\$3,671,129	1,216
Behavioral Health	\$2,537,946	282
Dental	\$240,446	3,351
Long Term Care <sup>12</sup>	\$4,379,219	277
MCO Payments <sup>13</sup>	\$17,207,966	7,305
Pharmacy	\$433,718	1,040
Primary Care <sup>14</sup>	\$8,366,778	2,688

Medallion 3 Plans Operating in State <sup>16</sup>			
Anthem			
INTotal Health			

Most	Utilize	nd Hae	nitale

Potomac Hospital Corp

Novant Health Prince William Medical Center

**Dominion Hospital** 

**INOVA Fairfax Hospital** 

Virginia Hospital Center Arlington

#### **Most Utilized Nursing Facilities**

Envoy of Woodbridge, LLC

Potomac Center Genesis Eldercare

Woodbine Rehabilitation Health Center, LLC

Birmingham Green

Culpeper Health and Rehabilitation Center

<sup>&</sup>lt;sup>1</sup> This data is deemed reliable, however, due to the transient nature of the population and exacting geographic boundaries of the districts, there may be some variation in the data.

<sup>&</sup>lt;sup>2</sup> Figures based on all enrollees with a valid Virginia zip code; individuals enrolled under a temporary detention order are not included

<sup>&</sup>lt;sup>3</sup> Fee-for-Service includes individuals enrolled in adult care residences

<sup>&</sup>lt;sup>4</sup> Individuals are mutually exclusive between FFS, CCC, PACE or MCO categories

<sup>&</sup>lt;sup>5</sup> Based on any Medicare insurance, Part A, Part B or Parts A and B; individuals may be included in FFS, CCC or PACE counts

<sup>&</sup>lt;sup>6</sup> Includes skilled nursing facilities and intermediate care facilities; individuals included in FFS or CCC counts

<sup>&</sup>lt;sup>7</sup> Individuals in waivers may be included in FFS, CCC or MCO counts

<sup>&</sup>lt;sup>8</sup> Excludes transportation and other per member per month costs

<sup>&</sup>lt;sup>9</sup> Full coverage groups may include emergency (i.e., short term) Medicaid enrollees; **Adults** include adults in low- income families with children categories, former foster care and adult refugees; **Children** does not include children in blind, disabled, or pregnant women categories; **Other** includes individuals enrolled in limited benefit categories such as family planning services, the SMI GAP program and certain Medicare beneficiaries; **SMI Gap** is a sub-category of **Other** 

<sup>10</sup> Numbers may not add up to 100% due to rounding

<sup>&</sup>lt;sup>11</sup> Recipients are unduplicated within each category but may be duplicated between categories

<sup>&</sup>lt;sup>12</sup> Includes skilled nursing facilities, intermediate care facilities, home health, consumer directed services and assessments

<sup>&</sup>lt;sup>13</sup> Includes capitation payments to plans

<sup>&</sup>lt;sup>14</sup> Includes laboratory, x-ray, physician and other practitioner claims

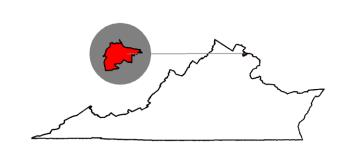
<sup>&</sup>lt;sup>15</sup> Age 85+ is a subset of the 65+ category

<sup>&</sup>lt;sup>16</sup>Does not include health plans participating in the CCC program: Humana, Virginia Premier Health Plan and Anthem

Comprised of part of Loudoun County

(SFY 2015 Data Below)

<b>Total District Population (2010):</b>	80,268
<b>Medicaid/FAMIS Population<sup>2</sup>:</b>	4,732
<b>Population with Medicaid or FAMIS:</b>	6%
Enrolled Fee-for-Service (FFS) <sup>3</sup> :	1,321
Enrolled Managed Care Organization (MCO):	3,404
Commonwealth Coordinate Care (CCC):	7
In PACE Program <sup>4</sup> :	0
Dually Eligible Medicare Enrollees <sup>5</sup> :	491
In Nursing Facility <sup>6</sup> :	23
In Home/Community-based Waiver <sup>7</sup> :	206
In Money Follows the Person Program (MFP):	0
Total Costs for All recipients <sup>8</sup> :	\$16,721,442



**Fotal cost** 

\$2,084,879

\$982,910

Recipients<sup>11</sup>

704

93

Covered Population <sup>9</sup>	Number	Percent <sup>10</sup>
Adults	364	8%
Aged	381	8%
Blind and Disabled	339	7%
Children	2,929	62%
Other	550	12%
SMI GAP	2	0%
Pregnant women	169	4%

Blind and Disabled	339	7%	Dental	\$189,388	1,535
Children	2,929	62%	Long Term Care <sup>12</sup>	\$2,493,968	194
Other	550	12%	MCO Payments <sup>13</sup>	\$7,034,028	3,498
SMI GAP	2	0%	Pharmacy	\$796,214	437
Pregnant women	169	4%	Primary Care <sup>14</sup>	\$3,140,055	1,472
Age Group <sup>15</sup>	Number	Percent <sup>10</sup>	Medallion 3 Plans	Operating in Stat	e <sup>16</sup>
0-20 years	3.111	66%	Anthem		

Age Group <sup>15</sup>	Number	Percent <sup>10</sup>
0-20 years	3,111	66%
21-64 years	1,115	24%
65+ years	506	11%
85+ years	80	2%

Medalion 3 Plans Operating in State		
Anthem		
INTotal Health		

#### **Most Utilized Hospitals**

Loudoun Memorial Hospital

Columbia Reston Hospital Center

Fair Oaks Hospital

**INOVA Fairfax Hospital** 

**Dominion Hospital** 

#### **Most Utilized Nursing Facilities**

Loudoun Nursing and Rehabilitation Center

Birmingham Green

**Service Categories** 

**Behavioral Health** 

**Acute Care** 

Cameron Glen Health and Rehabilitation Center

Gainesville Health and Rehabilitation

Iliff Nursing and Rehabilitation Center

<sup>&</sup>lt;sup>1</sup> This data is deemed reliable, however, due to the transient nature of the population and exacting geographic boundaries of the districts, there may be some variation in the data.

Figures based on all enrollees with a valid Virginia zip code; individuals enrolled under a temporary detention order are not included

<sup>&</sup>lt;sup>3</sup> Fee-for-Service includes individuals enrolled in adult care residences

<sup>&</sup>lt;sup>4</sup> Individuals are mutually exclusive between FFS, CCC, PACE or MCO categories

<sup>&</sup>lt;sup>5</sup> Based on any Medicare insurance, Part A, Part B or Parts A and B; individuals may be included in FFS, CCC or PACE counts

<sup>&</sup>lt;sup>6</sup> Includes skilled nursing facilities and intermediate care facilities; individuals included in FFS or CCC counts

<sup>&</sup>lt;sup>7</sup> Individuals in waivers may be included in FFS, CCC or MCO counts

<sup>&</sup>lt;sup>8</sup> Excludes transportation and other per member per month costs

<sup>&</sup>lt;sup>9</sup> Full coverage groups may include emergency (i.e., short term) Medicaid enrollees; **Adults** include adults in low- income families with children categories, former foster care and adult refugees; Children does not include children in blind, disabled, or pregnant women categories; Other includes individuals enrolled in limited benefit categories such as family planning services, the SMI GAP program and certain Medicare beneficiaries; SMI Gap is a sub-category of Other

<sup>10</sup> Numbers may not add up to 100% due to rounding

<sup>11</sup> Recipients are unduplicated within each category but may be duplicated between categories

<sup>&</sup>lt;sup>12</sup> Includes skilled nursing facilities, intermediate care facilities, home health, consumer directed services and assessments

<sup>&</sup>lt;sup>13</sup> Includes capitation payments to plans

<sup>&</sup>lt;sup>14</sup> Includes laboratory, x-ray, physician and other practitioner claims

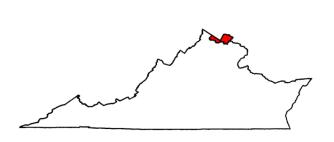
<sup>&</sup>lt;sup>15</sup> Age 85+ is a subset of the 65+ category

<sup>&</sup>lt;sup>16</sup>Does not include health plans participating in the CCC program: Humana, Virginia Premier Health Plan and Anthem

# Medicaid At-A-Glance<sup>1</sup> January 2016 – House District 33 Comprised of part of Clarke, Frederick, and Loudoun Counties

(SFY 2015 Data Below)

<b>Total District Population (2010):</b>	80,550
Medicaid/FAMIS Population <sup>2</sup> :	7,378
Population with Medicaid or FAMIS:	9%
Enrolled Fee-for-Service (FFS) <sup>3</sup> :	2,333
Enrolled Managed Care Organization (MCO):	5,032
Commonwealth Coordinate Care (CCC):	13
In PACE Program <sup>4</sup> :	0
Dually Eligible Medicare Enrollees <sup>5</sup> :	961
In Nursing Facility <sup>6</sup> :	133
In Home/Community-based Waiver <sup>7</sup> :	301
In Money Follows the Person Program (MFP):	0
Total Costs for All recipients <sup>8</sup> :	\$32,906,311



Covered Population <sup>9</sup>	Number	Percent <sup>10</sup>
Adults	634	9%
Aged	338	5%
Blind and Disabled	759	10%
Children	4,223	57%
Other	1,213	16%
SMI GAP	13	0%
Pregnant women	211	3%

Service Categories	Total cost	Recipients
Acute Care	\$3,282,437	1,104
Behavioral Health	\$4,254,704	341
Dental	\$118,990	2,236
Long Term Care <sup>12</sup>	\$5,519,600	309
MCO Payments <sup>13</sup>	\$11,599,490	4,725
Pharmacy	\$442,977	866
Primary Care <sup>14</sup>	\$7,688,114	2,169

Age Group <sup>15</sup>	Number	Percent <sup>10</sup>
0-20 years	4,469	61%
21-64 years	2,242	30%
65+ years	667	9%
85+ years	146	2%

Medallion 3 Plans Operating in State <sup>10</sup>		
Anthem		
Virginia Premier Health Plan		
INTotal Health		

#### **Most Utilized Hospitals**

Winchester Medical Center

Loudoun Memorial Hospital

Grafton Integrated Health Network

Poplar Springs Hospital

**INOVA Fairfax Hospital** 

3 / /	W T / 010 1	* T	T
N/Oct	111700	THECHO	H'OCILITIAS
TATOST	Uunzeu	TAUL SILLY	<b>Facilities</b>

Evergreen Health and Rehabilitation

Loudoun Nursing and Rehabilitation Center

Heritage Hall Nursing and Rehabilitation Center

Manassas Health and Rehabilitation Center

Warren Memorial Hospital

<sup>&</sup>lt;sup>1</sup> This data is deemed reliable, however, due to the transient nature of the population and exacting geographic boundaries of the districts, there may be some variation in the data.

<sup>&</sup>lt;sup>2</sup> Figures based on all enrollees with a valid Virginia zip code; individuals enrolled under a temporary detention order are not included

<sup>&</sup>lt;sup>3</sup> Fee-for-Service includes individuals enrolled in adult care residences

<sup>&</sup>lt;sup>4</sup> Individuals are mutually exclusive between FFS, CCC, PACE or MCO categories

<sup>&</sup>lt;sup>5</sup> Based on any Medicare insurance, Part A, Part B or Parts A and B; individuals may be included in FFS, CCC or PACE counts

<sup>&</sup>lt;sup>6</sup> Includes skilled nursing facilities and intermediate care facilities; individuals included in FFS or CCC counts

<sup>&</sup>lt;sup>7</sup> Individuals in waivers may be included in FFS, CCC or MCO counts

<sup>&</sup>lt;sup>8</sup> Excludes transportation and other per member per month costs

<sup>&</sup>lt;sup>9</sup> Full coverage groups may include emergency (i.e., short term) Medicaid enrollees; Adults include adults in low- income families with children categories, former foster care and adult refugees; Children does not include children in blind, disabled, or pregnant women categories; Other includes individuals enrolled in limited benefit categories such as family planning services, the SMI GAP program and certain Medicare beneficiaries; SMI Gap is a sub-category of Other Numbers may not add up to 100% due to rounding

<sup>11</sup> Recipients are unduplicated within each category but may be duplicated between categories

<sup>&</sup>lt;sup>12</sup> Includes skilled nursing facilities, intermediate care facilities, home health, consumer directed services and assessments

<sup>&</sup>lt;sup>13</sup> Includes capitation payments to plans

<sup>&</sup>lt;sup>14</sup> Includes laboratory, x-ray, physician and other practitioner claims

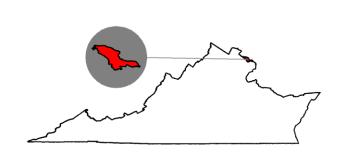
<sup>&</sup>lt;sup>15</sup> Age 85+ is a subset of the 65+ category

<sup>&</sup>lt;sup>16</sup>Does not include health plans participating in the CCC program: Humana, Virginia Premier Health Plan and Anthem

### Comprised of part of Fairfax and Loudoun Counties

(SFY 2015 Data Below)

<b>Total District Population (2010):</b>	80,722
<b>Medicaid/FAMIS Population<sup>2</sup>:</b>	2,880
Population with Medicaid or FAMIS:	4%
Enrolled Fee-for-Service (FFS) <sup>3</sup> :	1,207
Enrolled Managed Care Organization (MCO):	1,664
Commonwealth Coordinate Care (CCC):	6
In PACE Program <sup>4</sup> :	3
Dually Eligible Medicare Enrollees <sup>5</sup> :	731
In Nursing Facility <sup>6</sup> :	16
In Home/Community-based Waiver <sup>7</sup> :	264
In Money Follows the Person Program (MFP):	0
Total Costs for All recipients <sup>8</sup> :	\$15,744,913



Covered Population <sup>9</sup>	Number	Percent <sup>10</sup>
Adults	199	7%
Aged	616	21%
Blind and Disabled	293	10%
Children	1,344	47%
Other	356	12%
SMI GAP	1	0%
Pregnant women	72	3%

<u> </u>		
Age Group <sup>15</sup>	Number	Percent <sup>10</sup>
0-20 years	1,442	50%
21-64 years	697	24%
65+ years	741	26%
85+ years	217	8%

Service Categories	Total cost	Recipients <sup>11</sup>
Acute Care	\$1,290,012	496
Behavioral Health	\$502,198	58
Dental	\$91,444	720
Long Term Care <sup>12</sup>	\$4,945,178	204
MCO Payments <sup>13</sup>	\$4,440,723	1,656
Pharmacy	\$190,221	320
Primary Care <sup>14</sup>	\$4,285,138	1,052

Medallion 3 Plans Operating in State <sup>16</sup>		
Anthem		
INTotal Health		

30.00	T T			
Most	1111	1700	mita	I C
TATOR	$\mathbf{ou}$	IIZCU	Dita	

Loudoun Memorial Hospital

**INOVA Fairfax Hospital** 

Columbia Reston Hospital Center

**Dominion Hospital** 

Fair Oaks Hospital

#### **Most Utilized Nursing Facilities**

Cameron Glen Health and Rehabilitation Center

Manor Care of Fair Oaks of Fairfax Virginia, LLC

Sleepy Hollow Manor

Heritage Hall Nursing and Rehabilitation Center

Loudoun Nursing and Rehabilitation Center

<sup>&</sup>lt;sup>1</sup> This data is deemed reliable, however, due to the transient nature of the population and exacting geographic boundaries of the districts, there may be some variation in the data.

<sup>&</sup>lt;sup>2</sup> Figures based on all enrollees with a valid Virginia zip code; individuals enrolled under a temporary detention order are not included

<sup>&</sup>lt;sup>3</sup> Fee-for-Service includes individuals enrolled in adult care residences

<sup>&</sup>lt;sup>4</sup> Individuals are mutually exclusive between FFS, CCC, PACE or MCO categories

<sup>&</sup>lt;sup>5</sup> Based on any Medicare insurance, Part A, Part B or Parts A and B; individuals may be included in FFS, CCC or PACE counts

<sup>&</sup>lt;sup>6</sup> Includes skilled nursing facilities and intermediate care facilities; individuals included in FFS or CCC counts

<sup>&</sup>lt;sup>7</sup> Individuals in waivers may be included in FFS, CCC or MCO counts

<sup>&</sup>lt;sup>8</sup> Excludes transportation and other per member per month costs

<sup>&</sup>lt;sup>9</sup> Full coverage groups may include emergency (i.e., short term) Medicaid enrollees; **Adults** include adults in low- income families with children categories, former foster care and adult refugees; **Children** does not include children in blind, disabled, or pregnant women categories; **Other** includes individuals enrolled in limited benefit categories such as family planning services, the SMI GAP program and certain Medicare beneficiaries; **SMI Gap** is a sub-category of **Other** 

<sup>&</sup>lt;sup>10</sup> Numbers may not add up to 100% due to rounding

<sup>&</sup>lt;sup>11</sup> Recipients are unduplicated within each category but may be duplicated between categories

<sup>&</sup>lt;sup>12</sup> Includes skilled nursing facilities, intermediate care facilities, home health, consumer directed services and assessments

<sup>&</sup>lt;sup>13</sup> Includes capitation payments to plans

<sup>&</sup>lt;sup>14</sup> Includes laboratory, x-ray, physician and other practitioner claims

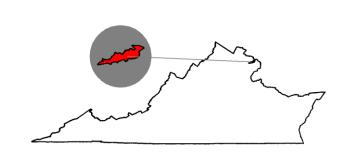
<sup>&</sup>lt;sup>15</sup> Age 85+ is a subset of the 65+ category

<sup>&</sup>lt;sup>16</sup>Does not include health plans participating in the CCC program: Humana, Virginia Premier Health Plan and Anthem

Comprised of part of Fairfax County

(SFY 2015 Data Below)

<b>Total District Population (2010):</b>	80,213
<b>Medicaid/FAMIS Population<sup>2</sup>:</b>	4,415
<b>Population with Medicaid or FAMIS:</b>	6%
Enrolled Fee-for-Service (FFS) <sup>3</sup> :	1,429
Enrolled Managed Care Organization (MCO):	2,973
Commonwealth Coordinate Care (CCC):	7
In PACE Program <sup>4</sup> :	6
Dually Eligible Medicare Enrollees <sup>5</sup> :	766
In Nursing Facility <sup>6</sup> :	93
In Home/Community-based Waiver <sup>7</sup> :	229
In Money Follows the Person Program (MFP):	0
Total Costs for All recipients <sup>8</sup> :	\$28,108,227



Covered Population <sup>9</sup>	Number	Percent <sup>10</sup>
Adults	311	7%
Aged	558	13%
Blind and Disabled	425	10%
Children	2,451	56%
Other	512	12%
SMI GAP	10	0%
Pregnant women	158	4%

1 regnant women	130	₹/0
Age Group <sup>15</sup>	Number	Percent <sup>10</sup>
0-20 years	2,597	59%
21-64 years	1,126	26%
65+ years	692	16%
85+ years	172	4%

Service Categories	Total cost	Recipients <sup>11</sup>
Acute Care	\$4,065,138	730
Behavioral Health	\$621,199	120
Dental	\$83,198	1,369
Long Term Care <sup>12</sup>	\$11,139,804	249
MCO Payments <sup>13</sup>	\$6,944,680	2,872
Pharmacy	\$319,614	516
Primary Care <sup>14</sup>	\$4,934,595	1,492

<b>Medallion 3 Plans Operating in State</b> <sup>16</sup>		
Anthem		
INTotal Health		

#### **Most Utilized Hospitals**

**INOVA Fairfax Hospital** 

Fair Oaks Hospital

Virginia Hospital Center Arlington

Georgetown University Hospital

**Dominion Hospital** 

#### **Most Utilized Nursing Facilities**

Iliff Nursing and Rehabilitation Center

Minerva Fisher ICF/MR

Cherrydale Health and Rehabilitation Center

Woodbine Rehabilitation Health Center, LLC

Commonwealth Health and Rehabilitation Center

<sup>&</sup>lt;sup>1</sup> This data is deemed reliable, however, due to the transient nature of the population and exacting geographic boundaries of the districts, there may be some variation in the data.

<sup>&</sup>lt;sup>2</sup> Figures based on all enrollees with a valid Virginia zip code; individuals enrolled under a temporary detention order are not included

<sup>&</sup>lt;sup>3</sup> Fee-for-Service includes individuals enrolled in adult care residences

<sup>&</sup>lt;sup>4</sup> Individuals are mutually exclusive between FFS, CCC, PACE or MCO categories

<sup>&</sup>lt;sup>5</sup> Based on any Medicare insurance, Part A, Part B or Parts A and B; individuals may be included in FFS, CCC or PACE counts

<sup>&</sup>lt;sup>6</sup> Includes skilled nursing facilities and intermediate care facilities; individuals included in FFS or CCC counts

<sup>&</sup>lt;sup>7</sup> Individuals in waivers may be included in FFS, CCC or MCO counts

<sup>&</sup>lt;sup>8</sup> Excludes transportation and other per member per month costs

<sup>&</sup>lt;sup>9</sup> Full coverage groups may include emergency (i.e., short term) Medicaid enrollees; Adults include adults in low- income families with children categories, former foster care and adult refugees; Children does not include children in blind, disabled, or pregnant women categories; Other includes individuals enrolled in limited benefit categories such as family planning services, the SMI GAP program and certain Medicare beneficiaries; SMI Gap is a sub-category of Other <sup>10</sup> Numbers may not add up to 100% due to rounding

<sup>11</sup> Recipients are unduplicated within each category but may be duplicated between categories

<sup>&</sup>lt;sup>12</sup> Includes skilled nursing facilities, intermediate care facilities, home health, consumer directed services and assessments

<sup>&</sup>lt;sup>13</sup> Includes capitation payments to plans

<sup>&</sup>lt;sup>14</sup> Includes laboratory, x-ray, physician and other practitioner claims

<sup>&</sup>lt;sup>15</sup> Age 85+ is a subset of the 65+ category

<sup>&</sup>lt;sup>16</sup>Does not include health plans participating in the CCC program: Humana, Virginia Premier Health Plan and Anthem

Comprised of part of Fairfax County

(SFY 2015 Data Below)

<b>Total District Population (2010):</b>	79,746
<b>Medicaid/FAMIS Population<sup>2</sup>:</b>	7,097
Population with Medicaid or FAMIS:	9%
Enrolled Fee-for-Service (FFS) <sup>3</sup> :	1,978
Enrolled Managed Care Organization (MCO):	5,105
Commonwealth Coordinate Care (CCC):	6
In PACE Program <sup>4</sup> :	8
Dually Eligible Medicare Enrollees <sup>5</sup> :	1,050
In Nursing Facility <sup>6</sup> :	58
In Home/Community-based Waiver <sup>7</sup> :	228
In Money Follows the Person Program (MFP):	0
Total Costs for All recipients <sup>8</sup> :	\$28,762,789



Covered Population <sup>9</sup>	Number	Percent <sup>10</sup>
Adults	518	7%
Aged	745	11%
Blind and Disabled	527	7%
Children	4,223	60%
Other	811	11%
SMI GAP	16	0%
Pregnant women	273	4%

Age Group <sup>15</sup>	Number	Percent <sup>10</sup>
0-20 years	4,399	62%
21-64 years	1,754	25%
65+ years	944	13%
85+ years	188	3%

Service Categories	Total cost	Recipients <sup>11</sup>
Acute Care	\$3,765,123	1,254
Behavioral Health	\$1,402,346	246
Dental	\$197,295	2,405
Long Term Care <sup>12</sup>	\$7,712,536	259
MCO Payments <sup>13</sup>	\$11,466,838	5,054
Pharmacy	\$226,629	659
Primary Care <sup>14</sup>	\$3,992,021	2,296

<b>Medallion 3 Plans Operating in State</b> <sup>16</sup>		
Anthem		
INTotal Health		

#### **Most Utilized Hospitals**

**INOVA Fairfax Hospital** 

Fair Oaks Hospital

Columbia Reston Hospital Center

Loudoun Memorial Hospital

**Dominion Hospital** 

#### **Most Utilized Nursing Facilities**

Cameron Glen Health and Rehabilitation Center

Commonwealth Health and Rehabilitation Center

Leewood Healthcare Center

Cherrydale Health and Rehabilitation Center

Iliff Nursing and Rehabilitation Center

<sup>&</sup>lt;sup>1</sup> This data is deemed reliable, however, due to the transient nature of the population and exacting geographic boundaries of the districts, there may be some variation in the data.

<sup>&</sup>lt;sup>2</sup> Figures based on all enrollees with a valid Virginia zip code; individuals enrolled under a temporary detention order are not included

<sup>&</sup>lt;sup>3</sup> Fee-for-Service includes individuals enrolled in adult care residences

<sup>&</sup>lt;sup>4</sup> Individuals are mutually exclusive between FFS, CCC, PACE or MCO categories

<sup>&</sup>lt;sup>5</sup> Based on any Medicare insurance, Part A, Part B or Parts A and B; individuals may be included in FFS, CCC or PACE counts

<sup>&</sup>lt;sup>6</sup> Includes skilled nursing facilities and intermediate care facilities; individuals included in FFS or CCC counts

<sup>&</sup>lt;sup>7</sup> Individuals in waivers may be included in FFS, CCC or MCO counts

<sup>&</sup>lt;sup>8</sup> Excludes transportation and other per member per month costs

<sup>&</sup>lt;sup>9</sup> Full coverage groups may include emergency (i.e., short term) Medicaid enrollees; **Adults** include adults in low- income families with children categories, former foster care and adult refugees; **Children** does not include children in blind, disabled, or pregnant women categories; **Other** includes individuals enrolled in limited benefit categories such as family planning services, the SMI GAP program and certain Medicare beneficiaries; **SMI Gap** is a sub-category of **Other** 

<sup>&</sup>lt;sup>10</sup> Numbers may not add up to 100% due to rounding

<sup>11</sup> Recipients are unduplicated within each category but may be duplicated between categories

<sup>&</sup>lt;sup>12</sup> Includes skilled nursing facilities, intermediate care facilities, home health, consumer directed services and assessments

<sup>&</sup>lt;sup>13</sup> Includes capitation payments to plans

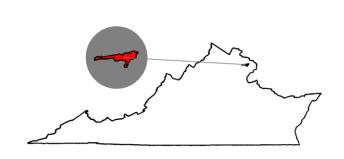
<sup>&</sup>lt;sup>14</sup> Includes laboratory, x-ray, physician and other practitioner claims

<sup>&</sup>lt;sup>15</sup> Age 85+ is a subset of the 65+ category

<sup>&</sup>lt;sup>16</sup>Does not include health plans participating in the CCC program: Humana, Virginia Premier Health Plan and Anthem

#### Medicaid At-A-Glance<sup>1</sup> January 2016 – House District 37 Comprised of all of the City of Fairfax; and part of Fairfax County (SFY 2015 Data Below)

<b>Total District Population (2010):</b>	80,255
Medicaid/FAMIS Population <sup>2</sup> :	7,681
Population with Medicaid or FAMIS:	10%
Enrolled Fee-for-Service (FFS) <sup>3</sup> :	2,274
Enrolled Managed Care Organization (MCO):	5,390
Commonwealth Coordinate Care (CCC):	6
In PACE Program <sup>4</sup> :	11
Dually Eligible Medicare Enrollees <sup>5</sup> :	1,159
In Nursing Facility <sup>6</sup> :	218
In Home/Community-based Waiver <sup>7</sup> :	312
In Money Follows the Person Program (MFP):	3
Total Costs for All recipients <sup>8</sup> :	\$43,153,885



Covered Population <sup>9</sup>	Number	Percent <sup>10</sup>
Adults	510	7%
Aged	831	11%
<b>Blind and Disabled</b>	646	8%
Children	4,563	59%
Other	855	11%
SMI GAP	11	0%
Pregnant women	276	4%

<u> </u>		
Age Group <sup>15</sup>	Number	Percent <sup>10</sup>
0-20 years	4,754	62%
21-64 years	1,914	25%
65+ years	1,013	13%
85+ years	231	3%

Service Categories	Total cost	Recipients <sup>11</sup>
<b>Acute Care</b>	\$5,374,235	1,353
Behavioral Health	\$1,285,441	240
Dental	\$228,404	2,721
Long Term Care <sup>12</sup>	\$14,146,857	449
MCO Payments <sup>13</sup>	\$12,351,026	5,559
Pharmacy	\$372,173	1,049
Primary Care <sup>14</sup>	\$9,395,750	2,575

Medallion 3 Plans Operating in State <sup>16</sup>		
Anthem		
INTotal Health		

#### **Most Utilized Hospitals**

**INOVA Fairfax Hospital** 

Fair Oaks Hospital

Novant Health Prince William Medical Center

Virginia Hospital Center Arlington

Mount Vernon Hospital

#### **Most Utilized Nursing Facilities**

Fairfax Nursing Center, Inc.

Commonwealth Health and Rehabilitation Center

Potomac Center Genesis Eldercare

Sleepy Hollow Manor

Birmingham Green

<sup>&</sup>lt;sup>1</sup> This data is deemed reliable, however, due to the transient nature of the population and exacting geographic boundaries of the districts, there may be some variation in the data.

<sup>&</sup>lt;sup>2</sup> Figures based on all enrollees with a valid Virginia zip code; individuals enrolled under a temporary detention order are not included

<sup>&</sup>lt;sup>3</sup> Fee-for-Service includes individuals enrolled in adult care residences

<sup>&</sup>lt;sup>4</sup> Individuals are mutually exclusive between FFS, CCC, PACE or MCO categories

<sup>&</sup>lt;sup>5</sup> Based on any Medicare insurance, Part A, Part B or Parts A and B; individuals may be included in FFS, CCC or PACE counts

<sup>&</sup>lt;sup>6</sup> Includes skilled nursing facilities and intermediate care facilities; individuals included in FFS or CCC counts

<sup>&</sup>lt;sup>7</sup> Individuals in waivers may be included in FFS, CCC or MCO counts

<sup>&</sup>lt;sup>8</sup> Excludes transportation and other per member per month costs

<sup>&</sup>lt;sup>9</sup> Full coverage groups may include emergency (i.e., short term) Medicaid enrollees; **Adults** include adults in low- income families with children categories, former foster care and adult refugees; **Children** does not include children in blind, disabled, or pregnant women categories; **Other** includes individuals enrolled in limited benefit categories such as family planning services, the SMI GAP program and certain Medicare beneficiaries; **SMI Gap** is a sub-category of **Other** 

<sup>10</sup> Numbers may not add up to 100% due to rounding

<sup>&</sup>lt;sup>11</sup> Recipients are unduplicated within each category but may be duplicated between categories

<sup>&</sup>lt;sup>12</sup> Includes skilled nursing facilities, intermediate care facilities, home health, consumer directed services and assessments

<sup>&</sup>lt;sup>13</sup> Includes capitation payments to plans

<sup>&</sup>lt;sup>14</sup> Includes laboratory, x-ray, physician and other practitioner claims

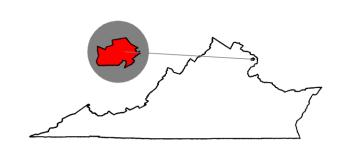
<sup>&</sup>lt;sup>15</sup> Age 85+ is a subset of the 65+ category

<sup>&</sup>lt;sup>16</sup>Does not include health plans participating in the CCC program: Humana, Virginia Premier Health Plan and Anthem

Comprised of part of Fairfax County

(SFY 2015 Data Below)

Total District Population (2010): Medicaid/FAMIS Population <sup>2</sup> :	80,758 15,654
Population with Medicaid or FAMIS:	19%
Enrolled Fee-for-Service (FFS) <sup>3</sup> :	3,602
Enrolled Managed Care Organization (MCO):	12,035
Commonwealth Coordinate Care (CCC):	13
In PACE Program <sup>4</sup> :	4
Dually Eligible Medicare Enrollees <sup>5</sup> :	1,575
In Nursing Facility <sup>6</sup> :	188
In Home/Community-based Waiver <sup>7</sup> :	471
In Money Follows the Person Program (MFP):	0
Total Costs for All recipients <sup>8</sup> :	\$66,331,225



Covered Population <sup>9</sup>	Number	Percent <sup>10</sup>
Adults	684	4%
Aged	1,145	7%
Blind and Disabled	808	5%
Children	10,879	70%
Other	1,377	9%
SMI GAP	4	0%
Pregnant women	761	5%

Age Group <sup>15</sup>	Number	Percent <sup>10</sup>
0-20 years	11,193	72%
21-64 years	3,020	19%
65+ years	1,441	9%
85+ years	305	2%

Service Categories	Total cost	Recipients <sup>11</sup>
Acute Care	\$9,071,070	2,831
Behavioral Health	\$1,992,556	327
Dental	\$227,182	6,816
Long Term Care <sup>12</sup>	\$18,926,451	634
MCO Payments <sup>13</sup>	\$23,687,032	12,516
Pharmacy	\$456,267	1,722
Primary Care <sup>14</sup>	\$11,970,666	5,354

<b>Medallion 3 Plans Operating in State</b> 16		
Anthem		
INTotal Health		

#### **Most Utilized Hospitals**

**INOVA Fairfax Hospital** 

INOVA Alexandria Hospital

Virginia Hospital Center Arlington

Mount Vernon Hospital

Northern Virginia Mental Health Institute

#### **Most Utilized Nursing Facilities**

Sleepy Hollow Manor

Leewood Healthcare Center

Woodbine Rehabilitation Health Center, LLC

Community Residences, Inc. Park Road

Envoy of Alexandria, LLC

<sup>&</sup>lt;sup>1</sup> This data is deemed reliable, however, due to the transient nature of the population and exacting geographic boundaries of the districts, there may be some variation in the data.

<sup>&</sup>lt;sup>2</sup> Figures based on all enrollees with a valid Virginia zip code; individuals enrolled under a temporary detention order are not included

<sup>&</sup>lt;sup>3</sup> Fee-for-Service includes individuals enrolled in adult care residences

<sup>&</sup>lt;sup>4</sup> Individuals are mutually exclusive between FFS, CCC, PACE or MCO categories

<sup>&</sup>lt;sup>5</sup> Based on any Medicare insurance, Part A, Part B or Parts A and B; individuals may be included in FFS, CCC or PACE counts

<sup>&</sup>lt;sup>6</sup> Includes skilled nursing facilities and intermediate care facilities; individuals included in FFS or CCC counts

<sup>&</sup>lt;sup>7</sup> Individuals in waivers may be included in FFS, CCC or MCO counts

<sup>&</sup>lt;sup>8</sup> Excludes transportation and other per member per month costs

<sup>&</sup>lt;sup>9</sup> Full coverage groups may include emergency (i.e., short term) Medicaid enrollees; **Adults** include adults in low- income families with children categories, former foster care and adult refugees; **Children** does not include children in blind, disabled, or pregnant women categories; **Other** includes individuals enrolled in limited benefit categories such as family planning services, the SMI GAP program and certain Medicare beneficiaries; **SMI Gap** is a sub-category of **Other** 

Numbers may not add up to 100% due to rounding
11 Recipients are unduplicated within each category but may be duplicated between categories

<sup>&</sup>lt;sup>12</sup> Includes skilled nursing facilities, intermediate care facilities, home health, consumer directed services and assessments

<sup>&</sup>lt;sup>13</sup> Includes capitation payments to plans

<sup>&</sup>lt;sup>14</sup> Includes laboratory, x-ray, physician and other practitioner claims

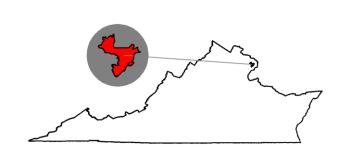
<sup>&</sup>lt;sup>15</sup> Age 85+ is a subset of the 65+ category

<sup>&</sup>lt;sup>16</sup>Does not include health plans participating in the CCC program: Humana, Virginia Premier Health Plan and Anthem

Comprised of part of Fairfax County

(SFY 2015 Data Below)

Total District Population (2010):	80,710
Medicaid/FAMIS Population <sup>2</sup> :	11,465
Population with Medicaid or FAMIS:	14%
Enrolled Fee-for-Service (FFS) <sup>3</sup> :	2,792
Enrolled Managed Care Organization (MCO):	8,655
Commonwealth Coordinate Care (CCC):	11
In PACE Program <sup>4</sup> :	7
Dually Eligible Medicare Enrollees <sup>5</sup> :	1,266
In Nursing Facility <sup>6</sup> :	134
In Home/Community-based Waiver <sup>7</sup> :	363
In Money Follows the Person Program (MFP):	1
Total Costs for All recipients <sup>8</sup> :	\$49,967,011



Covered Population <sup>9</sup>	Number	Percent <sup>10</sup>
Adults	596	5%
Aged	868	8%
Blind and Disabled	750	7%
Children	7,587	66%
Other	1,199	10%
SMI GAP	11	0%
Pregnant women	465	4%

Acute Care	\$6,591,056	1,756
Behavioral Health	\$1,582,890	259
Dental	\$241,787	4,612
Long Term Care <sup>12</sup>	\$13,107,983	424
MCO Payments <sup>13</sup>	\$17,853,257	8,704
Pharmacy	\$739,846	1,155
Primary Care <sup>14</sup>	\$9,850,192	3,513
		16

Age Group <sup>15</sup>	Number	Percent <sup>10</sup>
0-20 years	7,887	69%
21-64 years	2,418	21%
65+ years	1,160	10%
85+ years	249	2%

Medallion 3 Plans Operating in State <sup>16</sup>		
Anthem		
INTotal Health		

Most	Utiliz	zed H	losp	itals

**INOVA Fairfax Hospital** 

INOVA Alexandria Hospital

**Dominion Hospital** 

Fair Oaks Hospital

Mount Vernon Hospital

Most	<b>Utilized</b>	N	Jurging	R	'acil	H	ies
TATOR	Cumzcu	23	<u> </u>	ш	acı	ш	

Leewood Healthcare Center

Cri Queen Elizabeth ICF

Service Categories

Envoy of Alexandria, LLC

Greenspring Village, Inc.

Woodbine Rehabilitation Health Center, LLC

<sup>&</sup>lt;sup>1</sup> This data is deemed reliable, however, due to the transient nature of the population and exacting geographic boundaries of the districts, there may be some variation in the data.

<sup>&</sup>lt;sup>2</sup> Figures based on all enrollees with a valid Virginia zip code; individuals enrolled under a temporary detention order are not included

<sup>&</sup>lt;sup>3</sup> Fee-for-Service includes individuals enrolled in adult care residences

<sup>&</sup>lt;sup>4</sup> Individuals are mutually exclusive between FFS, CCC, PACE or MCO categories

<sup>&</sup>lt;sup>5</sup> Based on any Medicare insurance, Part A, Part B or Parts A and B; individuals may be included in FFS, CCC or PACE counts

<sup>&</sup>lt;sup>6</sup> Includes skilled nursing facilities and intermediate care facilities; individuals included in FFS or CCC counts

<sup>&</sup>lt;sup>7</sup> Individuals in waivers may be included in FFS, CCC or MCO counts

<sup>&</sup>lt;sup>8</sup> Excludes transportation and other per member per month costs

<sup>&</sup>lt;sup>9</sup> Full coverage groups may include emergency (i.e., short term) Medicaid enrollees; Adults include adults in low- income families with children categories, former foster care and adult refugees; Children does not include children in blind, disabled, or pregnant women categories; Other includes individuals enrolled in limited benefit categories such as family planning services, the SMI GAP program and certain Medicare beneficiaries; SMI Gap is a sub-category of Other <sup>10</sup> Numbers may not add up to 100% due to rounding

<sup>11</sup> Recipients are unduplicated within each category but may be duplicated between categories

<sup>&</sup>lt;sup>12</sup> Includes skilled nursing facilities, intermediate care facilities, home health, consumer directed services and assessments

<sup>&</sup>lt;sup>13</sup> Includes capitation payments to plans

<sup>&</sup>lt;sup>14</sup> Includes laboratory, x-ray, physician and other practitioner claims

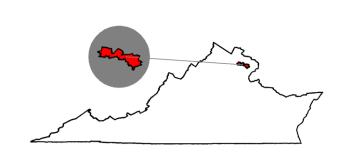
<sup>&</sup>lt;sup>15</sup> Age 85+ is a subset of the 65+ category

<sup>&</sup>lt;sup>16</sup>Does not include health plans participating in the CCC program: Humana, Virginia Premier Health Plan and Anthem

# Medicaid At-A-Glance<sup>1</sup> January 2016 – House District 40 Comprised of part of Fairfax and Prince William Counties

(SFY 2015 Data Below)

<b>Total District Population (2010):</b>	80,729
<b>Medicaid/FAMIS Population<sup>2</sup>:</b>	5,465
Population with Medicaid or FAMIS:	<b>7%</b>
Enrolled Fee-for-Service (FFS) <sup>3</sup> :	1,548
Enrolled Managed Care Organization (MCO):	3,878
Commonwealth Coordinate Care (CCC):	38
In PACE Program <sup>4</sup> :	1
Dually Eligible Medicare Enrollees <sup>5</sup> :	696
In Nursing Facility <sup>6</sup> :	20
In Home/Community-based Waiver <sup>7</sup> :	249
In Money Follows the Person Program (MFP):	0
Total Costs for All recipients <sup>8</sup> :	\$21,854,227



Covered Population <sup>9</sup>	Number	Percent <sup>10</sup>
Adults	420	8%
Aged	493	9%
Blind and Disabled	434	8%
Children	3,288	60%
Other	659	12%
SMI GAP	7	0%
Pregnant women	171	3%

Acute Care	\$1,979,941	703
Behavioral Health	\$1,349,776	148
Dental	\$138,221	1,831
Long Term Care <sup>12</sup>	\$3,719,522	174
MCO Payments <sup>13</sup>	\$8,638,743	3,885
Pharmacy	\$189,721	542
Primary Care <sup>14</sup>	\$5,838,303	1,613
Medallion 3 Plans Operating in State <sup>16</sup>		

<u> </u>		
Age Group <sup>15</sup>	Number	Percent <sup>10</sup>
0-20 years	3,478	64%
21-64 years	1,344	25%
65+ years	643	12%
85+ years	120	2%

Medallion 3 Plans Operating in State <sup>10</sup>
Anthem
INTotal Health

#### **Most Utilized Hospitals**

**INOVA Fairfax Hospital** 

Fair Oaks Hospital

Columbia Reston Hospital Center

**Dominion Hospital** 

Mount Vernon Hospital

#### **Most Utilized Nursing Facilities**

Gainesville Health and Rehabilitation

Avante At Waynesboro

Birmingham Green

Cameron Glen Health and Rehabilitation Center

Commonwealth Health and Rehabilitation Center

<sup>&</sup>lt;sup>1</sup> This data is deemed reliable, however, due to the transient nature of the population and exacting geographic boundaries of the districts, there may be some variation in the data.

<sup>&</sup>lt;sup>2</sup> Figures based on all enrollees with a valid Virginia zip code; individuals enrolled under a temporary detention order are not included

<sup>&</sup>lt;sup>3</sup> Fee-for-Service includes individuals enrolled in adult care residences

<sup>&</sup>lt;sup>4</sup> Individuals are mutually exclusive between FFS, CCC, PACE or MCO categories

<sup>&</sup>lt;sup>5</sup> Based on any Medicare insurance, Part A, Part B or Parts A and B; individuals may be included in FFS, CCC or PACE counts

<sup>&</sup>lt;sup>6</sup> Includes skilled nursing facilities and intermediate care facilities; individuals included in FFS or CCC counts

<sup>&</sup>lt;sup>7</sup> Individuals in waivers may be included in FFS, CCC or MCO counts

<sup>&</sup>lt;sup>8</sup> Excludes transportation and other per member per month costs

Full coverage groups may include emergency (i.e., short term) Medicaid enrollees; **Adults** include adults in low- income families with children categories, former foster care and adult refugees; **Children** does not include children in blind, disabled, or pregnant women categories; **Other** includes individuals enrolled in limited benefit categories such as family planning services, the SMI GAP program and certain Medicare beneficiaries; **SMI Gap** is a sub-category of **Other** 

<sup>10</sup> Numbers may not add up to 100% due to rounding

<sup>11</sup> Recipients are unduplicated within each category but may be duplicated between categories

<sup>&</sup>lt;sup>12</sup> Includes skilled nursing facilities, intermediate care facilities, home health, consumer directed services and assessments

<sup>&</sup>lt;sup>13</sup> Includes capitation payments to plans

<sup>&</sup>lt;sup>14</sup> Includes laboratory, x-ray, physician and other practitioner claims

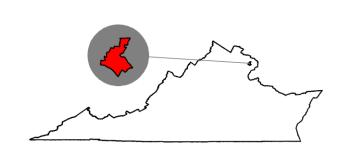
<sup>&</sup>lt;sup>15</sup> Age 85+ is a subset of the 65+ category

<sup>&</sup>lt;sup>16</sup>Does not include health plans participating in the CCC program: Humana, Virginia Premier Health Plan and Anthem

Comprised of part of Fairfax County

(SFY 2015 Data Below)

<b>Total District Population (2010):</b>	80,792
<b>Medicaid/FAMIS Population<sup>2</sup>:</b>	4,645
Population with Medicaid or FAMIS:	6%
Enrolled Fee-for-Service (FFS) <sup>3</sup> :	1,826
Enrolled Managed Care Organization (MCO):	3,376
Commonwealth Coordinate Care (CCC):	7
In PACE Program <sup>4</sup> :	15
Dually Eligible Medicare Enrollees <sup>5</sup> :	1,006
In Nursing Facility <sup>6</sup> :	119
In Home/Community-based Waiver <sup>7</sup> :	339
In Money Follows the Person Program (MFP):	0
Total Costs for All recipients <sup>8</sup> :	\$50,088,080



Covered Population <sup>9</sup>	Number	Percent <sup>10</sup>
Adults	305	6%
Aged	718	14%
Blind and Disabled	530	10%
Children	2,905	56%
Other	629	12%
SMI GAP	5	0%
Pregnant women	137	3%

Acute Care	\$2,700,311	811
Behavioral Health	\$744,481	153
Dental	\$102,747	1,646
Long Term Care <sup>12</sup>	\$29,315,874	400
MCO Payments <sup>13</sup>	\$7,339,272	3,398
Pharmacy	\$411,914	683
Primary Care <sup>14</sup>	\$9,413,480	1,746
Medallion 3 Plans Operating in State <sup>16</sup>		

Age Group <sup>15</sup>	Number	Percent <sup>10</sup>
0-20 years	3,099	59%
21-64 years	1,227	23%
65+ years	898	17%
85+ years	215	4%

Medallion 3 Plans Operating in State <sup>16</sup>	
Anthem	
INTotal Health	

#### **Most Utilized Hospitals**

**INOVA Fairfax Hospital** 

Fair Oaks Hospital

INOVA Alexandria Hospital

**Dominion Hospital** 

Mount Vernon Hospital

3 / /	W T / 010 1	* T	T
N/Oct	111700	THECHO	H'OCILITIAS
TATOST	Uunzeu	TAUL SILLY	<b>Facilities</b>

Burke Health Care Center

The Virginian

Manor Care of Fair Oaks of Fairfax Virginia, LLC

Cherrydale Health and Rehabilitation Center

Fairfax Nursing Center, Inc.

<sup>&</sup>lt;sup>1</sup> This data is deemed reliable, however, due to the transient nature of the population and exacting geographic boundaries of the districts, there may be some variation in the data.

<sup>&</sup>lt;sup>2</sup> Figures based on all enrollees with a valid Virginia zip code; individuals enrolled under a temporary detention order are not included

<sup>&</sup>lt;sup>3</sup> Fee-for-Service includes individuals enrolled in adult care residences

<sup>&</sup>lt;sup>4</sup> Individuals are mutually exclusive between FFS, CCC, PACE or MCO categories

<sup>&</sup>lt;sup>5</sup> Based on any Medicare insurance, Part A, Part B or Parts A and B; individuals may be included in FFS, CCC or PACE counts

<sup>&</sup>lt;sup>6</sup> Includes skilled nursing facilities and intermediate care facilities; individuals included in FFS or CCC counts

<sup>&</sup>lt;sup>7</sup> Individuals in waivers may be included in FFS, CCC or MCO counts

<sup>&</sup>lt;sup>8</sup> Excludes transportation and other per member per month costs

<sup>&</sup>lt;sup>9</sup> Full coverage groups may include emergency (i.e., short term) Medicaid enrollees; Adults include adults in low- income families with children categories, former foster care and adult refugees; Children does not include children in blind, disabled, or pregnant women categories; Other includes individuals enrolled in limited benefit categories such as family planning services, the SMI GAP program and certain Medicare beneficiaries; SMI Gap is a sub-category of Other Numbers may not add up to 100% due to rounding

<sup>11</sup> Recipients are unduplicated within each category but may be duplicated between categories

<sup>&</sup>lt;sup>12</sup> Includes skilled nursing facilities, intermediate care facilities, home health, consumer directed services and assessments

<sup>&</sup>lt;sup>13</sup> Includes capitation payments to plans

<sup>&</sup>lt;sup>14</sup> Includes laboratory, x-ray, physician and other practitioner claims

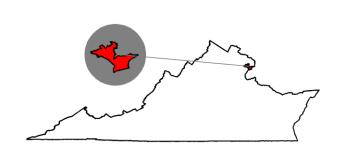
<sup>&</sup>lt;sup>15</sup> Age 85+ is a subset of the 65+ category

<sup>&</sup>lt;sup>16</sup>Does not include health plans participating in the CCC program: Humana, Virginia Premier Health Plan and Anthem

Comprised of part of Fairfax County

(SFY 2015 Data Below)

Total District Population (2010):	79,964
<b>Medicaid/FAMIS Population<sup>2</sup>:</b>	4,628
Population with Medicaid or FAMIS:	6%
Enrolled Fee-for-Service (FFS) <sup>3</sup> :	1,395
Enrolled Managed Care Organization (MCO):	3,220
Commonwealth Coordinate Care (CCC):	5
In PACE Program <sup>4</sup> :	8
Dually Eligible Medicare Enrollees <sup>5</sup> :	574
In Nursing Facility <sup>6</sup> :	15
In Home/Community-based Waiver <sup>7</sup> :	244
In Money Follows the Person Program (MFP):	0
Total Costs for All recipients <sup>8</sup> :	\$21,552,335



Covered Population <sup>9</sup>	Number	Percent <sup>10</sup>
Adults	369	8 %
Aged	422	9%
Blind and Disabled	439	9%
Children	2,660	57%
Other	604	13%
SMI GAP	4	0%
Pregnant women	134	3%

<u> </u>		
Age Group <sup>15</sup>	Number	Percent <sup>10</sup>
0-20 years	2,856	62%
21-64 years	1,233	27%
65+ years	539	12%
85+ years	108	2%

Service Categories	Total cost	Recipients <sup>11</sup>
Acute Care	\$3,374,824	669
Behavioral Health	\$712,784	137
Dental	\$65,625	1,478
Long Term Care <sup>12</sup>	\$3,067,166	186
MCO Payments <sup>13</sup>	\$7,460,418	3,229
Pharmacy	\$179,527	470
Primary Care <sup>14</sup>	\$6,691,990	1,393

Medallion 3 Plans Operating in State <sup>16</sup>		
Anthem		
INTotal Health		

#### **Most Utilized Hospitals**

**INOVA Fairfax Hospital** 

INOVA Alexandria Hospital

Virginia Hospital Center Arlington

Fair Oaks Hospital

**Dominion Hospital** 

#### **Most Utilized Nursing Facilities**

Avante At Lynchburg

Cherrydale Health and Rehabilitation Center

Commonwealth Health and Rehabilitation Center

Leewood Healthcare Center

Manor Care of Alexandria Virginia, LLC

<sup>&</sup>lt;sup>1</sup> This data is deemed reliable, however, due to the transient nature of the population and exacting geographic boundaries of the districts, there may be some variation in the data.

<sup>&</sup>lt;sup>2</sup> Figures based on all enrollees with a valid Virginia zip code; individuals enrolled under a temporary detention order are not included

<sup>&</sup>lt;sup>3</sup> Fee-for-Service includes individuals enrolled in adult care residences

<sup>&</sup>lt;sup>4</sup> Individuals are mutually exclusive between FFS, CCC, PACE or MCO categories

<sup>&</sup>lt;sup>5</sup> Based on any Medicare insurance, Part A, Part B or Parts A and B; individuals may be included in FFS, CCC or PACE counts

<sup>&</sup>lt;sup>6</sup> Includes skilled nursing facilities and intermediate care facilities; individuals included in FFS or CCC counts

<sup>&</sup>lt;sup>7</sup> Individuals in waivers may be included in FFS, CCC or MCO counts

<sup>&</sup>lt;sup>8</sup> Excludes transportation and other per member per month costs

<sup>&</sup>lt;sup>9</sup> Full coverage groups may include emergency (i.e., short term) Medicaid enrollees; **Adults** include adults in low- income families with children categories, former foster care and adult refugees; **Children** does not include children in blind, disabled, or pregnant women categories; **Other** includes individuals enrolled in limited benefit categories such as family planning services, the SMI GAP program and certain Medicare beneficiaries; **SMI Gap** is a sub-category of **Other** 

<sup>10</sup> Numbers may not add up to 100% due to rounding

<sup>&</sup>lt;sup>11</sup> Recipients are unduplicated within each category but may be duplicated between categories

<sup>&</sup>lt;sup>12</sup> Includes skilled nursing facilities, intermediate care facilities, home health, consumer directed services and assessments

<sup>&</sup>lt;sup>13</sup> Includes capitation payments to plans

<sup>&</sup>lt;sup>14</sup> Includes laboratory, x-ray, physician and other practitioner claims

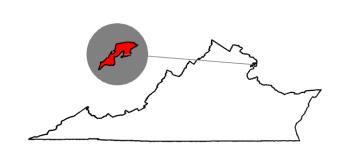
<sup>&</sup>lt;sup>15</sup> Age 85+ is a subset of the 65+ category

<sup>&</sup>lt;sup>16</sup>Does not include health plans participating in the CCC program: Humana, Virginia Premier Health Plan and Anthem

Comprised of part of Fairfax County

(SFY 2015 Data Below)

<b>Total District Population (2010):</b>	80,750
<b>Medicaid/FAMIS Population<sup>2</sup>:</b>	7,760
<b>Population with Medicaid or FAMIS:</b>	10%
Enrolled Fee-for-Service (FFS) <sup>3</sup> :	1,863
Enrolled Managed Care Organization (MCO):	5,884
Commonwealth Coordinate Care (CCC):	9
In PACE Program <sup>4</sup> :	4
Dually Eligible Medicare Enrollees <sup>5</sup> :	664
In Nursing Facility <sup>6</sup> :	22
In Home/Community-based Waiver <sup>7</sup> :	229
In Money Follows the Person Program (MFP):	1
Total Costs for All recipients <sup>8</sup> :	\$27,189,751



Covered Population9	Number	Percent <sup>10</sup>
Adults	538	7%
Aged	445	6%
Blind and Disabled	582	8%
Children	4,991	64%
Other	943	12%
SMI GAP	9	0%
Pregnant women	261	3%

1 regnant women	201	370
Age Group <sup>15</sup>	Number	Percent <sup>10</sup>
0-20 years	5,220	67%
21-64 years	1,941	25%
65+ years	599	8%
85+ years	98	1%

Service Categories	Total cost	Recipients <sup>11</sup>
Acute Care	\$3,437,570	1,028
Behavioral Health	\$1,219,883	193
Dental	\$151,414	2,825
Long Term Care <sup>12</sup>	\$4,108,116	191
MCO Payments <sup>13</sup>	\$12,666,984	5,816
Pharmacy	\$300,577	662
Primary Care <sup>14</sup>	\$5,305,208	2,070

<b>Medallion 3 Plans Operating in State</b> 16		
Anthem		
INTotal Health		

#### **Most Utilized Hospitals**

**INOVA Fairfax Hospital** 

INOVA Alexandria Hospital

Mount Vernon Hospital

Virginia Hospital Center Arlington

**Dominion Hospital** 

#### **Most Utilized Nursing Facilities**

Leewood Healthcare Center

Potomac Center Genesis Eldercare

Sleepy Hollow Manor

Cherrydale Health and Rehabilitation Center

Commonwealth Health and Rehabilitation Center

<sup>&</sup>lt;sup>1</sup> This data is deemed reliable, however, due to the transient nature of the population and exacting geographic boundaries of the districts, there may be some variation in the data.

<sup>&</sup>lt;sup>2</sup> Figures based on all enrollees with a valid Virginia zip code; individuals enrolled under a temporary detention order are not included

<sup>&</sup>lt;sup>3</sup> Fee-for-Service includes individuals enrolled in adult care residences

<sup>&</sup>lt;sup>4</sup> Individuals are mutually exclusive between FFS, CCC, PACE or MCO categories

<sup>&</sup>lt;sup>5</sup> Based on any Medicare insurance, Part A, Part B or Parts A and B; individuals may be included in FFS, CCC or PACE counts

<sup>&</sup>lt;sup>6</sup> Includes skilled nursing facilities and intermediate care facilities; individuals included in FFS or CCC counts

<sup>&</sup>lt;sup>7</sup> Individuals in waivers may be included in FFS, CCC or MCO counts

<sup>&</sup>lt;sup>8</sup> Excludes transportation and other per member per month costs

<sup>&</sup>lt;sup>9</sup> Full coverage groups may include emergency (i.e., short term) Medicaid enrollees; **Adults** include adults in low- income families with children categories, former foster care and adult refugees; **Children** does not include children in blind, disabled, or pregnant women categories; **Other** includes individuals enrolled in limited benefit categories such as family planning services, the SMI GAP program and certain Medicare beneficiaries; **SMI Gap** is a sub-category of **Other** 

Numbers may not add up to 100% due to rounding
11 Recipients are unduplicated within each category but may be duplicated between categories

<sup>&</sup>lt;sup>12</sup> Includes skilled nursing facilities, intermediate care facilities, home health, consumer directed services and assessments

<sup>&</sup>lt;sup>13</sup> Includes capitation payments to plans

<sup>&</sup>lt;sup>14</sup> Includes laboratory, x-ray, physician and other practitioner claims

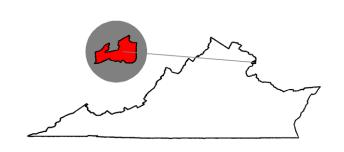
<sup>&</sup>lt;sup>15</sup> Age 85+ is a subset of the 65+ category

<sup>&</sup>lt;sup>16</sup>Does not include health plans participating in the CCC program: Humana, Virginia Premier Health Plan and Anthem

Comprised of part of Fairfax County

(SFY 2015 Data Below)

<b>Total District Population (2010):</b>	80,796
Medicaid/FAMIS Population <sup>2</sup> :	14,665
Population with Medicaid or FAMIS:	18%
Enrolled Fee-for-Service (FFS) <sup>3</sup> :	2,960
Enrolled Managed Care Organization (MCO):	11,683
Commonwealth Coordinate Care (CCC):	9
In PACE Program <sup>4</sup> :	13
Dually Eligible Medicare Enrollees <sup>5</sup> :	1,094
In Nursing Facility <sup>6</sup> :	116
In Home/Community-based Waiver <sup>7</sup> :	238
In Money Follows the Person Program (MFP):	0
Total Costs for All recipients <sup>8</sup> :	\$50,246,295



Covered Population <sup>9</sup>	Number	Percent <sup>10</sup>
Adults	867	6%
Aged	493	3%
Blind and Disabled	1,016	7%
Children	10,170	69%
Other	1,502	10%
SMI GAP	5	0%
Pregnant women	617	4%

<u> </u>		
Age Group <sup>15</sup>	Number	Percent <sup>10</sup>
0-20 years	10,513	72%
21-64 years	3,402	23%
65+ years	750	5%
85+ years	133	1%

Service Categories	Total cost	Recipients <sup>11</sup>
Acute Care	\$6,554,908	2,271
Behavioral Health	\$3,290,055	468
Dental	\$235,913	5,598
Long Term Care <sup>12</sup>	\$7,103,328	287
MCO Payments <sup>13</sup>	\$24,781,300	11,499
Pharmacy	\$368,360	1,282
Primary Care <sup>14</sup>	\$7,912,430	3,972

<b>Medallion 3 Plans Operating in State</b> <sup>16</sup>		
Anthem		
INTotal Health		

#### **Most Utilized Hospitals**

**INOVA Fairfax Hospital** 

INOVA Alexandria Hospital

Mount Vernon Hospital

Virginia Hospital Center Arlington

Fair Oaks Hospital

#### **Most Utilized Nursing Facilities**

Manor Care of Alexandria Virginia, LLC

Mount Vernon Nursing Center

Woodbine Rehabilitation Health Center, LLC

Envoy of Alexandria, LLC

Cherrydale Health and Rehabilitation Center

<sup>&</sup>lt;sup>1</sup> This data is deemed reliable, however, due to the transient nature of the population and exacting geographic boundaries of the districts, there may be some variation in the data.

<sup>&</sup>lt;sup>2</sup> Figures based on all enrollees with a valid Virginia zip code; individuals enrolled under a temporary detention order are not included

<sup>&</sup>lt;sup>3</sup> Fee-for-Service includes individuals enrolled in adult care residences

<sup>&</sup>lt;sup>4</sup> Individuals are mutually exclusive between FFS, CCC, PACE or MCO categories

<sup>&</sup>lt;sup>5</sup> Based on any Medicare insurance, Part A, Part B or Parts A and B; individuals may be included in FFS, CCC or PACE counts

<sup>&</sup>lt;sup>6</sup> Includes skilled nursing facilities and intermediate care facilities; individuals included in FFS or CCC counts

<sup>&</sup>lt;sup>7</sup> Individuals in waivers may be included in FFS, CCC or MCO counts

<sup>&</sup>lt;sup>8</sup> Excludes transportation and other per member per month costs

<sup>&</sup>lt;sup>9</sup> Full coverage groups may include emergency (i.e., short term) Medicaid enrollees; **Adults** include adults in low- income families with children categories, former foster care and adult refugees; **Children** does not include children in blind, disabled, or pregnant women categories; **Other** includes individuals enrolled in limited benefit categories such as family planning services, the SMI GAP program and certain Medicare beneficiaries; **SMI Gap** is a sub-category of **Other** 

Numbers may not add up to 100% due to rounding
 Recipients are unduplicated within each category but may be duplicated between categories

<sup>&</sup>lt;sup>12</sup> Includes skilled nursing facilities, intermediate care facilities, home health, consumer directed services and assessments

<sup>&</sup>lt;sup>13</sup> Includes capitation payments to plans

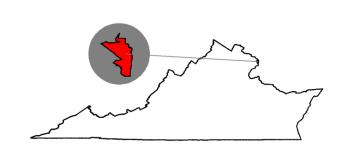
<sup>&</sup>lt;sup>14</sup> Includes laboratory, x-ray, physician and other practitioner claims

<sup>&</sup>lt;sup>15</sup> Age 85+ is a subset of the 65+ category

<sup>&</sup>lt;sup>16</sup>Does not include health plans participating in the CCC program: Humana, Virginia Premier Health Plan and Anthem

Comprised of part of the City of Alexandria; and part of Arlington and Fairfax Counties (SFY 2015 Data Below)

<b>Total District Population (2010):</b>	80,240
Medicaid/FAMIS Population <sup>2</sup> :	7,043
Population with Medicaid or FAMIS:	9%
Enrolled Fee-for-Service (FFS) <sup>3</sup> :	1,989
Enrolled Managed Care Organization (MCO):	5,023
Commonwealth Coordinate Care (CCC):	29
In PACE Program <sup>4</sup> :	2
Dually Eligible Medicare Enrollees <sup>5</sup> :	896
In Nursing Facility <sup>6</sup> :	282
In Home/Community-based Waiver <sup>7</sup> :	187
In Money Follows the Person Program (MFP):	0
Total Costs for All recipients <sup>8</sup> :	\$42,152,160



**Total cost** 

\$5,192,245

\$2,897,768

\$98,896

1,366

2.308

337

Covered Population <sup>9</sup>	Number	Percent <sup>10</sup>
Adults	464	7%
Aged	429	6%
Blind and Disabled	738	10%
Children	4,255	60%
Other	884	13%
SMI GAP	15	0%
Pregnant women	273	4%

Dillia alla Dibabica	750	1070	Delitur	Ψ,0,0,0	2,500
Children	4,255	60%	Long Term Care <sup>12</sup>	\$16,405,043	414
Other	884	13%	MCO Payments <sup>13</sup>	\$12,122,707	5,005
SMI GAP	15	0%	Pharmacy	\$444,402	741
Pregnant women	273	4%	Primary Care <sup>14</sup>	\$4,991,098	2,269
Age Group <sup>15</sup>	Number	Percent <sup>10</sup>	Medallion 3 Plans	s Operating in Sta	ate <sup>16</sup>
0-20 years	4,430	63%	Anthem		
21-64 years	1,948	28%	INTotal Health		

Age Group	Number	Percent
0-20 years	4,430	63%
21-64 years	1,948	28%
65+ years	665	9%
85+ years	119	2%

	Most	Utilized	Nursing	<b>Facilities</b>
--	------	----------	---------	-------------------

Woodbine Rehabilitation Health Center, LLC

Envoy of Alexandria, LLC

**Service Categories** 

**Behavioral Health** 

**Acute Care** 

**Dental** 

Cherrydale Health and Rehabilitation Center

Fountains Washington House, LLC

Manor Care of Alexandria Virginia, LLC

### Most Utilized Hospitals

INOVA Alexandria Hospital

**INOVA Fairfax Hospital** 

Virginia Hospital Center Arlington

Mount Vernon Hospital

Poplar Springs Hospital

<sup>1</sup> This data is deemed reliable, however, due to the transient nature of the population and exacting geographic boundaries of the districts, there may be some variation in the data.

<sup>&</sup>lt;sup>2</sup> Figures based on all enrollees with a valid Virginia zip code; individuals enrolled under a temporary detention order are not included

<sup>&</sup>lt;sup>3</sup> Fee-for-Service includes individuals enrolled in adult care residences

<sup>&</sup>lt;sup>4</sup> Individuals are mutually exclusive between FFS, CCC, PACE or MCO categories

<sup>&</sup>lt;sup>5</sup> Based on any Medicare insurance, Part A, Part B or Parts A and B; individuals may be included in FFS, CCC or PACE counts

<sup>&</sup>lt;sup>6</sup> Includes skilled nursing facilities and intermediate care facilities; individuals included in FFS or CCC counts

<sup>&</sup>lt;sup>7</sup> Individuals in waivers may be included in FFS, CCC or MCO counts

<sup>&</sup>lt;sup>8</sup> Excludes transportation and other per member per month costs

<sup>&</sup>lt;sup>9</sup> Full coverage groups may include emergency (i.e., short term) Medicaid enrollees; **Adults** include adults in low- income families with children categories, former foster care and adult refugees; **Children** does not include children in blind, disabled, or pregnant women categories; **Other** includes individuals enrolled in limited benefit categories such as family planning services, the SMI GAP program and certain Medicare beneficiaries; **SMI Gap** is a sub-category of **Other** 

Numbers may not add up to 100% due to rounding
11 Recipients are unduplicated within each category but may be duplicated between categories

<sup>&</sup>lt;sup>12</sup> Includes skilled nursing facilities, intermediate care facilities, home health, consumer directed services and assessments

<sup>&</sup>lt;sup>13</sup> Includes capitation payments to plans

<sup>&</sup>lt;sup>14</sup> Includes laboratory, x-ray, physician and other practitioner claims

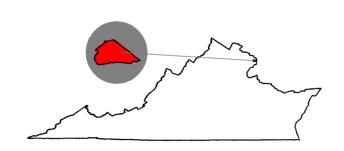
<sup>&</sup>lt;sup>15</sup> Age 85+ is a subset of the 65+ category

<sup>&</sup>lt;sup>16</sup>Does not include health plans participating in the CCC program: Humana, Virginia Premier Health Plan and Anthem

Comprised of part of the City of Alexandria (SFY 2015 Data Below)

\$43,425,553

**Total District Population (2010):** 80.333 **Medicaid/FAMIS Population<sup>2</sup>:** 11,437 **Population with Medicaid or FAMIS:** 14% Enrolled Fee-for-Service (FFS)<sup>3</sup>: 2,688 Enrolled Managed Care Organization (MCO): 8,719 Commonwealth Coordinate Care (CCC): 29 In PACE Program<sup>4</sup>: 1 Dually Eligible Medicare Enrollees<sup>5</sup>: 1.140 In Nursing Facility<sup>6</sup>: 59 In Home/Community-based Waiver<sup>7</sup>: 383



Covered Population9	Number	Percent <sup>10</sup>
Adults	1,072	9%
Aged	684	6%
Blind and Disabled	688	6%
Children	7,177	63%
Other	1,246	11%
SMI GAP	23	0%
Pregnant women	570	5%

In Money Follows the Person Program (MFP):

Total Costs for All recipients<sup>8</sup>:

9		
Age Group <sup>15</sup>	Number	Percent <sup>10</sup>
0-20 years	7,378	65%
21-64 years	3,123	27%
65+ years	936	8%
85+ years	191	2%

Service Categories	Total cost	Recipients <sup>11</sup>
Acute Care	\$5,008,121	1,813
Behavioral Health	\$1,785,542	281
Dental	\$184,599	3,729
Long Term Care <sup>12</sup>	\$9,879,356	352
MCO Payments <sup>13</sup>	\$19,012,755	8,279
Pharmacy	\$266,827	1,032
Primary Care <sup>14</sup>	\$7,288,352	3,456

Medallion 3 Plans Operating in State <sup>16</sup>		
Anthem		
INTotal Health		

3 AT 4	T T				
N/LOCT		17700	OC	n to	C
Most	ш	III MELL	II UM		Ю.

INOVA Alexandria Hospital

**INOVA Fairfax Hospital** 

Virginia Hospital Center Arlington

Mount Vernon Hospital

Fair Oaks Hospital

#### **Most Utilized Nursing Facilities**

Woodbine Rehabilitation Health Center, LLC

Cherrydale Health and Rehabilitation Center

Envoy of Alexandria, LLC

Fountains Washington House, LLC

Sleepy Hollow Manor

<sup>&</sup>lt;sup>1</sup> This data is deemed reliable, however, due to the transient nature of the population and exacting geographic boundaries of the districts, there may be some variation in the data.

<sup>&</sup>lt;sup>2</sup> Figures based on all enrollees with a valid Virginia zip code; individuals enrolled under a temporary detention order are not included

<sup>&</sup>lt;sup>3</sup> Fee-for-Service includes individuals enrolled in adult care residences

<sup>&</sup>lt;sup>4</sup> Individuals are mutually exclusive between FFS, CCC, PACE or MCO categories

<sup>&</sup>lt;sup>5</sup> Based on any Medicare insurance, Part A, Part B or Parts A and B; individuals may be included in FFS, CCC or PACE counts

<sup>&</sup>lt;sup>6</sup> Includes skilled nursing facilities and intermediate care facilities; individuals included in FFS or CCC counts

<sup>&</sup>lt;sup>7</sup> Individuals in waivers may be included in FFS, CCC or MCO counts

<sup>&</sup>lt;sup>8</sup> Excludes transportation and other per member per month costs

<sup>&</sup>lt;sup>9</sup> Full coverage groups may include emergency (i.e., short term) Medicaid enrollees; **Adults** include adults in low- income families with children categories, former foster care and adult refugees; **Children** does not include children in blind, disabled, or pregnant women categories; **Other** includes individuals enrolled in limited benefit categories such as family planning services, the SMI GAP program and certain Medicare beneficiaries; **SMI Gap** is a sub-category of **Other** 

Numbers may not add up to 100% due to rounding
 Recipients are unduplicated within each category but may be duplicated between categories

<sup>&</sup>lt;sup>12</sup> Includes skilled nursing facilities, intermediate care facilities, home health, consumer directed services and assessments

<sup>&</sup>lt;sup>13</sup> Includes capitation payments to plans

<sup>&</sup>lt;sup>14</sup> Includes laboratory, x-ray, physician and other practitioner claims

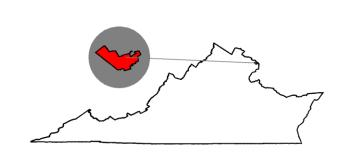
<sup>&</sup>lt;sup>15</sup> Age 85+ is a subset of the 65+ category

<sup>&</sup>lt;sup>16</sup>Does not include health plans participating in the CCC program: Humana, Virginia Premier Health Plan and Anthem

Comprised of part of Arlington County

(SFY 2015 Data Below)

<b>Total District Population (2010):</b>	80,757
<b>Medicaid/FAMIS Population<sup>2</sup>:</b>	5,342
Population with Medicaid or FAMIS:	7%
Enrolled Fee-for-Service (FFS) <sup>3</sup> :	1,921
Enrolled Managed Care Organization (MCO):	3,381
Commonwealth Coordinate Care (CCC):	39
In PACE Program <sup>4</sup> :	1
Dually Eligible Medicare Enrollees <sup>5</sup> :	1,288
In Nursing Facility <sup>6</sup> :	143
In Home/Community-based Waiver <sup>7</sup> :	305
In Money Follows the Person Program (MFP):	1
Total Costs for All recipients <sup>8</sup> :	\$33,384,160



Covered Population <sup>9</sup>	Number	Percent <sup>10</sup>
Adults	227	4%
Aged	714	13%
Blind and Disabled	669	13%
Children	2,861	54%
Other	675	13%
SMI GAP	18	0%
Pregnant women	196	4%

regnant women	170	770
Age Group <sup>15</sup>	Number	Percent <sup>10</sup>
0-20 years	2,995	56%
21-64 years	1,323	25%
65+ years	1,024	19%
85+ years	208	4%

Service Categories	Total cost	Recipients <sup>11</sup>
Acute Care	\$3,006,371	1,118
Behavioral Health	\$1,681,225	260
Dental	\$37,680	1,823
Long Term Care <sup>12</sup>	\$14,375,970	352
MCO Payments <sup>13</sup>	\$8,611,992	3,414
Pharmacy	\$247,572	686
Primary Care <sup>14</sup>	\$5,423,349	2,042

Medallion 3 Plans Operating in State <sup>16</sup>		
Anthem		
INTotal Health		

#### **Most Utilized Hospitals**

Virginia Hospital Center Arlington

**Dominion Hospital** 

Northern Virginia Mental Health Institute

**INOVA Fairfax Hospital** 

Poplar Springs Hospital

3 6 4	WT/010 1	* T	T
Vlogt	1 111700	Nurgino	<b>Facilities</b>
TATOSU	CullZcu		T acmucs

Manor Care of Arlington Virginia, LLC

Cherrydale Health and Rehabilitation Center

Cri Jackson St. ICF

Woodbine Rehabilitation Health Center, LLC

Cri Mckinley Rd ICF

<sup>&</sup>lt;sup>1</sup> This data is deemed reliable, however, due to the transient nature of the population and exacting geographic boundaries of the districts, there may be some variation in the data.

<sup>&</sup>lt;sup>2</sup> Figures based on all enrollees with a valid Virginia zip code; individuals enrolled under a temporary detention order are not included

<sup>&</sup>lt;sup>3</sup> Fee-for-Service includes individuals enrolled in adult care residences

<sup>&</sup>lt;sup>4</sup> Individuals are mutually exclusive between FFS, CCC, PACE or MCO categories

<sup>&</sup>lt;sup>5</sup> Based on any Medicare insurance, Part A, Part B or Parts A and B; individuals may be included in FFS, CCC or PACE counts

<sup>&</sup>lt;sup>6</sup> Includes skilled nursing facilities and intermediate care facilities; individuals included in FFS or CCC counts

<sup>&</sup>lt;sup>7</sup> Individuals in waivers may be included in FFS, CCC or MCO counts

<sup>&</sup>lt;sup>8</sup> Excludes transportation and other per member per month costs

Full coverage groups may include emergency (i.e., short term) Medicaid enrollees; **Adults** include adults in low- income families with children categories, former foster care and adult refugees; **Children** does not include children in blind, disabled, or pregnant women categories; **Other** includes individuals enrolled in limited benefit categories such as family planning services, the SMI GAP program and certain Medicare beneficiaries; **SMI Gap** is a sub-category of **Other** 

<sup>10</sup> Numbers may not add up to 100% due to rounding

<sup>11</sup> Recipients are unduplicated within each category but may be duplicated between categories

<sup>&</sup>lt;sup>12</sup> Includes skilled nursing facilities, intermediate care facilities, home health, consumer directed services and assessments

<sup>&</sup>lt;sup>13</sup> Includes capitation payments to plans

<sup>&</sup>lt;sup>14</sup> Includes laboratory, x-ray, physician and other practitioner claims

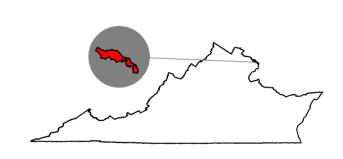
<sup>&</sup>lt;sup>15</sup> Age 85+ is a subset of the 65+ category

<sup>&</sup>lt;sup>16</sup>Does not include health plans participating in the CCC program: Humana, Virginia Premier Health Plan and Anthem

### Comprised of part of Arlington and Fairfax Counties

(SFY 2015 Data Below)

<b>Total District Population (2010):</b>	79,492
<b>Medicaid/FAMIS Population<sup>2</sup>:</b>	2,264
Population with Medicaid or FAMIS:	3%
Enrolled Fee-for-Service (FFS) <sup>3</sup> :	1,224
Enrolled Managed Care Organization (MCO):	1,386
Commonwealth Coordinate Care (CCC):	27
In PACE Program <sup>4</sup> :	2
Dually Eligible Medicare Enrollees <sup>5</sup> :	842
In Nursing Facility <sup>6</sup> :	288
In Home/Community-based Waiver <sup>7</sup> :	197
In Money Follows the Person Program (MFP):	3
Total Costs for All recipients <sup>8</sup> :	\$26,050,071



Covered Population <sup>9</sup>	Number	Percent <sup>10</sup>
Adults	132	5%
Aged	556	21%
<b>Blind and Disabled</b>	437	17%
Children	1,106	42%
Other	330	13%
SMI GAP	11	0%
Pregnant women	78	3%

Pregnant women	78	3%
Age Group <sup>15</sup>	Number	Percent <sup>10</sup>
0-20 years	1,216	46%
21-64 years	713	27%
65+ years	710	27%
85+ years	152	6%

Service Categories	Total cost	Recipients <sup>11</sup>
Acute Care	\$2,637,250	636
Behavioral Health	\$1,117,866	122
Dental	\$15,521	631
Long Term Care <sup>12</sup>	\$14,719,987	381
MCO Payments <sup>13</sup>	\$3,727,813	1,357
Pharmacy	\$348,784	489
Primary Care <sup>14</sup>	\$3,482,849	1,066

Medallion 3 Plans Operating in State <sup>16</sup>		
Anthem		
INTotal Health		

#### **Most Utilized Hospitals**

Virginia Hospital Center Arlington

Fair Oaks Hospital

**Dominion Hospital** 

**INOVA Fairfax Hospital** 

INOVA Alexandria Hospital

#### **Most Utilized Nursing Facilities**

Cherrydale Health and Rehabilitation Center

Potomac Center Genesis Eldercare

Manor Care of Arlington Virginia, LLC

Envoy of Alexandria, LLC

Fairfax Nursing Center, Inc.

<sup>&</sup>lt;sup>1</sup> This data is deemed reliable, however, due to the transient nature of the population and exacting geographic boundaries of the districts, there may be some variation in the data.

<sup>&</sup>lt;sup>2</sup> Figures based on all enrollees with a valid Virginia zip code; individuals enrolled under a temporary detention order are not included

<sup>&</sup>lt;sup>3</sup> Fee-for-Service includes individuals enrolled in adult care residences

<sup>&</sup>lt;sup>4</sup> Individuals are mutually exclusive between FFS, CCC, PACE or MCO categories

<sup>&</sup>lt;sup>5</sup> Based on any Medicare insurance, Part A, Part B or Parts A and B; individuals may be included in FFS, CCC or PACE counts

<sup>&</sup>lt;sup>6</sup> Includes skilled nursing facilities and intermediate care facilities; individuals included in FFS or CCC counts

<sup>&</sup>lt;sup>7</sup> Individuals in waivers may be included in FFS, CCC or MCO counts

<sup>&</sup>lt;sup>8</sup> Excludes transportation and other per member per month costs

<sup>&</sup>lt;sup>9</sup> Full coverage groups may include emergency (i.e., short term) Medicaid enrollees; Adults include adults in low- income families with children categories, former foster care and adult refugees; Children does not include children in blind, disabled, or pregnant women categories; Other includes individuals enrolled in limited benefit categories such as family planning services, the SMI GAP program and certain Medicare beneficiaries; SMI Gap is a sub-category of Other Numbers may not add up to 100% due to rounding

<sup>11</sup> Recipients are unduplicated within each category but may be duplicated between categories

<sup>&</sup>lt;sup>12</sup> Includes skilled nursing facilities, intermediate care facilities, home health, consumer directed services and assessments

<sup>&</sup>lt;sup>13</sup> Includes capitation payments to plans

<sup>&</sup>lt;sup>14</sup> Includes laboratory, x-ray, physician and other practitioner claims

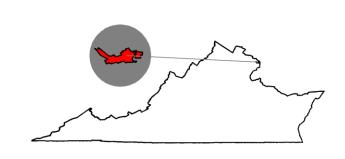
<sup>&</sup>lt;sup>15</sup> Age 85+ is a subset of the 65+ category

<sup>&</sup>lt;sup>16</sup>Does not include health plans participating in the CCC program: Humana, Virginia Premier Health Plan and Anthem

Comprised of part of Arlington and Fairfax Counties

(SFY 2015 Data Below)

<b>Total District Population (2010):</b>	80,609
<b>Medicaid/FAMIS Population<sup>2</sup>:</b>	14,270
Population with Medicaid or FAMIS:	18%
Enrolled Fee-for-Service (FFS) <sup>3</sup> :	3,397
Enrolled Managed Care Organization (MCO):	10,832
Commonwealth Coordinate Care (CCC):	39
In PACE Program <sup>4</sup> :	2
Dually Eligible Medicare Enrollees <sup>5</sup> :	1,596
In Nursing Facility <sup>6</sup> :	72
In Home/Community-based Waiver <sup>7</sup> :	331
In Money Follows the Person Program (MFP):	1
Total Costs for All recipients <sup>8</sup> :	\$49,829,682



Covered Population <sup>9</sup>	Number	Percent <sup>10</sup>
Adults	664	5%
Aged	847	6%
Blind and Disabled	1,049	7%
Children	9,429	66%
Other	1,652	12%
SMI GAP	41	0%
Pregnant women	629	4%

<u> </u>		
Age Group <sup>15</sup>	Number	Percent <sup>10</sup>
0-20 years	9,708	68%
21-64 years	3,283	23%
65+ years	1,279	9%
85+ years	197	1%

Service Categories	Total cost	Recipients <sup>11</sup>
Acute Care	\$6,776,586	2,276
Behavioral Health	\$3,138,543	393
Dental	\$149,430	5,989
Long Term Care <sup>12</sup>	\$8,542,456	350
MCO Payments <sup>13</sup>	\$24,270,303	10,788
Pharmacy	\$415,190	1,256
Primary Care <sup>14</sup>	\$6,537,174	4,424

Medallion 3 Plans Operating in State <sup>16</sup>		
Anthem		
INTotal Health		

#### **Most Utilized Hospitals**

Virginia Hospital Center Arlington

**INOVA Fairfax Hospital** 

INOVA Alexandria Hospital

**Dominion Hospital** 

Northern Virginia Mental Health Institute

#### **Most Utilized Nursing Facilities**

Cherrydale Health and Rehabilitation Center

Manor Care of Arlington Virginia, LLC

Potomac Center Genesis Eldercare

Sleepy Hollow Manor

Iliff Nursing and Rehabilitation Center

<sup>&</sup>lt;sup>1</sup> This data is deemed reliable, however, due to the transient nature of the population and exacting geographic boundaries of the districts, there may be some variation in the data.

<sup>&</sup>lt;sup>2</sup> Figures based on all enrollees with a valid Virginia zip code; individuals enrolled under a temporary detention order are not included

<sup>&</sup>lt;sup>3</sup> Fee-for-Service includes individuals enrolled in adult care residences

<sup>&</sup>lt;sup>4</sup> Individuals are mutually exclusive between FFS, CCC, PACE or MCO categories

<sup>&</sup>lt;sup>5</sup> Based on any Medicare insurance, Part A, Part B or Parts A and B; individuals may be included in FFS, CCC or PACE counts

<sup>&</sup>lt;sup>6</sup> Includes skilled nursing facilities and intermediate care facilities; individuals included in FFS or CCC counts

<sup>&</sup>lt;sup>7</sup> Individuals in waivers may be included in FFS, CCC or MCO counts

<sup>&</sup>lt;sup>8</sup> Excludes transportation and other per member per month costs

<sup>&</sup>lt;sup>9</sup> Full coverage groups may include emergency (i.e., short term) Medicaid enrollees; Adults include adults in low- income families with children categories, former foster care and adult refugees; Children does not include children in blind, disabled, or pregnant women categories; Other includes individuals enrolled in limited benefit categories such as family planning services, the SMI GAP program and certain Medicare beneficiaries; SMI Gap is a sub-category of Other Numbers may not add up to 100% due to rounding

<sup>11</sup> Recipients are unduplicated within each category but may be duplicated between categories

<sup>&</sup>lt;sup>12</sup> Includes skilled nursing facilities, intermediate care facilities, home health, consumer directed services and assessments

<sup>&</sup>lt;sup>13</sup> Includes capitation payments to plans

<sup>&</sup>lt;sup>14</sup> Includes laboratory, x-ray, physician and other practitioner claims

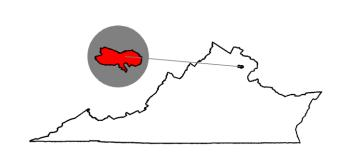
<sup>&</sup>lt;sup>15</sup> Age 85+ is a subset of the 65+ category

<sup>&</sup>lt;sup>16</sup>Does not include health plans participating in the CCC program: Humana, Virginia Premier Health Plan and Anthem

# Medicaid At-A-Glance<sup>1</sup> January 2016 – House District 50 Comprised of all of the City of Manassas; and part of Prince William County

(SFY 2015 Data Below)

<b>Total District Population (2010):</b>	80,677
Medicaid/FAMIS Population <sup>2</sup> :	14,546
Population with Medicaid or FAMIS:	18%
Enrolled Fee-for-Service (FFS) <sup>3</sup> :	2,708
Enrolled Managed Care Organization (MCO):	11,551
Commonwealth Coordinate Care (CCC):	287
In PACE Program <sup>4</sup> :	0
Dually Eligible Medicare Enrollees <sup>5</sup> :	1,120
In Nursing Facility <sup>6</sup> :	244
In Home/Community-based Waiver <sup>7</sup> :	334
In Money Follows the Person Program (MFP):	1
Total Costs for All recipients <sup>8</sup> :	\$57,424,971



Covered Population <sup>9</sup>	Number	Percent <sup>10</sup>
Adults	934	6%
Aged	624	4%
Blind and Disabled	827	6%
Children	10,154	70%
Other	1,405	10%
SMI GAP	19	0%
Pregnant women	602	4%

O		
Age Group <sup>15</sup>	Number	Percent <sup>10</sup>
0-20 years	10,586	73%
21-64 years	3,099	21%
65+ years	861	6%
85+ years	201	1%

Service Categories	Total cost	Recipients <sup>11</sup>
Acute Care	\$5,300,899	2,180
Behavioral Health	\$5,443,959	543
Dental	\$735,095	5,341
Long Term Care <sup>12</sup>	\$14,295,984	461
MCO Payments <sup>13</sup>	\$24,093,427	12,195
Pharmacy	\$621,323	1,507
Primary Care <sup>14</sup>	\$6,934,285	4,222

Medallion 3 Plans Operating in State <sup>16</sup>		
Anthem		
INTotal Health		

#### **Most Utilized Hospitals**

Novant Health Prince William Medical Center

Fair Oaks Hospital

**INOVA Fairfax Hospital** 

University of Virginia Hospital

Columbia Reston Hospital Center

#### **Most Utilized Nursing Facilities**

Birmingham Green

Manassas Health and Rehabilitation Center

Gainesville Health and Rehabilitation

Fairfax Nursing Center, Inc.

Oak Springs of Warrenton

<sup>&</sup>lt;sup>1</sup> This data is deemed reliable, however, due to the transient nature of the population and exacting geographic boundaries of the districts, there may be some variation in the data.

<sup>&</sup>lt;sup>2</sup> Figures based on all enrollees with a valid Virginia zip code; individuals enrolled under a temporary detention order are not included

<sup>&</sup>lt;sup>3</sup> Fee-for-Service includes individuals enrolled in adult care residences

<sup>&</sup>lt;sup>4</sup> Individuals are mutually exclusive between FFS, CCC, PACE or MCO categories

<sup>&</sup>lt;sup>5</sup> Based on any Medicare insurance, Part A, Part B or Parts A and B; individuals may be included in FFS, CCC or PACE counts

<sup>&</sup>lt;sup>6</sup> Includes skilled nursing facilities and intermediate care facilities; individuals included in FFS or CCC counts

<sup>&</sup>lt;sup>7</sup> Individuals in waivers may be included in FFS, CCC or MCO counts

<sup>&</sup>lt;sup>8</sup> Excludes transportation and other per member per month costs

Full coverage groups may include emergency (i.e., short term) Medicaid enrollees; **Adults** include adults in low- income families with children categories, former foster care and adult refugees; **Children** does not include children in blind, disabled, or pregnant women categories; **Other** includes individuals enrolled in limited benefit categories such as family planning services, the SMI GAP program and certain Medicare beneficiaries; **SMI Gap** is a sub-category of **Other** 

<sup>10</sup> Numbers may not add up to 100% due to rounding

<sup>11</sup> Recipients are unduplicated within each category but may be duplicated between categories

<sup>&</sup>lt;sup>12</sup> Includes skilled nursing facilities, intermediate care facilities, home health, consumer directed services and assessments

<sup>&</sup>lt;sup>13</sup> Includes capitation payments to plans

<sup>&</sup>lt;sup>14</sup> Includes laboratory, x-ray, physician and other practitioner claims

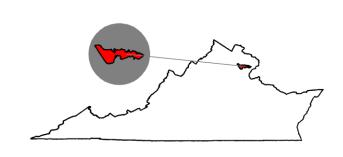
<sup>&</sup>lt;sup>15</sup> Age 85+ is a subset of the 65+ category

<sup>&</sup>lt;sup>16</sup>Does not include health plans participating in the CCC program: Humana, Virginia Premier Health Plan and Anthem

Comprised of part of Prince William County

(SFY 2015 Data Below)

<b>Total District Population (2010):</b>	80,372
<b>Medicaid/FAMIS Population<sup>2</sup>:</b>	7,880
Population with Medicaid or FAMIS:	10%
Enrolled Fee-for-Service (FFS) <sup>3</sup> :	1,796
Enrolled Managed Care Organization (MCO):	5,911
Commonwealth Coordinate Care (CCC):	173
In PACE Program <sup>4</sup> :	0
Dually Eligible Medicare Enrollees <sup>5</sup> :	658
In Nursing Facility <sup>6</sup> :	74
In Home/Community-based Waiver <sup>7</sup> :	341
In Money Follows the Person Program (MFP):	3
Total Costs for All recipients <sup>8</sup> :	\$36,191,945



Covered Population <sup>9</sup>	Number	Percent <sup>10</sup>
Adults	739	9%
Aged	356	5%
Blind and Disabled	583	7%
Children	4,960	63%
Other	967	12%
SMI GAP	9	0%
Pregnant women	275	3%

Pregnant women	275	3%	Pri
Age Group <sup>15</sup>	Number	Percent <sup>10</sup>	
0-20 years	5,225	66%	An
21-64 years	2,138	27%	IN
65+ years	517	7%	
85+ years	117	1%	

Service Categories	Total cost	Recipients <sup>11</sup>
Acute Care	\$2,698,956	1,073
Behavioral Health	\$2,460,554	259
Dental	\$230,874	2,853
Long Term Care <sup>12</sup>	\$6,621,669	301
MCO Payments <sup>13</sup>	\$13,444,262	6,105
Pharmacy	\$458,978	843
Primary Care <sup>14</sup>	\$10,276,651	2,214

Medallion 3 Plans Operating in State <sup>16</sup>		
Anthem		
INTotal Health		

Most	Utilized	d Hospitals	
------	----------	-------------	--

Potomac Hospital Corp

Novant Health Prince William Medical Center

**INOVA Fairfax Hospital** 

**Dominion Hospital** 

Fair Oaks Hospital

3.6 4.7	T4 ***	TAT		***4*	
Most I	lfilize	d Niirs	sing R	acilitie	S

Manassas Health and Rehabilitation Center

Gainesville Health and Rehabilitation

Envoy of Woodbridge, LLC

Cri Lake Jackson Drive ICF

Westminster At Lake Ridge

<sup>&</sup>lt;sup>1</sup> This data is deemed reliable, however, due to the transient nature of the population and exacting geographic boundaries of the districts, there may be some variation in the data.

<sup>&</sup>lt;sup>2</sup> Figures based on all enrollees with a valid Virginia zip code; individuals enrolled under a temporary detention order are not included

<sup>&</sup>lt;sup>3</sup> Fee-for-Service includes individuals enrolled in adult care residences

<sup>&</sup>lt;sup>4</sup> Individuals are mutually exclusive between FFS, CCC, PACE or MCO categories

<sup>&</sup>lt;sup>5</sup> Based on any Medicare insurance, Part A, Part B or Parts A and B; individuals may be included in FFS, CCC or PACE counts

<sup>&</sup>lt;sup>6</sup> Includes skilled nursing facilities and intermediate care facilities; individuals included in FFS or CCC counts

<sup>&</sup>lt;sup>7</sup> Individuals in waivers may be included in FFS, CCC or MCO counts

<sup>&</sup>lt;sup>8</sup> Excludes transportation and other per member per month costs

<sup>&</sup>lt;sup>9</sup> Full coverage groups may include emergency (i.e., short term) Medicaid enrollees; Adults include adults in low-income families with children categories, former foster care and adult refugees; Children does not include children in blind, disabled, or pregnant women categories; Other includes individuals enrolled in limited benefit categories such as family planning services, the SMI GAP program and certain Medicare beneficiaries; SMI Gap is a sub-category of Other
Numbers may not add up to 100% due to rounding

<sup>11</sup> Recipients are unduplicated within each category but may be duplicated between categories

<sup>&</sup>lt;sup>12</sup> Includes skilled nursing facilities, intermediate care facilities, home health, consumer directed services and assessments

<sup>&</sup>lt;sup>13</sup> Includes capitation payments to plans

<sup>&</sup>lt;sup>14</sup> Includes laboratory, x-ray, physician and other practitioner claims

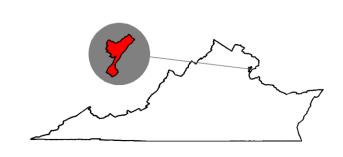
<sup>&</sup>lt;sup>15</sup> Age 85+ is a subset of the 65+ category

<sup>&</sup>lt;sup>16</sup>Does not include health plans participating in the CCC program: Humana, Virginia Premier Health Plan and Anthem

Comprised of part of Prince William County

(SFY 2015 Data Below)

<b>Total District Population (2010):</b>	79,290
Medicaid/FAMIS Population <sup>2</sup> :	19,117
Population with Medicaid or FAMIS:	24%
Enrolled Fee-for-Service (FFS) <sup>3</sup> :	3,387
Enrolled Managed Care Organization (MCO):	15,352
Commonwealth Coordinate Care (CCC):	378
In PACE Program <sup>4</sup> :	0
Dually Eligible Medicare Enrollees <sup>5</sup> :	1,259
In Nursing Facility <sup>6</sup> :	140
In Home/Community-based Waiver <sup>7</sup> :	432
In Money Follows the Person Program (MFP):	0
Total Costs for All recipients <sup>8</sup> :	\$69,897,084



Covered Population9	Number	Percent <sup>10</sup>
Adults	1,574	8%
Aged	504	3%
Blind and Disabled	1,240	6%
Children	13,043	68%
Other	2,022	11%
SMI GAP	18	0%
Pregnant women	734	4%

_		
Age Group <sup>15</sup>	Number	Percent <sup>10</sup>
0-20 years	13,551	71%
21-64 years	4,767	25%
65+ years	799	4%
85+ years	127	1%

Service Categories	Total cost	Recipients <sup>11</sup>
Acute Care	\$6,656,847	2,336
Behavioral Health	\$4,720,270	503
Dental	\$518,220	7,736
Long Term Care <sup>12</sup>	\$9,035,076	412
MCO Payments <sup>13</sup>	\$33,909,799	15,723
Pharmacy	\$587,004	1,630
Primary Care <sup>14</sup>	\$14,469,867	4,860

Medallion 3 Plans Operating in State <sup>16</sup>			
Anthem			
INTotal Health			

#### **Most Utilized Hospitals**

Potomac Hospital Corp

**INOVA Fairfax Hospital** 

Novant Health Prince William Medical Center

Virginia Hospital Center Arlington

Poplar Springs Hospital

3.6	W T / 0 W 0	1 X T		
Vlost	Ufilize	ed Nursii	ng Kaci	liftes

Envoy of Woodbridge, LLC

Woodbine Rehabilitation Health Center LLC

Manassas Health and Rehabilitation Center

Commonwealth Health and Rehabilitation Center

Envoy of Alexandria, LLC

<sup>&</sup>lt;sup>1</sup> This data is deemed reliable, however, due to the transient nature of the population and exacting geographic boundaries of the districts, there may be some variation in the data.

<sup>&</sup>lt;sup>2</sup> Figures based on all enrollees with a valid Virginia zip code; individuals enrolled under a temporary detention order are not included

<sup>&</sup>lt;sup>3</sup> Fee-for-Service includes individuals enrolled in adult care residences

<sup>&</sup>lt;sup>4</sup> Individuals are mutually exclusive between FFS, CCC, PACE or MCO categories

<sup>&</sup>lt;sup>5</sup> Based on any Medicare insurance, Part A, Part B or Parts A and B; individuals may be included in FFS, CCC or PACE counts

<sup>&</sup>lt;sup>6</sup> Includes skilled nursing facilities and intermediate care facilities; individuals included in FFS or CCC counts

<sup>&</sup>lt;sup>7</sup> Individuals in waivers may be included in FFS, CCC or MCO counts

<sup>&</sup>lt;sup>8</sup> Excludes transportation and other per member per month costs

<sup>&</sup>lt;sup>9</sup> Full coverage groups may include emergency (i.e., short term) Medicaid enrollees; **Adults** include adults in low-income families with children categories, former foster care and adult refugees; **Children** does not include children in blind, disabled, or pregnant women categories; **Other** includes individuals enrolled in limited benefit categories such as family planning services, the SMI GAP program and certain Medicare beneficiaries; **SMI Gap** is a sub-category of **Other** 

<sup>10</sup> Numbers may not add up to 100% due to rounding

<sup>&</sup>lt;sup>11</sup> Recipients are unduplicated within each category but may be duplicated between categories

<sup>&</sup>lt;sup>12</sup> Includes skilled nursing facilities, intermediate care facilities, home health, consumer directed services and assessments

<sup>&</sup>lt;sup>13</sup> Includes capitation payments to plans

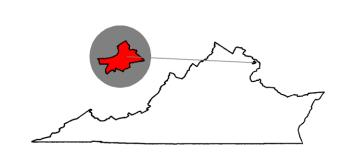
<sup>&</sup>lt;sup>14</sup> Includes laboratory, x-ray, physician and other practitioner claims

<sup>&</sup>lt;sup>15</sup> Age 85+ is a subset of the 65+ category

<sup>&</sup>lt;sup>16</sup>Does not include health plans participating in the CCC program: Humana, Virginia Premier Health Plan and Anthem

#### Medicaid At-A-Glance<sup>1</sup> January 2016 – House District 53 Comprised of all of the City of Falls Church; and part of Fairfax County (SFY 2015 Data Below)

<b>Total District Population (2010):</b>	80,049
Medicaid/FAMIS Population <sup>2</sup> :	7,936
Population with Medicaid or FAMIS:	10%
Enrolled Fee-for-Service (FFS) <sup>3</sup> :	1,992
Enrolled Managed Care Organization (MCO):	5,928
Commonwealth Coordinate Care (CCC):	9
In PACE Program <sup>4</sup> :	7
Dually Eligible Medicare Enrollees <sup>5</sup> :	849
In Nursing Facility <sup>6</sup> :	27
In Home/Community-based Waiver <sup>7</sup> :	227
In Money Follows the Person Program (MFP):	1
Total Costs for All recipients <sup>8</sup> :	\$27,751,765



Covered Population <sup>9</sup>	Number	Percent <sup>10</sup>
Adults	366	5%
Aged	584	7%
Blind and Disabled	480	6%
Children	5,298	67%
Other	824	10%
SMI GAP	15	0%
Pregnant women	384	5%

1 regnant women	304	370
Age Group <sup>15</sup>	Number	Percent <sup>10</sup>
0-20 years	5,491	69%
21-64 years	1,680	21%
65+ years	765	10%
85+ years	156	2%

Service Categories	Total cost	Recipients <sup>11</sup>
Acute Care	\$3,720,770	1,168
Behavioral Health	\$1,413,288	154
Dental	\$125,427	3,158
Long Term Care <sup>12</sup>	\$5,425,879	198
MCO Payments <sup>13</sup>	\$11,845,480	5,928
Pharmacy	\$222,297	743
Primary Care <sup>14</sup>	\$4,998,625	2,357

<b>Medallion 3 Plans Operating in State<sup>16</sup></b>		
Anthem		
INTotal Health		

3.6	W.T. (810		
Vlost	Utilize	ed Hos	snitals

**INOVA Fairfax Hospital** 

**INOVA** Alexandria Hospital

**Dominion Hospital** 

Virginia Hospital Center Arlington

Fair Oaks Hospital

#### **Most Utilized Nursing Facilities**

Cherrydale Health and Rehabilitation Center

Iliff Nursing and Rehabilitation Center

Sleepy Hollow Manor

Woodbine Rehabilitation Health Center LLC

Augusta Facility Operations LLC

<sup>&</sup>lt;sup>1</sup> This data is deemed reliable, however, due to the transient nature of the population and exacting geographic boundaries of the districts, there may be some variation in the data.

<sup>&</sup>lt;sup>2</sup> Figures based on all enrollees with a valid Virginia zip code; individuals enrolled under a temporary detention order are not included

<sup>&</sup>lt;sup>3</sup> Fee-for-Service includes individuals enrolled in adult care residences

<sup>&</sup>lt;sup>4</sup> Individuals are mutually exclusive between FFS, CCC, PACE or MCO categories

<sup>&</sup>lt;sup>5</sup> Based on any Medicare insurance, Part A, Part B or Parts A and B; individuals may be included in FFS, CCC or PACE counts

<sup>&</sup>lt;sup>6</sup> Includes skilled nursing facilities and intermediate care facilities; individuals included in FFS or CCC counts

<sup>&</sup>lt;sup>7</sup> Individuals in waivers may be included in FFS, CCC or MCO counts

<sup>&</sup>lt;sup>8</sup> Excludes transportation and other per member per month costs

<sup>&</sup>lt;sup>9</sup> Full coverage groups may include emergency (i.e., short term) Medicaid enrollees; Adults include adults in low-income families with children categories, former foster care and adult refugees; Children does not include children in blind, disabled, or pregnant women categories; Other includes individuals enrolled in limited benefit categories such as family planning services, the SMI GAP program and certain Medicare beneficiaries; SMI Gap is a sub-category of Other
<sup>10</sup> Numbers may not add up to 100% due to rounding

<sup>&</sup>lt;sup>11</sup> Recipients are unduplicated within each category but may be duplicated between categories

<sup>&</sup>lt;sup>12</sup> Includes skilled nursing facilities, intermediate care facilities, home health, consumer directed services and assessments

<sup>&</sup>lt;sup>13</sup> Includes capitation payments to plans

<sup>&</sup>lt;sup>14</sup> Includes laboratory, x-ray, physician and other practitioner claims

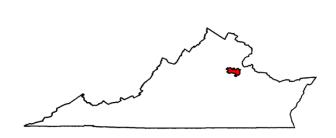
<sup>&</sup>lt;sup>15</sup> Age 85+ is a subset of the 65+ category

<sup>&</sup>lt;sup>16</sup>Does not include health plans participating in the CCC program: Humana, Virginia Premier Health Plan and Anthem

Comprised of part of Caroline and Spotsylvania Counties

(SFY 2015 Data Below)

<b>Total Population District (2010):</b>	80,155
Medicaid/FAMIS Population <sup>2</sup> :	15,079
Population with Medicaid or FAMIS:	19%
Enrolled Fee-for-Service (FFS) <sup>3</sup> :	3,743
Enrolled Managed Care Organization (MCO):	10,972
Commonwealth Coordinate Care (CCC):	364
In PACE Program <sup>4</sup> :	0
Dually Eligible Medicare Enrollees <sup>5</sup> :	1,339
In Nursing Facility <sup>6</sup> :	106
In Home/Community-based Waiver <sup>7</sup> :	569
In Money Follows the Person Program (MFP):	0
Total Costs for All recipients <sup>8</sup> :	\$60,316,819



Covered Population <sup>9</sup>	Number	Percent <sup>10</sup>
Adults	1,712	11%
Aged	359	2%
Blind and Disabled	1,381	9%
Children	8,845	59%
Other	2,320	15%
SMI GAP	5	0%
Pregnant women	462	3%

Age Group <sup>15</sup>	Number	Percent <sup>10</sup>
0-20 years	9,378	62%
21-64 years	4,961	33%
65+ years	740	5%
85+ years	110	1%

Service Categories	Total cost	Recipients <sup>11</sup>
Acute Care	\$5,454,376	2,272
Behavioral Health	\$6,386,484	571
Dental	\$334,107	4,946
Long Term Care <sup>12</sup>	\$4,671,141	377
MCO Payments <sup>13</sup>	\$30,195,848	11,156
Pharmacy	\$691,100	1,715
Primary Care <sup>14</sup>	\$12,583,763	4,375

	Medalion 3 Flans Operating
Anthem	
Virginia	Premier Health Plan

#### **Most Utilized Hospitals**

Mary Washington Hospital

Spotsylvania Medical Center, Inc.

Virginia Commonwealth University Health Systems

Poplar Springs Hospital

Mary Washington Healthcare Clinical Services

#### **Most Utilized Nursing Facilities**

Fredericksburg Health Care LLC

Golden Livingcenter-Fredericksburg

Bowling Green Health and Rehabilitation Center

Woodmont Center

Culpeper Health and Rehabilitation Center

<sup>&</sup>lt;sup>1</sup> This data is deemed reliable, however, due to the transient nature of the population and exacting geographic boundaries of the districts, there may be some variation in the data.

<sup>&</sup>lt;sup>2</sup> Figures based on all enrollees with a valid Virginia zip code; individuals enrolled under a temporary detention order are not included

<sup>&</sup>lt;sup>3</sup> Fee-for-Service includes individuals enrolled in adult care residences

<sup>&</sup>lt;sup>4</sup> Individuals are mutually exclusive between FFS, CCC, PACE or MCO categories

<sup>&</sup>lt;sup>5</sup> Based on any Medicare insurance, Part A, Part B or Parts A and B; individuals may be included in FFS, CCC or PACE counts

<sup>&</sup>lt;sup>6</sup> Includes skilled nursing facilities and intermediate care facilities; individuals included in FFS or CCC counts

<sup>&</sup>lt;sup>7</sup> Individuals in waivers may be included in FFS, CCC or MCO counts

<sup>&</sup>lt;sup>8</sup> Excludes transportation and other per member per month costs

<sup>&</sup>lt;sup>9</sup> Full coverage groups may include emergency (i.e., short term) Medicaid enrollees; **Adults** include adults in low-income families with children categories, former foster care and adult refugees; **Children** does not include children in blind, disabled, or pregnant women categories; **Other** includes individuals enrolled in limited benefit categories such as family planning services, the SMI GAP program and certain Medicare beneficiaries; **SMI Gap** is a sub-category of **Other** 

<sup>10</sup> Numbers may not add up to 100% due to rounding

<sup>11</sup> Recipients are unduplicated within each category but may be duplicated between categories

<sup>&</sup>lt;sup>12</sup> Includes skilled nursing facilities, intermediate care facilities, home health, consumer directed services and assessments

<sup>&</sup>lt;sup>13</sup> Includes capitation payments to plans

<sup>&</sup>lt;sup>14</sup> Includes laboratory, x-ray, physician and other practitioner claims

<sup>&</sup>lt;sup>15</sup> Age 85+ is a subset of the 65+ category

<sup>&</sup>lt;sup>16</sup>Does not include health plans participating in the CCC program: Humana, Virginia Premier Health Plan and Anthem

#### Medicaid At-A-Glance<sup>1</sup> January 2016 – House District 55 Comprised of part of Caroline, Hanover, and Spotsylvania Counties (SFY 2015 Data Below)

<b>Total District Population (2010):</b>	79,578
Medicaid/FAMIS Population <sup>2</sup> :	9,838
Population with Medicaid or FAMIS:	12%
Enrolled Fee-for-Service (FFS) <sup>3</sup> :	2,602
Enrolled Managed Care Organization (MCO):	6,856
Commonwealth Coordinate Care (CCC):	373
In PACE Program <sup>4</sup> :	7
Dually Eligible Medicare Enrollees <sup>5</sup> :	1,323
In Nursing Facility <sup>6</sup> :	210
In Home/Community-based Waiver <sup>7</sup> :	366
In Money Follows the Person Program (MFP):	0
Total Costs for All recipients <sup>8</sup> :	\$46,532,754



Covered Population <sup>9</sup>	Number	Percent <sup>10</sup>
Adults	1,000	10%
Aged	399	4%
Blind and Disabled	1,092	11%
Children	5,375	55%
Other	1,722	18%
SMI GAP	24	0%
Pregnant women	250	3%

Pregnant women	250	3%	Primary C
Age Group <sup>15</sup>	Number	Percent <sup>10</sup>	ľ
0-20 years	5,712	58%	Anthem
21-64 years	3,378	34%	Optima Far
65+ years	748	8%	Virginia Pr
85 L veare	174	20%	Coventry C

Most Utilized Hospitals		
Mary Washington Hospital		
Virginia Commonwealth University Health Systems		
Henrico Doctors Hospital		
Spotsylvania Medical Center, Inc.		
Bon Secours Memorial Regional Medical Center		

Service Categories	Total cost	Recipients <sup>11</sup>
Acute Care	\$4,433,609	1,680
Behavioral Health	\$6,232,529	567
Dental	\$137,527	3,161
Long Term Care <sup>12</sup>	\$6,498,151	368
MCO Payments <sup>13</sup>	\$21,324,214	7,269
Pharmacy	\$513,486	1,292
Primary Care <sup>14</sup>	\$7,393,238	3,154

Medallion 3 Plans Operating in State <sup>16</sup>
Anthem
Optima Family Care
Virginia Premier Health Plan
Coventry Cares of Virginia

#### **Most Utilized Nursing Facilities**

Ashland Convalescent Center

Bowling Green Health and Rehabilitation Center

Parham Health Care and Rehabilitation Center

Autumn Care of Mechanicsville

Golden Living Elizabeth Adam Crump Manor

<sup>&</sup>lt;sup>1</sup> This data is deemed reliable, however, due to the transient nature of the population and exacting geographic boundaries of the districts, there may be some variation in the data.

Figures based on all enrollees with a valid Virginia zip code; individuals enrolled under a temporary detention order are not included

<sup>&</sup>lt;sup>3</sup> Fee-for-Service includes individuals enrolled in adult care residences

<sup>&</sup>lt;sup>4</sup> Individuals are mutually exclusive between FFS, CCC, PACE or MCO categories

<sup>&</sup>lt;sup>5</sup> Based on any Medicare insurance, Part A, Part B or Parts A and B; individuals may be included in FFS, CCC or PACE counts

<sup>&</sup>lt;sup>6</sup> Includes skilled nursing facilities and intermediate care facilities; individuals included in FFS or CCC counts

<sup>&</sup>lt;sup>7</sup> Individuals in waivers may be included in FFS, CCC or MCO counts

<sup>&</sup>lt;sup>8</sup> Excludes transportation and other per member per month costs

<sup>&</sup>lt;sup>9</sup> Full coverage groups may include emergency (i.e., short term) Medicaid enrollees; Adults include adults in low-income families with children categories, former foster care and adult refugees; Children does not include children in blind, disabled, or pregnant women categories; Other includes individuals enrolled in limited benefit categories such as family planning services, the SMI GAP program and certain Medicare beneficiaries; SMI Gap is a sub-category of Other

<sup>10</sup> Numbers may not add up to 100% due to rounding

<sup>11</sup> Recipients are unduplicated within each category but may be duplicated between categories

<sup>&</sup>lt;sup>12</sup> Includes skilled nursing facilities, intermediate care facilities, home health, consumer directed services and assessments

<sup>&</sup>lt;sup>13</sup> Includes capitation payments to plans

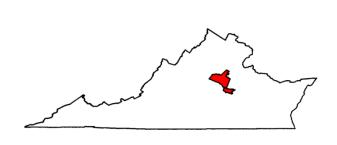
<sup>&</sup>lt;sup>14</sup> Includes laboratory, x-ray, physician and other practitioner claims

<sup>&</sup>lt;sup>15</sup> Age 85+ is a subset of the 65+ category

<sup>&</sup>lt;sup>16</sup>Does not include health plans participating in the CCC program: Humana, Virginia Premier Health Plan and Anthem

Comprised of all of Louisa County; part of Goochland, Henrico, and Spotsylvania Counties (SFY 2015 Data Below)

Total District Population (2010): Medicaid/FAMIS Population <sup>2</sup> :	79,271 8,575
Population with Medicaid or FAMIS:	11%
Enrolled Fee-for-Service (FFS) <sup>3</sup> :	2,415
Enrolled Managed Care Organization (MCO):	5,742
Commonwealth Coordinate Care (CCC):	410
In PACE Program <sup>4</sup> :	8
Dually Eligible Medicare Enrollees <sup>5</sup> :	1,430
In Nursing Facility <sup>6</sup> :	187
In Home/Community-based Waiver <sup>7</sup> :	463
In Money Follows the Person Program (MFP):	1
Total Costs for All recipients <sup>8</sup> :	\$40,073,546



Covered Population <sup>9</sup>	Number	Percent <sup>10</sup>
Adults	821	10%
Aged	515	6%
Blind and Disabled	1,180	14%
Children	4,364	51%
Other	1,501	18%
SMI GAP	25	0%
Pregnant women	194	2%

Service Categories	<b>Total cost</b>	Recipients <sup>11</sup>
Acute Care	\$3,804,067	1,632
Behavioral Health	\$4,782,704	431
Dental	\$142,103	2,392
Long Term Care <sup>12</sup>	\$5,514,825	426
MCO Payments <sup>13</sup>	\$19,614,693	6,036
Pharmacy	\$382,424	1,075
Primary Care <sup>14</sup>	\$5,832,730	2,743

1 1 08 0 0		_,,,
Age Group <sup>15</sup>	Number	Percent <sup>10</sup>
0-20 years	4,687	55%
21-64 years	3,012	35%
65+ years	876	10%
85+ years	184	2%

Medallion 3 Plans Operating in State <sup>16</sup>		
Virginia Premier Health Plan		
Optima Family Care		
Anthem		

Mos	t Uti	lized ]	Hosp	itals

University of Virginia Hospital

Henrico Doctors Hospital

Martha Jefferson Hospital

Virginia Commonwealth University Health Systems

Poplar Springs Hospital

#### **Most Utilized Nursing Facilities**

Louisa Health and Rehabilitation Center

Our Lady of Hope Health Center

Trinity Mission Health and Rehabilitation

Golden Living Elizabeth Adam Crump Manor

The Cedars

<sup>&</sup>lt;sup>1</sup> This data is deemed reliable, however, due to the transient nature of the population and exacting geographic boundaries of the districts, there may be some variation in the data.

<sup>&</sup>lt;sup>2</sup> Figures based on all enrollees with a valid Virginia zip code; individuals enrolled under a temporary detention order are not included

<sup>&</sup>lt;sup>3</sup> Fee-for-Service includes individuals enrolled in adult care residences

<sup>&</sup>lt;sup>4</sup> Individuals are mutually exclusive between FFS, CCC, PACE or MCO categories

<sup>&</sup>lt;sup>5</sup> Based on any Medicare insurance, Part A, Part B or Parts A and B; individuals may be included in FFS, CCC or PACE counts

<sup>&</sup>lt;sup>6</sup> Includes skilled nursing facilities and intermediate care facilities; individuals included in FFS or CCC counts

<sup>&</sup>lt;sup>7</sup> Individuals in waivers may be included in FFS, CCC or MCO counts

<sup>&</sup>lt;sup>8</sup> Excludes transportation and other per member per month costs

<sup>&</sup>lt;sup>9</sup> Full coverage groups may include emergency (i.e., short term) Medicaid enrollees; **Adults** include adults in low-income families with children categories, former foster care and adult refugees; **Children** does not include children in blind, disabled, or pregnant women categories; **Other** includes individuals enrolled in limited benefit categories such as family planning services, the SMI GAP program and certain Medicare beneficiaries; **SMI Gap** is a sub-category of **Other**<sup>10</sup> Numbers may not add up to 100% due to rounding

<sup>11</sup> Recipients are unduplicated within each category but may be duplicated between categories

<sup>&</sup>lt;sup>12</sup> Includes skilled nursing facilities, intermediate care facilities, home health, consumer directed services and assessments

<sup>&</sup>lt;sup>13</sup> Includes capitation payments to plans

<sup>&</sup>lt;sup>14</sup> Includes laboratory, x-ray, physician and other practitioner claims

<sup>&</sup>lt;sup>15</sup> Age 85+ is a subset of the 65+ category

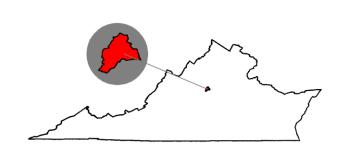
<sup>&</sup>lt;sup>16</sup>Does not include health plans participating in the CCC program: Humana, Virginia Premier Health Plan and Anthem

### Medicaid At-A-Glance<sup>1</sup> January 2016 – House District 57 Comprised of all of the City of Charlottesville; and part of Albemarle County

(SFY 2015 Data Below)

\$66,847,644

<b>Total District Population (2010):</b>	80,778
Medicaid/FAMIS Population <sup>2</sup> :	11,758
Population with Medicaid or FAMIS:	15%
Enrolled Fee-for-Service (FFS) <sup>3</sup> :	2,865
Enrolled Managed Care Organization (MCO):	8,304
Commonwealth Coordinate Care (CCC):	554
In PACE Program <sup>4</sup> :	35
Dually Eligible Medicare Enrollees <sup>5</sup> :	1,717
In Nursing Facility <sup>6</sup> :	306
In Home/Community-based Waiver <sup>7</sup> :	425
In Money Follows the Person Program (MFP):	6



\$7,035,008

Covered Population <sup>9</sup>	Number	Percent <sup>10</sup>
Adults	1,126	10%
Aged	501	4%
Blind and Disabled	1,551	13%
Children	6,399	54%
Other	1,820	15%
SMI GAP	40	0%
Pregnant women	361	3%

Acute Care	\$1,733,070	3,130
<b>Behavioral Health</b>	\$10,006,729	953
Dental	\$292,186	3,378
Long Term Care <sup>12</sup>	\$9,071,108	563
MCO Payments <sup>13</sup>	\$28,103,964	9,036
Pharmacy	\$455,978	1,403
Primary Care <sup>14</sup>	\$10,982,580	4,094
Medallion 3 Plans Operating in State <sup>16</sup>		

6		
Age Group <sup>15</sup>	Number	Percent <sup>10</sup>
0-20 years	6,779	58%
21-64 years	4,073	35%
65+ years	906	8%
85+ years	190	2%

Medallion 3 Plans Operating in State <sup>16</sup>		
Optima Family Care		
Virginia Premier Health Plan		
Anthem		

#### **Most Utilized Hospitals**

University of Virginia Hospital

Total Costs for All recipients<sup>8</sup>:

#### Martha Jefferson Hospital

University of Virginia Health Sciences System

#### Western State Hospital

Poplar Springs Hospital

#### **Most Utilized Nursing Facilities**

Trinity Mission Health and Rehabilitation

The Cedars

Charlottesville Health and Rehabilitation

The Laurels of Charlottesville

Envoy of Staunton, LLC

<sup>&</sup>lt;sup>1</sup> This data is deemed reliable, however, due to the transient nature of the population and exacting geographic boundaries of the districts, there may be some variation in the data.

<sup>&</sup>lt;sup>2</sup> Figures based on all enrollees with a valid Virginia zip code; individuals enrolled under a temporary detention order are not included

<sup>&</sup>lt;sup>3</sup> Fee-for-Service includes individuals enrolled in adult care residences

<sup>&</sup>lt;sup>4</sup> Individuals are mutually exclusive between FFS, CCC, PACE or MCO categories

<sup>&</sup>lt;sup>5</sup> Based on any Medicare insurance, Part A, Part B or Parts A and B; individuals may be included in FFS, CCC or PACE counts

<sup>&</sup>lt;sup>6</sup> Includes skilled nursing facilities and intermediate care facilities; individuals included in FFS or CCC counts

<sup>&</sup>lt;sup>7</sup> Individuals in waivers may be included in FFS, CCC or MCO counts

<sup>&</sup>lt;sup>8</sup> Excludes transportation and other per member per month costs

<sup>&</sup>lt;sup>9</sup> Full coverage groups may include emergency (i.e., short term) Medicaid enrollees; **Adults** include adults in low-income families with children categories, former foster care and adult refugees; **Children** does not include children in blind, disabled, or pregnant women categories; **Other** includes individuals enrolled in limited benefit categories such as family planning services, the SMI GAP program and certain Medicare beneficiaries; **SMI Gap** is a sub-category of **Other** 

<sup>&</sup>lt;sup>10</sup> Numbers may not add up to 100% due to rounding

<sup>&</sup>lt;sup>11</sup> Recipients are unduplicated within each category but may be duplicated between categories

<sup>&</sup>lt;sup>12</sup> Includes skilled nursing facilities, intermediate care facilities, home health, consumer directed services and assessments

<sup>&</sup>lt;sup>13</sup> Includes capitation payments to plans

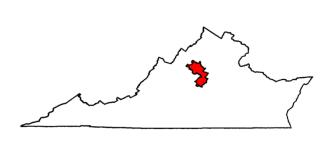
<sup>&</sup>lt;sup>14</sup> Includes laboratory, x-ray, physician and other practitioner claims

<sup>&</sup>lt;sup>15</sup> Age 85+ is a subset of the 65+ category

<sup>&</sup>lt;sup>16</sup>Does not include health plans participating in the CCC program: Humana, Virginia Premier Health Plan and Anthem

Comprised of all of Greene County; and part of Albemarle, Fluvanna, and Rockingham Counties (SFY 2015 Data Below)

Total District Population (2010):	80,767
<b>Medicaid/FAMIS Population<sup>2</sup>:</b>	10,804
Population with Medicaid or FAMIS:	13%
Enrolled Fee-for-Service (FFS) <sup>3</sup> :	3,062
Enrolled Managed Care Organization (MCO):	7,288
Commonwealth Coordinate Care (CCC):	431
In PACE Program <sup>4</sup> :	23
Dually Eligible Medicare Enrollees <sup>5</sup> :	1,696
In Nursing Facility <sup>6</sup> :	193
In Home/Community-based Waiver <sup>7</sup> :	460
In Money Follows the Person Program (MFP):	0
Total Costs for All recipients <sup>8</sup> :	\$45,157,150



Covered Population <sup>9</sup>	Number	Percent <sup>10</sup>
Adults	930	9%
Aged	549	5%
Blind and Disabled	1,305	12%
Children	5,852	54%
Other	1,914	18%
SMI GAP	34	0%
Pregnant women	254	2%

Service Categories	Total cost	Recipients <sup>11</sup>
Acute Care	\$5,715,467	2,259
Behavioral Health	\$5,176,442	610
Dental	\$359,272	3,078
Long Term Care <sup>12</sup>	\$5,384,899	458
MCO Payments <sup>13</sup>	\$21,713,613	7,509
Pharmacy	\$465,564	1,421
Primary Care <sup>14</sup>	\$6,341,894	3,496

regnant women	28 .	270
Age Group <sup>15</sup>	Number	Percent <sup>10</sup>
0-20 years	6,230	58%
21-64 years	3,532	33%
65+ years	1,042	10%
85+ years	223	2%

**Most Utilized Hospitals** 

Medallion 3 Plans Operating in State <sup>10</sup>		
Virginia Premier Health Plan		
Optima Family Care		
Anthem		

**Most Utilized Nursing Facilities** 

University of Virginia Hospital
Martha Jefferson Hospital
Sentara RMH Medical Center
University of Virginia Health Sciences System

#### Grace Health and Rehabilitation of Greene County Charlottesville Health and Rehabilitation

Trinity Mission Health and Rehabilitation

The Laurels of Charlottesville

Poplar Springs Hospital

Envoy At The Village

<sup>1</sup> This data is deemed reliable, however, due to the transient nature of the population and exacting geographic boundaries of the districts, there may be some variation in the data.

Figures based on all enrollees with a valid Virginia zip code; individuals enrolled under a temporary detention order are not included

<sup>&</sup>lt;sup>3</sup> Fee-for-Service includes individuals enrolled in adult care residences

<sup>&</sup>lt;sup>4</sup> Individuals are mutually exclusive between FFS, CCC, PACE or MCO categories

<sup>&</sup>lt;sup>5</sup> Based on any Medicare insurance, Part A, Part B or Parts A and B; individuals may be included in FFS, CCC or PACE counts

<sup>&</sup>lt;sup>6</sup> Includes skilled nursing facilities and intermediate care facilities; individuals included in FFS or CCC counts

<sup>&</sup>lt;sup>7</sup> Individuals in waivers may be included in FFS, CCC or MCO counts

<sup>&</sup>lt;sup>8</sup> Excludes transportation and other per member per month costs

<sup>&</sup>lt;sup>9</sup> Full coverage groups may include emergency (i.e., short term) Medicaid enrollees; Adults include adults in low-income families with children categories, former foster care and adult refugees; Children does not include children in blind, disabled, or pregnant women categories; Other includes individuals enrolled in limited benefit categories such as family planning services, the SMI GAP program and certain Medicare beneficiaries; SMI Gap is a sub-category of Other

<sup>10</sup> Numbers may not add up to 100% due to rounding

<sup>11</sup> Recipients are unduplicated within each category but may be duplicated between categories

<sup>&</sup>lt;sup>12</sup> Includes skilled nursing facilities, intermediate care facilities, home health, consumer directed services and assessments

<sup>&</sup>lt;sup>13</sup> Includes capitation payments to plans

<sup>&</sup>lt;sup>14</sup> Includes laboratory, x-ray, physician and other practitioner claims

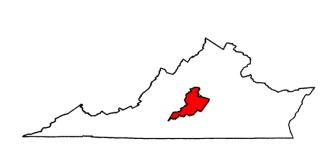
<sup>&</sup>lt;sup>15</sup> Age 85+ is a subset of the 65+ category

<sup>&</sup>lt;sup>16</sup>Does not include health plans participating in the CCC program: Humana, Virginia Premier Health Plan and Anthem

Comprised of all of Appomattox and Buckingham Counties; and part of Albemarle, Campbell, and Nelson Counties

(SFY 2015 Data Below)

	(SF Y ZUIS Data I
<b>Total District Population (2010):</b>	79,345
Medicaid/FAMIS Population <sup>2</sup> :	13,816
Population with Medicaid or FAMIS:	17%
Enrolled Fee-for-Service (FFS) <sup>3</sup> :	4,565
Enrolled Managed Care Organization (MCO):	8,968
Commonwealth Coordinate Care (CCC):	261
In PACE Program <sup>4</sup> :	22
Dually Eligible Medicare Enrollees <sup>5</sup> :	2,777
In Nursing Facility <sup>6</sup> :	314
In Home/Community-based Waiver <sup>7</sup> :	655
In Money Follows the Person Program (MFP):	0
Total Costs for All recipients <sup>8</sup> :	\$70,763,181



Covered Population <sup>9</sup>	Number	Percent <sup>10</sup>
Adults	1,267	9%
Aged	761	6%
Blind and Disabled	2,204	16%
Children	6,536	47%
Other	2,709	20%
SMI GAP	35	0%
Pregnant women	339	2%

Service Categories	Total cost	Recipients <sup>11</sup>
Acute Care	\$6,374,689	2,690
Behavioral Health	\$9,856,897	1,159
Dental	\$179,591	3,480
Long Term Care <sup>12</sup>	\$9,875,379	680
MCO Payments <sup>13</sup>	\$30,412,020	8,912
Pharmacy	\$570,147	2,155
Primary Care <sup>14</sup>	\$13,494,457	4,378

Age Group <sup>15</sup>	Number	Percent <sup>10</sup>
0-20 years	7,116	52%
21-64 years	5,099	37%
65+ years	1,601	12%
85+ years	326	2%

Medallion 3 Plans Operating in State <sup>16</sup>
Virginia Premier Health Plan
Optima Family Care

Most Utilized Hospitals
Virginia Baptist Hospital
University of Virginia Hospital
Poplar Springs Hospital
Southside Community Hospital Association
Centera Health, Inc.

Most Utilized Nursing Facilities
Autumn Care of Altavista
Lovingston Health and Rehabilitation Center
Appomattox Health and Rehabilitation Center
Lynchburg Health Rehabilitation Center
Liberty Ridge Health and Rehabilitation Center.

<sup>1</sup> This data is deemed reliable, however, due to the transient nature of the population and exacting geographic boundaries of the districts, there may be some variation in the data.

<sup>&</sup>lt;sup>2</sup> Figures based on all enrollees with a valid Virginia zip code; individuals enrolled under a temporary detention order are not included

<sup>&</sup>lt;sup>3</sup> Fee-for-Service includes individuals enrolled in adult care residences

<sup>&</sup>lt;sup>4</sup> Individuals are mutually exclusive between FFS, CCC, PACE or MCO categories

<sup>&</sup>lt;sup>5</sup> Based on any Medicare insurance, Part A, Part B or Parts A and B; individuals may be included in FFS, CCC or PACE counts

<sup>&</sup>lt;sup>6</sup> Includes skilled nursing facilities and intermediate care facilities; individuals included in FFS or CCC counts

<sup>&</sup>lt;sup>7</sup> Individuals in waivers may be included in FFS, CCC or MCO counts

<sup>&</sup>lt;sup>8</sup> Excludes transportation and other per member per month costs

<sup>&</sup>lt;sup>9</sup> Full coverage groups may include emergency (i.e., short term) Medicaid enrollees; **Adults** include adults in low-income families with children categories, former foster care and adult refugees; **Children** does not include children in blind, disabled, or pregnant women categories; **Other** includes individuals enrolled in limited benefit categories such as family planning services, the SMI GAP program and certain Medicare beneficiaries; **SMI Gap** is a sub-category of **Other** 

<sup>10</sup> Numbers may not add up to 100% due to rounding

<sup>&</sup>lt;sup>11</sup> Recipients are unduplicated within each category but may be duplicated between categories

<sup>&</sup>lt;sup>12</sup> Includes skilled nursing facilities, intermediate care facilities, home health, consumer directed services and assessments

<sup>&</sup>lt;sup>13</sup> Includes capitation payments to plans

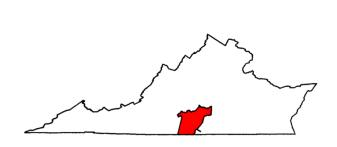
<sup>&</sup>lt;sup>14</sup> Includes laboratory, x-ray, physician and other practitioner claims

<sup>&</sup>lt;sup>15</sup> Age 85+ is a subset of the 65+ category

<sup>&</sup>lt;sup>16</sup>Does not include health plans participating in the CCC program: Humana, Virginia Premier Health Plan and Anthem

Comprised of all of Charlotte, Halifax, and Prince Edward Counties; and part of Campbell County (SFY 2015 Data Below)

<b>Total District Population (2010):</b>	79,219
Medicaid/FAMIS Population <sup>2</sup> :	19,047
Population with Medicaid or FAMIS:	24%
Enrolled Fee-for-Service (FFS) <sup>3</sup> :	6,964
Enrolled Managed Care Organization (MCO):	11,768
Commonwealth Coordinate Care (CCC):	282
In PACE Program <sup>4</sup> :	33
Dually Eligible Medicare Enrollees <sup>5</sup> :	4,444
In Nursing Facility <sup>6</sup> :	625
In Home/Community-based Waiver <sup>7</sup> :	879
In Money Follows the Person Program (MFP):	5
Total Costs for All recipients <sup>8</sup> :	\$102,825,045



Covered Population <sup>9</sup>	Number	Percent <sup>10</sup>
Adults	1,605	8%
Aged	1,427	7%
Blind and Disabled	3,425	18%
Children	8,330	44%
Other	3,868	20%
SMI GAP	74	0%
Pregnant women	392	2%

Service Categories	Total cost	Recipients <sup>11</sup>
Acute Care	\$11,077,252	4,358
Behavioral Health	\$9,900,371	1,339
Dental	\$313,964	5,347
Long Term Care <sup>12</sup>	\$23,503,720	1,245
MCO Payments <sup>13</sup>	\$42,988,751	11,817
Pharmacy	\$880,574	3,155
Primary Care <sup>14</sup>	\$14,160,414	6,807

Pregnant women	392	270
Age Group <sup>15</sup>	Number	Percent <sup>10</sup>
0-20 years	9,198	48%
21-64 years	7,173	38%
65+ years	2,676	14%
85+ years	638	3%

Medallion 3 Plans Operating in State <sup>16</sup>
Optima Family Care
Anthem
Virginia Premier Health Plan

Most Utilized Hospitals	<b>Utilized Hospita</b>	$\mathbf{S}$
-------------------------	-------------------------	--------------

Halifax Regional Hospital

Poplar Springs Hospital

Southside Community Hospital Association

Virginia Baptist Hospital

Virginia Commonwealth University Health Systems

#### **Most Utilized Nursing Facilities**

The Woodview

Trinity Mission of Farmville Health

Berry Hill Nursing Home

Wayland Nursing and Rehabilitation Center

The Woodland, Inc.

<sup>&</sup>lt;sup>1</sup> This data is deemed reliable, however, due to the transient nature of the population and exacting geographic boundaries of the districts, there may be some variation in the data.

<sup>&</sup>lt;sup>2</sup> Figures based on all enrollees with a valid Virginia zip code; individuals enrolled under a temporary detention order are not included

<sup>&</sup>lt;sup>3</sup> Fee-for-Service includes individuals enrolled in adult care residences

<sup>&</sup>lt;sup>4</sup> Individuals are mutually exclusive between FFS, CCC, PACE or MCO categories

<sup>&</sup>lt;sup>5</sup> Based on any Medicare insurance, Part A, Part B or Parts A and B; individuals may be included in FFS, CCC or PACE counts

<sup>&</sup>lt;sup>6</sup> Includes skilled nursing facilities and intermediate care facilities; individuals included in FFS or CCC counts

<sup>&</sup>lt;sup>7</sup> Individuals in waivers may be included in FFS, CCC or MCO counts

<sup>&</sup>lt;sup>8</sup> Excludes transportation and other per member per month costs

<sup>&</sup>lt;sup>9</sup> Full coverage groups may include emergency (i.e., short term) Medicaid enrollees; **Adults** include adults in low-income families with children categories, former foster care and adult refugees; **Children** does not include children in blind, disabled, or pregnant women categories; **Other** includes individuals enrolled in limited benefit categories such as family planning services, the SMI GAP program and certain Medicare beneficiaries; **SMI Gap** is a sub-category of **Other** 

<sup>10</sup> Numbers may not add up to 100% due to rounding

<sup>11</sup> Recipients are unduplicated within each category but may be duplicated between categories

<sup>&</sup>lt;sup>12</sup> Includes skilled nursing facilities, intermediate care facilities, home health, consumer directed services and assessments

<sup>&</sup>lt;sup>13</sup> Includes capitation payments to plans

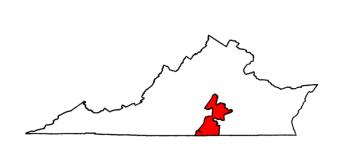
<sup>&</sup>lt;sup>14</sup> Includes laboratory, x-ray, physician and other practitioner claims

<sup>&</sup>lt;sup>15</sup> Age 85+ is a subset of the 65+ category

<sup>&</sup>lt;sup>16</sup>Does not include health plans participating in the CCC program: Humana, Virginia Premier Health Plan and Anthem

Comprised of Amelia, Cumberland, Mecklenburg, and Nottoway Counties; and part of Lunenburg County (SFY 2015 Data Below)

<b>Total District Population (2010):</b>	79,792
Medicaid/FAMIS Population <sup>2</sup> :	24,016
Population with Medicaid or FAMIS:	30%
Enrolled Fee-for-Service (FFS) <sup>3</sup> :	7,547
Enrolled Managed Care Organization (MCO):	15,393
Commonwealth Coordinate Care (CCC):	1,039
In PACE Program <sup>4</sup> :	37
Dually Eligible Medicare Enrollees <sup>5</sup> :	5,375
In Nursing Facility <sup>6</sup> :	811
In Home/Community-based Waiver <sup>7</sup> :	921
In Money Follows the Person Program (MFP):	1
Total Costs for All recipients <sup>8</sup> :	\$138,173,807



Covered Population <sup>9</sup>	Number	Percent <sup>10</sup>
Adults	2,113	9%
Aged	1,845	8%
Blind and Disabled	3,742	16%
Children	11,188	47%
Other	4,670	19%
SMI GAP	64	0%
Pregnant women	458	2%

1 regiment ( onien	150	270
Age Group <sup>15</sup>	Number	Percent <sup>10</sup>
0-20 years	12,152	51%
21-64 years	8,536	36%
65+ years	3,328	14%
85+ years	745	3%

Service Categories	Total cost	Recipients <sup>11</sup>
Acute Care	\$24,304,147	4,778
Behavioral Health	\$13,687,905	1,512
Dental	\$353,331	6,355
Long Term Care <sup>12</sup>	\$26,904,103	1,405
MCO Payments <sup>13</sup>	\$57,055,218	16,225
Pharmacy	\$1,165,829	3,508
Primary Care <sup>14</sup>	\$14,703,275	7,519

Medallion 3 Plans Operating in State <sup>16</sup>		
Optima Family Care		
Anthem		
Virginia Premier Health Plan		

3.6	W.T. (810		
Vlost	Utilize	ed Hos	snitals

Southside Community Hospital Association

#### Poplar Springs Hospital

Virginia Commonwealth University Health Systems

#### Piedmont Geriatric Hospital

Bon Secours St. Francis Medical Center

#### **Most Utilized Nursing Facilities**

Heritage Hall Blackstone

Chase City Nursing and Rehabilitation

Meadowview Terrace

Community Memorial Healthcenter

Heritage Hall Amelia

<sup>&</sup>lt;sup>1</sup> This data is deemed reliable, however, due to the transient nature of the population and exacting geographic boundaries of the districts, there may be some variation in the data.

<sup>&</sup>lt;sup>2</sup> Figures based on all enrollees with a valid Virginia zip code; individuals enrolled under a temporary detention order are not included

<sup>&</sup>lt;sup>3</sup> Fee-for-Service includes individuals enrolled in adult care residences

<sup>&</sup>lt;sup>4</sup> Individuals are mutually exclusive between FFS, CCC, PACE or MCO categories

<sup>&</sup>lt;sup>5</sup> Based on any Medicare insurance, Part A, Part B or Parts A and B; individuals may be included in FFS, CCC or PACE counts

<sup>&</sup>lt;sup>6</sup> Includes skilled nursing facilities and intermediate care facilities; individuals included in FFS or CCC counts

<sup>&</sup>lt;sup>7</sup> Individuals in waivers may be included in FFS, CCC or MCO counts

<sup>&</sup>lt;sup>8</sup> Excludes transportation and other per member per month costs

<sup>&</sup>lt;sup>9</sup> Full coverage groups may include emergency (i.e., short term) Medicaid enrollees; **Adults** include adults in low-income families with children categories, former foster care and adult refugees; **Children** does not include children in blind, disabled, or pregnant women categories; **Other** includes individuals enrolled in limited benefit categories such as family planning services, the SMI GAP program and certain Medicare beneficiaries; **SMI Gap** is a sub-category of **Other** 

<sup>10</sup> Numbers may not add up to 100% due to rounding

<sup>&</sup>lt;sup>11</sup> Recipients are unduplicated within each category but may be duplicated between categories

<sup>&</sup>lt;sup>12</sup> Includes skilled nursing facilities, intermediate care facilities, home health, consumer directed services and assessments

<sup>&</sup>lt;sup>13</sup> Includes capitation payments to plans


<sup>&</sup>lt;sup>14</sup> Includes laboratory, x-ray, physician and other practitioner claims

<sup>&</sup>lt;sup>15</sup> Age 85+ is a subset of the 65+ category

<sup>&</sup>lt;sup>16</sup>Does not include health plans participating in the CCC program: Humana, Virginia Premier Health Plan and Anthem

Comprised of part of Chesterfield, Henrico, and Prince George Counties; and part of the City of Hopewell (SFY 2015 Data Below)

<b>Total District Population (2010):</b>	79,677
<b>Medicaid/FAMIS Population<sup>2</sup>:</b>	15,342
<b>Population with Medicaid or FAMIS:</b>	19%
Enrolled Fee-for-Service (FFS) <sup>3</sup> :	3,533
Enrolled Managed Care Organization (MCO):	11,290
Commonwealth Coordinate Care (CCC):	502
In PACE Program <sup>4</sup> :	17
Dually Eligible Medicare Enrollees <sup>5</sup> :	1,655
In Nursing Facility <sup>6</sup> :	317
In Home/Community-based Waiver <sup>7</sup> :	404
In Money Follows the Person Program (MFP):	4
Total Costs for All recipients <sup>8</sup> :	\$76,960,466



Covered Population <sup>9</sup>	Number	Percent <sup>10</sup>
Adults	1,688	11%
Aged	482	3%
Blind and Disabled	1,678	11%
Children	8,787	57%
Other	2,272	15%
SMI GAP	31	0%
Pregnant women	435	3%

Acute Care	\$0,397,236	2,213
<b>Behavioral Health</b>	\$9,313,372	797
Dental	\$228,979	4,969
Long Term Care <sup>12</sup>	\$13,076,218	426
MCO Payments <sup>13</sup>	\$34,458,340	11,022
Pharmacy	\$686,301	1,687
Primary Care <sup>14</sup>	\$12,800,018	3,859
Medallion 3 Plans Operating in State <sup>16</sup>		

Age Group <sup>15</sup>	Number	Percent <sup>10</sup>
0-20 years	9,340	61%
21-64 years	5,166	34%
65+ years	836	5%
85+ years	188	1%

Medallion 3 Plans Operating in State		
Anthem		
Coventry Cares of Virginia		
Optima Family Care		
Virginia Premier Health Plan		

#### **Most Utilized Hospitals**

Virginia Commonwealth University Health Systems

#### Chippenham Johnston-Willis

Bon Secours St. Francis Medical Center

#### John Randolph Medical Center

Poplar Springs Hospital

#### **Most Utilized Nursing Facilities**

Hopewell Health Care Center

Riverview on the Appomattox Health and Rehabilitation

Lucy Corr Nursing Home

Colonial Heights Health Care Center

Henrico Health Care Center

<sup>&</sup>lt;sup>1</sup> This data is deemed reliable, however, due to the transient nature of the population and exacting geographic boundaries of the districts, there may be some variation in the data.

<sup>&</sup>lt;sup>2</sup> Figures based on all enrollees with a valid Virginia zip code; individuals enrolled under a temporary detention order are not included

<sup>&</sup>lt;sup>3</sup> Fee-for-Service includes individuals enrolled in adult care residences

<sup>&</sup>lt;sup>4</sup> Individuals are mutually exclusive between FFS, CCC, PACE or MCO categories

<sup>&</sup>lt;sup>5</sup> Based on any Medicare insurance, Part A, Part B or Parts A and B; individuals may be included in FFS, CCC or PACE counts

<sup>&</sup>lt;sup>6</sup> Includes skilled nursing facilities and intermediate care facilities; individuals included in FFS or CCC counts

<sup>&</sup>lt;sup>7</sup> Individuals in waivers may be included in FFS, CCC or MCO counts

<sup>&</sup>lt;sup>8</sup> Excludes transportation and other per member per month costs

<sup>&</sup>lt;sup>9</sup> Full coverage groups may include emergency (i.e., short term) Medicaid enrollees; **Adults** include adults in low-income families with children categories, former foster care and adult refugees; **Children** does not include children in blind, disabled, or pregnant women categories; **Other** includes individuals enrolled in limited benefit categories such as family planning services, the SMI GAP program and certain Medicare beneficiaries; **SMI Gap** is a sub-category of **Other** 

<sup>&</sup>lt;sup>10</sup> Numbers may not add up to 100% due to rounding

<sup>11</sup> Recipients are unduplicated within each category but may be duplicated between categories

<sup>&</sup>lt;sup>12</sup> Includes skilled nursing facilities, intermediate care facilities, home health, consumer directed services and assessments

<sup>&</sup>lt;sup>13</sup> Includes capitation payments to plans

<sup>&</sup>lt;sup>14</sup> Includes laboratory, x-ray, physician and other practitioner claims

<sup>&</sup>lt;sup>15</sup> Age 85+ is a subset of the 65+ category

<sup>&</sup>lt;sup>16</sup>Does not include health plans participating in the CCC program: Humana, Virginia Premier Health Plan and Anthem

Comprised of the City of Petersburg; part of Chesterfield, Dinwiddie, and Prince George Counties; and part of the City of Hopewell

(SFY 2015 Data Below)

<b>Total District Population (2010):</b>	79,602
<b>Medicaid/FAMIS Population<sup>2</sup>:</b>	23,081
Population with Medicaid or FAMIS:	29%
Enrolled Fee-for-Service (FFS) <sup>3</sup> :	5,305
Enrolled Managed Care Organization (MCO):	16,460
Commonwealth Coordinate Care (CCC):	1,274
In PACE Program <sup>4</sup> :	42
Dually Eligible Medicare Enrollees <sup>5</sup> :	3,378
In Nursing Facility <sup>6</sup> :	437
In Home/Community-based Waiver <sup>7</sup> :	700
In Money Follows the Person Program (MFP):	17
Total Costs for All recipients <sup>8</sup> :	\$153,844,498



Covered Population <sup>9</sup>	Number	Percent <sup>10</sup>
Adults	2,777	12%
Aged	854	4%
Blind and Disabled	4,095	18%
Children	11,480	50%
Other	3,259	14%
SMI GAP	72	0%
Pregnant women	616	3%

Service Categories	Total cost	Recipients <sup>11</sup>
Acute Care	\$10,403,267	4,177
Behavioral Health	\$24,592,984	1,858
Dental	\$119,623	6,806
Long Term Care <sup>12</sup>	\$26,974,378	952
MCO Payments <sup>13</sup>	\$67,430,322	17,699
Pharmacy	\$986,250	3,070
Primary Care <sup>14</sup>	\$23,337,675	6,664

Age Group <sup>15</sup>	Number	Percent <sup>10</sup>
0-20 years	12,385	54%
21-64 years	9,009	39%
65+ years	1,687	7%
85+ years	298	1%

Medallion 3 Plans Operating in State <sup>10</sup>		
Anthem		
Optima Family Care		
Coventry Cares of Virginia		
Virginia Premier Health Plan		

#### **Most Utilized Hospitals**

Southside Regional Medical Center

Virginia Commonwealth University Health Systems

Poplar Springs Hospital

Chippenham Johnston-Willis

John Randolph Medical Center

#### **Most Utilized Nursing Facilities**

Golden Livingcenter - Petersburg

Battlefield Park Convalescent Center

Hiram W Davis Medical Center

Dinwiddie Health and Rehabilitation Center

Hiram W Davis Medical Center ICF

<sup>&</sup>lt;sup>1</sup> This data is deemed reliable, however, due to the transient nature of the population and exacting geographic boundaries of the districts, there may be some variation in the data.

<sup>&</sup>lt;sup>2</sup> Figures based on all enrollees with a valid Virginia zip code; individuals enrolled under a temporary detention order are not included

<sup>&</sup>lt;sup>3</sup> Fee-for-Service includes individuals enrolled in adult care residences

<sup>&</sup>lt;sup>4</sup> Individuals are mutually exclusive between FFS, CCC, PACE or MCO categories

<sup>&</sup>lt;sup>5</sup> Based on any Medicare insurance, Part A, Part B or Parts A and B; individuals may be included in FFS, CCC or PACE counts

<sup>&</sup>lt;sup>6</sup> Includes skilled nursing facilities and intermediate care facilities; individuals included in FFS or CCC counts

<sup>&</sup>lt;sup>7</sup> Individuals in waivers may be included in FFS, CCC or MCO counts

<sup>&</sup>lt;sup>8</sup> Excludes transportation and other per member per month costs

<sup>&</sup>lt;sup>9</sup> Full coverage groups may include emergency (i.e., short term) Medicaid enrollees; **Adults** include adults in low-income families with children categories, former foster care and adult refugees; **Children** does not include children in blind, disabled, or pregnant women categories; **Other** includes individuals enrolled in limited benefit categories such as family planning services, the SMI GAP program and certain Medicare beneficiaries; **SMI Gap** is a sub-category of **Other** 

<sup>10</sup> Numbers may not add up to 100% due to rounding

<sup>&</sup>lt;sup>11</sup> Recipients are unduplicated within each category but may be duplicated between categories

<sup>&</sup>lt;sup>12</sup> Includes skilled nursing facilities, intermediate care facilities, home health, consumer directed services and assessments

<sup>&</sup>lt;sup>13</sup> Includes capitation payments to plans

<sup>&</sup>lt;sup>14</sup> Includes laboratory, x-ray, physician and other practitioner claims


<sup>&</sup>lt;sup>15</sup> Age 85+ is a subset of the 65+ category

<sup>&</sup>lt;sup>16</sup>Does not include health plans participating in the CCC program: Humana, Virginia Premier Health Plan and Anthem

Comprised of part of the Cities of Franklin and Suffolk; and part of Isle of Wight, Prince George, Southampton, Surry, and Sussex Counties

(SFY 2015 Data Below)

<b>Total District Population (2010):</b>	79,262
<b>Medicaid/FAMIS Population<sup>2</sup>:</b>	12,528
<b>Population with Medicaid or FAMIS:</b>	16%
Enrolled Fee-for-Service (FFS) <sup>3</sup> :	3,609
Enrolled Managed Care Organization (MCO):	8,223
Commonwealth Coordinate Care (CCC):	690
In PACE Program <sup>4</sup> :	6
Dually Eligible Medicare Enrollees <sup>5</sup> :	2,169
In Nursing Facility <sup>6</sup> :	404
In Home/Community-based Waiver <sup>7</sup> :	551
In Money Follows the Person Program (MFP):	6
Total Costs for All recipients <sup>8</sup> :	\$71,178,775



Covered Population9	Number	Percent <sup>10</sup>
Adults	1,421	11%
Aged	756	6%
Blind and Disabled	1,786	14%
Children	6,048	48%
Other	2,246	18%
SMI GAP	37	0%
Pregnant women	271	2%

Service Categories	Total cost	Recipients <sup>11</sup>
Acute Care	\$5,417,062	2,252
Behavioral Health	\$6,059,785	692
Dental	\$115,746	3,210
Long Term Care <sup>12</sup>	\$16,197,493	916
MCO Payments <sup>13</sup>	\$31,123,926	8,953
Pharmacy	\$687,641	2,026
Primary Care <sup>14</sup>	\$11,577,123	4,087

Age Group <sup>15</sup>	Number	Percent <sup>10</sup>
0-20 years	6,499	52%
21-64 years	4,710	38%
65+ years	1,319	11%
85+ years	350	3%

Medallion 3 Plans Operating in State <sup>16</sup>		
Anthem		
Optima Family Care		

#### **Most Utilized Hospitals**

Louise Obici Memorial Hospital

Southside Regional Medical Center

Virginia Commonwealth University Health Systems

Riverside Hospital

Riverside Behavioral Health Center

#### **Most Utilized Nursing Facilities**

Windsor Facility Operations LLC

Waverly Health Care Center

Southampton Memorial East Pavilion

Riverside Convalescent Center-Smithfield

Autumn Care of Suffolk

<sup>&</sup>lt;sup>1</sup> This data is deemed reliable, however, due to the transient nature of the population and exacting geographic boundaries of the districts, there may be some variation in the data.

<sup>&</sup>lt;sup>2</sup> Figures based on all enrollees with a valid Virginia zip code; individuals enrolled under a temporary detention order are not included

<sup>&</sup>lt;sup>3</sup> Fee-for-Service includes individuals enrolled in adult care residences

<sup>&</sup>lt;sup>4</sup> Individuals are mutually exclusive between FFS, CCC, PACE or MCO categories

<sup>&</sup>lt;sup>5</sup> Based on any Medicare insurance, Part A, Part B or Parts A and B; individuals may be included in FFS, CCC or PACE counts

<sup>&</sup>lt;sup>6</sup> Includes skilled nursing facilities and intermediate care facilities; individuals included in FFS or CCC counts

<sup>&</sup>lt;sup>7</sup> Individuals in waivers may be included in FFS, CCC or MCO counts

<sup>&</sup>lt;sup>8</sup> Excludes transportation and other per member per month costs

<sup>&</sup>lt;sup>9</sup> Full coverage groups may include emergency (i.e., short term) Medicaid enrollees; Adults include adults in low-income families with children categories, former foster care and adult refugees; Children does not include children in blind, disabled, or pregnant women categories; Other includes individuals enrolled in limited benefit categories such as family planning services, the SMI GAP program and certain Medicare beneficiaries; SMI Gap is a sub-category of Other
<sup>10</sup> Numbers may not add up to 100% due to rounding

<sup>&</sup>lt;sup>11</sup> Recipients are unduplicated within each category but may be duplicated between categories

<sup>&</sup>lt;sup>12</sup> Includes skilled nursing facilities, intermediate care facilities, home health, consumer directed services and assessments

<sup>&</sup>lt;sup>13</sup> Includes capitation payments to plans

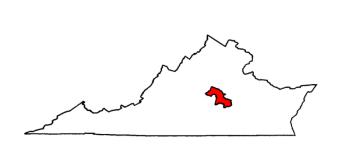
<sup>&</sup>lt;sup>14</sup> Includes laboratory, x-ray, physician and other practitioner claims

<sup>&</sup>lt;sup>15</sup> Age 85+ is a subset of the 65+ category

<sup>&</sup>lt;sup>16</sup>Does not include health plans participating in the CCC program: Humana, Virginia Premier Health Plan and Anthem

Comprised of all of Powhatan County; and part of Chesterfield, Fluvanna, and Goochland Counties (SFY 2015 Data Below)

<b>Total District Population (2010):</b>	79,364
<b>Medicaid/FAMIS Population<sup>2</sup>:</b>	7,353
Population with Medicaid or FAMIS:	9%
Enrolled Fee-for-Service (FFS) <sup>3</sup> :	2,083
Enrolled Managed Care Organization (MCO):	4,925
Commonwealth Coordinate Care (CCC):	337
In PACE Program <sup>4</sup> :	8
Dually Eligible Medicare Enrollees <sup>5</sup> :	1,105
In Nursing Facility <sup>6</sup> :	202
In Home/Community-based Waiver <sup>7</sup> :	352
In Money Follows the Person Program (MFP):	0
Total Costs for All recipients <sup>8</sup> :	\$38,061,422



Covered Population <sup>9</sup>	Number	Percent <sup>10</sup>
Adults	682	9%
Aged	375	5%
Blind and Disabled	964	13%
Children	3,898	53%
Other	1,255	17%
SMI GAP	17	0%
Pregnant women	179	2%

Acute Care	\$3,900,520	1,387
<b>Behavioral Health</b>	\$4,665,061	439
Dental	\$207,014	2,200
Long Term Care <sup>12</sup>	\$6,162,396	386
MCO Payments <sup>13</sup>	\$15,722,119	5,320
Pharmacy	\$615,264	1,031
Primary Care <sup>14</sup>	\$6,789,048	2,352
Modellian 2 Plans Operating in State 16		

Age Group <sup>15</sup>	Number	Percent <sup>10</sup>
0-20 years	4,210	57%
21-64 years	2,479	34%
65+ years	664	9%
85+ years	199	3%

Medallion 3 Plans Operating in State <sup>16</sup>	
Anthem	
Optima Family Care	
Virginia Premier Health Plan	
Coventry Cares of Virginia	

#### **Most Utilized Hospitals**

Bon Secours St. Francis Medical Center

Chippenham Johnston-Willis

University of Virginia Hospital

Henrico Doctors Hospital

Virginia Commonwealth University Health Systems

#### **Most Utilized Nursing Facilities**

Envoy of Goochland LLC

Envoy At The Village

Lucy Corr Nursing Home

Lexington Court Rehabilitation Health Center LLC

The Laurels of Willow Creek

<sup>&</sup>lt;sup>1</sup> This data is deemed reliable, however, due to the transient nature of the population and exacting geographic boundaries of the districts, there may be some variation in the data.

<sup>&</sup>lt;sup>2</sup> Figures based on all enrollees with a valid Virginia zip code; individuals enrolled under a temporary detention order are not included

<sup>&</sup>lt;sup>3</sup> Fee-for-Service includes individuals enrolled in adult care residences

<sup>&</sup>lt;sup>4</sup> Individuals are mutually exclusive between FFS, CCC, PACE or MCO categories

<sup>&</sup>lt;sup>5</sup> Based on any Medicare insurance, Part A, Part B or Parts A and B; individuals may be included in FFS, CCC or PACE counts

<sup>&</sup>lt;sup>6</sup> Includes skilled nursing facilities and intermediate care facilities; individuals included in FFS or CCC counts

<sup>&</sup>lt;sup>7</sup> Individuals in waivers may be included in FFS, CCC or MCO counts

<sup>&</sup>lt;sup>8</sup> Excludes transportation and other per member per month costs

<sup>&</sup>lt;sup>9</sup> Full coverage groups may include emergency (i.e., short term) Medicaid enrollees; **Adults** include adults in low-income families with children categories, former foster care and adult refugees; **Children** does not include children in blind, disabled, or pregnant women categories; **Other** includes individuals enrolled in limited benefit categories such as family planning services, the SMI GAP program and certain Medicare beneficiaries; **SMI Gap** is a sub-category of **Other**<sup>10</sup> Numbers may not add up to 100% due to rounding

<sup>11</sup> Recipients are unduplicated within each category but may be duplicated between categories

<sup>&</sup>lt;sup>12</sup> Includes skilled nursing facilities, intermediate care facilities, home health, consumer directed services and assessments

<sup>&</sup>lt;sup>13</sup> Includes capitation payments to plans

<sup>&</sup>lt;sup>14</sup> Includes laboratory, x-ray, physician and other practitioner claims


<sup>&</sup>lt;sup>15</sup> Age 85+ is a subset of the 65+ category

<sup>&</sup>lt;sup>16</sup>Does not include health plans participating in the CCC program: Humana, Virginia Premier Health Plan and Anthem

### Medicaid At-A-Glance<sup>1</sup> January 2016 – House District 66 Comprised of all of the City of Colonial Heights; and part of Chesterfield County

(SFY 2015 Data Below)

Total Population District (2010):	79,397
Medicaid/FAMIS Population <sup>2</sup> :	12,719
Population with Medicaid or FAMIS:	16%
Enrolled Fee-for-Service (FFS) <sup>3</sup> :	2,965
Enrolled Managed Care Organization (MCO):	9,312
Commonwealth Coordinate Care (CCC):	417
In PACE Program <sup>4</sup> :	25
Dually Eligible Medicare Enrollees <sup>5</sup> :	1,414
In Nursing Facility <sup>6</sup> :	244
In Home/Community-based Waiver <sup>7</sup> :	444
In Money Follows the Person Program (MFP):	1
Total Costs for All recipients <sup>8</sup> :	\$58,892,859



**Total cost** 

\$4,437,245

\$4,837,411

\$140,442

1,787

580 4,022

Covered Population <sup>9</sup>	Number	Percent <sup>10</sup>
Adults	1,525	12%
Aged	424	3%
Blind and Disabled	1,435	11%
Children	7,256	57%
Other	1,734	14%
SMI GAP	15	0%
Pregnant women	345	3%

Children	7,256	57%	Long Term Care <sup>12</sup>	\$7,758,268	405
Other	1,734	14%	MCO Payments <sup>13</sup>	\$28,349,467	9,221
SMI GAP	15	0%	Pharmacy	\$482,079	1,435
Pregnant women	345	3%	Primary Care <sup>14</sup>	\$12,887,948	3,202
Age Group <sup>15</sup>	Number	Percent <sup>10</sup>	Medallion 3 Plans	S Operating in Sta	ate <sup>16</sup>
0-20 years	7,726	61%	Anthem	1 3	
21-64 years	4,262	34%	Coventry Cares of Virginia		

Age Group <sup>15</sup>	Number	Percent <sup>10</sup>
0-20 years	7,726	61%
21-64 years	4,262	34%
65+ years	731	6%
85+ years	190	1%

**Most Utilized Hospitals** 

Virginia Premier Health Plan
Most Utilized Nursing Facilities

Virginia Commonwealth University Health Systems

Chippenham Johnston-Willis

Bon Secours St. Francis Medical Center

Southside Regional Medical Center

Poplar Springs Hospital

Colonial Heights Health Care Center

Chesterfield Healthcare Group, Inc.

Lucy Corr Nursing Home

Optima Family Care

**Service Categories** 

**Behavioral Health** 

**Acute Care** 

**Dental** 

Riverview on the Appomattox Health and Rehabilitation

Battlefield Park Convalescent Center

<sup>&</sup>lt;sup>1</sup> This data is deemed reliable, however, due to the transient nature of the population and exacting geographic boundaries of the districts, there may be some variation in the data.

Figures based on all enrollees with a valid Virginia zip code; individuals enrolled under a temporary detention order are not included

<sup>&</sup>lt;sup>3</sup> Fee-for-Service includes individuals enrolled in adult care residences

<sup>&</sup>lt;sup>4</sup> Individuals are mutually exclusive between FFS, CCC, PACE or MCO categories

<sup>&</sup>lt;sup>5</sup> Based on any Medicare insurance, Part A, Part B or Parts A and B; individuals may be included in FFS, CCC or PACE counts

<sup>&</sup>lt;sup>6</sup> Includes skilled nursing facilities and intermediate care facilities; individuals included in FFS or CCC counts

<sup>&</sup>lt;sup>7</sup> Individuals in waivers may be included in FFS, CCC or MCO counts

<sup>&</sup>lt;sup>8</sup> Excludes transportation and other per member per month costs

<sup>&</sup>lt;sup>9</sup> Full coverage groups may include emergency (i.e., short term) Medicaid enrollees; **Adults** include adults in low-income families with children categories, former foster care and adult refugees; Children does not include children in blind, disabled, or pregnant women categories; Other includes individuals enrolled in limited benefit categories such as family planning services, the SMI GAP program and certain Medicare beneficiaries; SMI Gap is a sub-category of Other

<sup>10</sup> Numbers may not add up to 100% due to rounding

<sup>11</sup> Recipients are unduplicated within each category but may be duplicated between categories

<sup>&</sup>lt;sup>12</sup> Includes skilled nursing facilities, intermediate care facilities, home health, consumer directed services and assessments

<sup>&</sup>lt;sup>13</sup> Includes capitation payments to plans

<sup>&</sup>lt;sup>14</sup> Includes laboratory, x-ray, physician and other practitioner claims

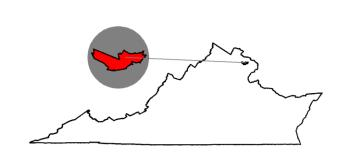
<sup>&</sup>lt;sup>15</sup> Age 85+ is a subset of the 65+ category

<sup>&</sup>lt;sup>16</sup>Does not include health plans participating in the CCC program: Humana, Virginia Premier Health Plan and Anthem

### Comprised of part of Fairfax and Loudoun Counties

(SFY 2015 Data Below)

<b>Total Population District (2010):</b>	79,633
Medicaid/FAMIS Population <sup>2</sup> :	5,850
Population with Medicaid or FAMIS:	<b>7%</b>
Enrolled Fee-for-Service (FFS) <sup>3</sup> :	1,798
Enrolled Managed Care Organization (MCO):	4,034
Commonwealth Coordinate Care (CCC):	12
In PACE Program <sup>4</sup> :	6
Dually Eligible Medicare Enrollees <sup>5</sup> :	922
In Nursing Facility <sup>6</sup> :	102
In Home/Community-based Waiver <sup>7</sup> :	290
In Money Follows the Person Program (MFP):	2
Total Costs for All recipients <sup>8</sup> :	\$31,281,275



Covered Population <sup>9</sup>	Number	Percent <sup>10</sup>
Adults	353	6%
Aged	656	11%
Blind and Disabled	520	9%
Children	3,475	59%
Other	682	12%
SMI GAP	7	0%
Pregnant women	164	3%

Age Group <sup>15</sup>	Number	Percent <sup>10</sup>
0-20 years	3,668	63%
21-64 years	1,332	23%
65+ years	850	15%
85+ years	182	3%

Service Categories	Total cost	Recipients <sup>11</sup>
Acute Care	\$3,375,514	941
Behavioral Health	\$833,250	152
Dental	\$172,021	1,986
Long Term Care <sup>12</sup>	\$10,882,612	324
MCO Payments <sup>13</sup>	\$8,633,776	4,057
Pharmacy	\$221,336	627
Primary Care <sup>14</sup>	\$7,162,767	1,894

Medallion 3 Plans Operating in State <sup>16</sup>		
Anthem		
INTotal Health		

### **Most Utilized Hospitals**

**INOVA Fairfax Hospital** 

Fair Oaks Hospital

Columbia Reston Hospital Center

Loudoun Memorial Hospital

**Dominion Hospital** 

### **Most Utilized Nursing Facilities**

Manor Care of Fair Oaks of Fairfax Virginia LLC

Commonwealth Health and Rehabilitation Center

Woodbine Rehabilitation Health Center LLC

Birmingham Green

Community Residence, Inc. - Snowflake ICF

<sup>&</sup>lt;sup>1</sup> This data is deemed reliable, however, due to the transient nature of the population and exacting geographic boundaries of the districts, there may be some variation in the data.

<sup>&</sup>lt;sup>2</sup> Figures based on all enrollees with a valid Virginia zip code; individuals enrolled under a temporary detention order are not included

<sup>&</sup>lt;sup>3</sup> Fee-for-Service includes individuals enrolled in adult care residences

<sup>&</sup>lt;sup>4</sup> Individuals are mutually exclusive between FFS, CCC, PACE or MCO categories

<sup>&</sup>lt;sup>5</sup> Based on any Medicare insurance, Part A, Part B or Parts A and B; individuals may be included in FFS, CCC or PACE counts

<sup>&</sup>lt;sup>6</sup> Includes skilled nursing facilities and intermediate care facilities; individuals included in FFS or CCC counts

<sup>&</sup>lt;sup>7</sup> Individuals in waivers may be included in FFS, CCC or MCO counts

<sup>&</sup>lt;sup>8</sup> Excludes transportation and other per member per month costs

<sup>&</sup>lt;sup>9</sup> Full coverage groups may include emergency (i.e., short term) Medicaid enrollees; **Adults** include adults in low-income families with children categories, former foster care and adult refugees; **Children** does not include children in blind, disabled, or pregnant women categories; **Other** includes individuals enrolled in limited benefit categories such as family planning services, the SMI GAP program and certain Medicare beneficiaries; **SMI Gap** is a sub-category of **Other** 

<sup>10</sup> Numbers may not add up to 100% due to rounding

<sup>&</sup>lt;sup>11</sup> Recipients are unduplicated within each category but may be duplicated between categories

<sup>&</sup>lt;sup>12</sup> Includes skilled nursing facilities, intermediate care facilities, home health, consumer directed services and assessments

<sup>&</sup>lt;sup>13</sup> Includes capitation payments to plans

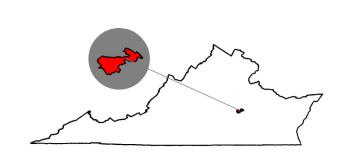
<sup>&</sup>lt;sup>14</sup> Includes laboratory, x-ray, physician and other practitioner claims

<sup>&</sup>lt;sup>15</sup> Age 85+ is a subset of the 65+ category

<sup>&</sup>lt;sup>16</sup>Does not include health plans participating in the CCC program: Humana, Virginia Premier Health Plan and Anthem

Comprised of part of Chesterfield and Henrico Counties; and part of the City of Richmond (SFY 2015 Data Below)

Total Population District (2010): Medicaid/FAMIS Population <sup>2</sup> :	79,611 4,792
Population with Medicaid or FAMIS:	6%
Enrolled Fee-for-Service (FFS) <sup>3</sup> :	1,472
Enrolled Managed Care Organization (MCO):	3,104
Commonwealth Coordinate Care (CCC):	209
In PACE Program <sup>4</sup> :	7
Dually Eligible Medicare Enrollees <sup>5</sup> :	787
In Nursing Facility <sup>6</sup> :	162
In Home/Community-based Waiver <sup>7</sup> :	323
In Money Follows the Person Program (MFP):	0
Total Costs for All recipients <sup>8</sup> :	\$35,190,981



Covered Population <sup>9</sup>	Number	Percent <sup>10</sup>
Adults	437	9%
Aged	284	6%
Blind and Disabled	709	15%
Children	2,499	52%
Other	731	15%
SMI GAP	6	0%
Pregnant women	132	3%

1 regnant women	132	370
Age Group <sup>15</sup>	Number	Percent <sup>10</sup>
0-20 years	2,668	56%
21-64 years	1,674	35%
65+ years	450	9%
85+ years	138	3%

Most Utilized Hospitals			
Chippenham Johnston-Willis			
Virginia Commonwealth University Health Systems			
Henrico Doctors Hospital			
St. Mary's Hospital of Richmond			
Poplar Springs Hospital			

Service Categories	Total cost	Recipients <sup>11</sup>
Acute Care	\$2,338,161	846
Behavioral Health	\$3,396,193	326
Dental	\$60,458	1,355
Long Term Care <sup>12</sup>	\$4,729,236	278
MCO Payments <sup>13</sup>	\$10,018,202	3,265
Pharmacy	\$624,499	734
Primary Care <sup>14</sup>	\$14,024,231	1,501

Medallion 3 Plans Operating in State <sup>16</sup>		
Anthem		
Coventry Cares of Virginia		
Optima Family Care		
Virginia Premier Health Plan		

### **Most Utilized Nursing Facilities**

The Laurels of Willow Creek

Lucy Corr Nursing Home

Westport Health Care Center

Beaufont Health Care Center

Golden Living Elizabeth Adam Crump Manor

<sup>&</sup>lt;sup>1</sup> This data is deemed reliable, however, due to the transient nature of the population and exacting geographic boundaries of the districts, there may be some variation in the data.

Figures based on all enrollees with a valid Virginia zip code; individuals enrolled under a temporary detention order are not included

<sup>&</sup>lt;sup>3</sup> Fee-for-Service includes individuals enrolled in adult care residences

<sup>&</sup>lt;sup>4</sup> Individuals are mutually exclusive between FFS, CCC, PACE or MCO categories

<sup>&</sup>lt;sup>5</sup> Based on any Medicare insurance, Part A, Part B or Parts A and B; individuals may be included in FFS, CCC or PACE counts

<sup>&</sup>lt;sup>6</sup> Includes skilled nursing facilities and intermediate care facilities; individuals included in FFS or CCC counts

<sup>&</sup>lt;sup>7</sup> Individuals in waivers may be included in FFS, CCC or MCO counts

<sup>&</sup>lt;sup>8</sup> Excludes transportation and other per member per month costs

<sup>&</sup>lt;sup>9</sup> Full coverage groups may include emergency (i.e., short term) Medicaid enrollees; Adults include adults in low-income families with children categories, former foster care and adult refugees; Children does not include children in blind, disabled, or pregnant women categories; Other includes individuals enrolled in limited benefit categories such as family planning services, the SMI GAP program and certain Medicare beneficiaries; SMI Gap is a sub-category of Other

<sup>10</sup> Numbers may not add up to 100% due to rounding

<sup>11</sup> Recipients are unduplicated within each category but may be duplicated between categories

<sup>&</sup>lt;sup>12</sup> Includes skilled nursing facilities, intermediate care facilities, home health, consumer directed services and assessments

<sup>&</sup>lt;sup>13</sup> Includes capitation payments to plans

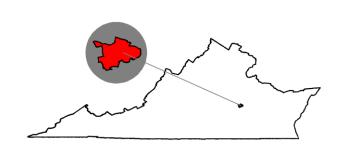
<sup>&</sup>lt;sup>14</sup> Includes laboratory, x-ray, physician and other practitioner claims

<sup>&</sup>lt;sup>15</sup> Age 85+ is a subset of the 65+ category

<sup>&</sup>lt;sup>16</sup>Does not include health plans participating in the CCC program: Humana, Virginia Premier Health Plan and Anthem

### Medicaid At-A-Glance<sup>1</sup> January 2016 – House District 69 Comprised of part of the City of Richmond; and part of Chesterfield County (SFY 2015 Data Below)

<b>Total Population District (2010):</b>	79,386
<b>Medicaid/FAMIS Population<sup>2</sup>:</b>	26,697
<b>Population with Medicaid or FAMIS:</b>	34%
Enrolled Fee-for-Service (FFS) <sup>3</sup> :	5,747
Enrolled Managed Care Organization (MCO):	19,409
Commonwealth Coordinate Care (CCC):	1,499
In PACE Program <sup>4</sup> :	42
Dually Eligible Medicare Enrollees <sup>5</sup> :	3,895
In Nursing Facility <sup>6</sup> :	676
In Home/Community-based Waiver <sup>7</sup> :	593
In Money Follows the Person Program (MFP):	13
Total Costs for All recipients <sup>8</sup> :	\$163,333,127



\$20,016,946

Covered Population <sup>9</sup>	Number	Percent <sup>10</sup>
Adults	2,965	11%
Aged	1,007	4%
Blind and Disabled	4,098	15%
Children	14,195	53%
Other	3,614	14%
SMI GAP	56	0%
Pregnant women	818	3%

ricute cure	Ψ=0,010,>.0	.,,,,
<b>Behavioral Health</b>	\$29,882,100	2,268
Dental	\$259,360	9,210
Long Term Care <sup>12</sup>	\$24,579,381	921
MCO Payments <sup>13</sup>	\$72,129,080	20,409
Pharmacy	\$1,048,281	2,706
Primary Care <sup>14</sup>	\$15,417,980	7,318
Medallion 3 Plans Operating in State <sup>16</sup>		

Age Group <sup>15</sup>	Number	Percent <sup>10</sup>
0-20 years	15,119	57%
21-64 years	9,535	36%
65+ years	2,043	8%
85+ years	367	1%

Medalion 3 Flans Operating in State
Anthem
Virginia Premier Health Plan
Coventry Cares of Virginia
Optima Family Care

### **Most Utilized Hospitals**

Virginia Commonwealth University Health Systems

#### Chippenham Johnston-Willis

Bon Secours St. Francis Medical Center

#### Henrico Doctors Hospital

St. Mary's Hospital of Richmond

### **Most Utilized Nursing Facilities**

**Envoy of Stratford Hills** 

Envoy of Westover Hills-Envoy of Richmond

The Virginia Home

Service Categories
Acute Care

Beaufont Health Care Center

Sitter and Barfoot Veterans Care Center

<sup>&</sup>lt;sup>1</sup> This data is deemed reliable, however, due to the transient nature of the population and exacting geographic boundaries of the districts, there may be some variation in the data.

<sup>&</sup>lt;sup>2</sup> Figures based on all enrollees with a valid Virginia zip code; individuals enrolled under a temporary detention order are not included

<sup>&</sup>lt;sup>3</sup> Fee-for-Service includes individuals enrolled in adult care residences

<sup>&</sup>lt;sup>4</sup> Individuals are mutually exclusive between FFS, CCC, PACE or MCO categories

<sup>&</sup>lt;sup>5</sup> Based on any Medicare insurance, Part A, Part B or Parts A and B; individuals may be included in FFS, CCC or PACE counts

<sup>&</sup>lt;sup>6</sup> Includes skilled nursing facilities and intermediate care facilities; individuals included in FFS or CCC counts

<sup>&</sup>lt;sup>7</sup> Individuals in waivers may be included in FFS, CCC or MCO counts

<sup>&</sup>lt;sup>8</sup> Excludes transportation and other per member per month costs

Full coverage groups may include emergency (i.e., short term) Medicaid enrollees; **Adults** include adults in low-income families with children categories, former foster care and adult refugees; **Children** does not include children in blind, disabled, or pregnant women categories; **Other** includes individuals enrolled in limited benefit categories such as family planning services, the SMI GAP program and certain Medicare beneficiaries; **SMI Gap** is a sub-category of **Other** 

<sup>&</sup>lt;sup>10</sup> Numbers may not add up to 100% due to rounding

<sup>11</sup> Recipients are unduplicated within each category but may be duplicated between categories

<sup>&</sup>lt;sup>12</sup> Includes skilled nursing facilities, intermediate care facilities, home health, consumer directed services and assessments

<sup>&</sup>lt;sup>13</sup> Includes capitation payments to plans

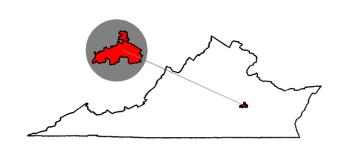
<sup>&</sup>lt;sup>14</sup> Includes laboratory, x-ray, physician and other practitioner claims

<sup>&</sup>lt;sup>15</sup> Age 85+ is a subset of the 65+ category

<sup>&</sup>lt;sup>16</sup>Does not include health plans participating in the CCC program: Humana, Virginia Premier Health Plan and Anthem

Comprised of part of Chesterfield and Henrico Counties; and part of the City of Richmond (SFY 2015 Data Below)

<b>Total Population District (2010):</b>	79,382
<b>Medicaid/FAMIS Population<sup>2</sup>:</b>	24,924
Population with Medicaid or FAMIS:	31%
Enrolled Fee-for-Service (FFS) <sup>3</sup> :	4,977
Enrolled Managed Care Organization (MCO):	19,007
Commonwealth Coordinate Care (CCC):	894
In PACE Program <sup>4</sup> :	46
Dually Eligible Medicare Enrollees <sup>5</sup> :	2,705
In Nursing Facility <sup>6</sup> :	199
In Home/Community-based Waiver <sup>7</sup> :	752
In Money Follows the Person Program (MFP):	10
Total Costs for All recipients <sup>8</sup> :	\$128,500,293



Covered Population <sup>9</sup>	Number	Percent <sup>10</sup>
Adults	2,648	11%
Aged	643	3%
Blind and Disabled	3,162	13%
Children	14,603	59%
Other	3,150	13%
SMI GAP	31	0%
Pregnant women	718	3%

Service Categories	Total cost	Recipients <sup>11</sup>
Acute Care	\$12,250,128	4,290
Behavioral Health	\$20,512,547	1,777
Dental	\$301,172	9,342
Long Term Care <sup>12</sup>	\$9,046,095	594
MCO Payments <sup>13</sup>	\$63,251,518	19,729
Pharmacy	\$790,728	2,552
Primary Care <sup>14</sup>	\$22,348,105	6,646

Age Group <sup>15</sup>	Number	Percent <sup>10</sup>
0-20 years	15,536	62%
21-64 years	8,032	32%
65+ years	1,356	5%
85+ years	233	1%

Medallion 3 Plans Operating in State <sup>28</sup>
Anthem
Virginia Premier Health Plan
Coventry Cares of Virginia
Optima Family Care

### **Most Utilized Hospitals**

Virginia Commonwealth University Health Systems

Chippenham Johnston-Willis

Bon Secours St. Francis Medical Center

Henrico Doctors Hospital

Most Utilized Nursing Facil	Ц	ties
-----------------------------	---	------

Envoy of Westover Hills-Envoy of Richmond

Lucy Corr Nursing Home

Sitter and Barfoot Veterans Care Center

**Envoy of Stratford Hills** 

<sup>&</sup>lt;sup>1</sup> This data is deemed reliable, however, due to the transient nature of the population and exacting geographic boundaries of the districts, there may be some variation in the data.

<sup>&</sup>lt;sup>2</sup> Figures based on all enrollees with a valid Virginia zip code; individuals enrolled under a temporary detention order are not included

<sup>&</sup>lt;sup>3</sup> Fee-for-Service includes individuals enrolled in adult care residences

<sup>&</sup>lt;sup>4</sup> Individuals are mutually exclusive between FFS, CCC, PACE or MCO categories

<sup>&</sup>lt;sup>5</sup> Based on any Medicare insurance, Part A, Part B or Parts A and B; individuals may be included in FFS, CCC or PACE counts

<sup>&</sup>lt;sup>6</sup> Includes skilled nursing facilities and intermediate care facilities; individuals included in FFS or CCC counts

<sup>&</sup>lt;sup>7</sup> Individuals in waivers may be included in FFS, CCC or MCO counts

<sup>&</sup>lt;sup>8</sup> Excludes transportation and other per member per month costs

<sup>&</sup>lt;sup>9</sup> Full coverage groups may include emergency (i.e., short term) Medicaid enrollees; **Adults** include adults in low-income families with children categories, former foster care and adult refugees; **Children** does not include children in blind, disabled, or pregnant women categories; **Other** includes individuals enrolled in limited benefit categories such as family planning services, the SMI GAP program and certain Medicare beneficiaries; **SMI Gap** is a sub-category of **Other** 

<sup>&</sup>lt;sup>10</sup> Numbers may not add up to 100% due to rounding

<sup>11</sup> Recipients are unduplicated within each category but may be duplicated between categories

<sup>&</sup>lt;sup>12</sup> Includes skilled nursing facilities, intermediate care facilities, home health, consumer directed services and assessments

<sup>&</sup>lt;sup>13</sup> Includes capitation payments to plans

<sup>&</sup>lt;sup>14</sup> Includes laboratory, x-ray, physician and other practitioner claims

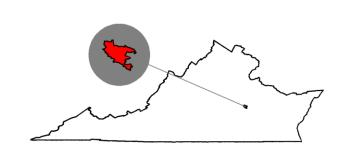
<sup>&</sup>lt;sup>15</sup> Age 85+ is a subset of the 65+ category

<sup>&</sup>lt;sup>16</sup>Does not include health plans participating in the CCC program: Humana, Virginia Premier Health Plan and Anthem

### Medicaid At-A-Glance<sup>1</sup> January 2016 – House District 71 Comprised of part of Henrico County; and part of the City of Richmond (SFY 2015 Data Below)

\$168,711,339

<b>Total Population District (2010):</b>	80,322
<b>Medicaid/FAMIS Population<sup>2</sup>:</b>	24,098
Population with Medicaid or FAMIS:	30%
Enrolled Fee-for-Service (FFS) <sup>3</sup> :	5,052
Enrolled Managed Care Organization (MCO):	17,488
Commonwealth Coordinate Care (CCC):	1,523
In PACE Program <sup>4</sup> :	35
Dually Eligible Medicare Enrollees <sup>5</sup> :	3,775
In Nursing Facility <sup>6</sup> :	314
In Home/Community-based Waiver <sup>7</sup> :	595
In Money Follows the Person Program (MFP):	3



Covered Population <sup>9</sup>	Number	Percent <sup>10</sup>
Adults	3,187	13%
Aged	915	4%
Blind and Disabled	4,502	19%
Children	11,517	48%
Other	3,479	14%
SMI GAP	107	0%
Pregnant women	498	2%

Service Categories	Total cost	Recipients <sup>11</sup>
Acute Care	\$16,427,545	4,918
<b>Behavioral Health</b>	\$50,697,860	3,640
Dental	\$188,096	7,597
Long Term Care <sup>12</sup>	\$12,214,287	766
MCO Payments <sup>13</sup>	\$77,762,133	19,807
Pharmacy	\$1,050,588	2,738
Primary Care <sup>14</sup>	\$10,370,830	7,089

_		
Age Group <sup>15</sup>	Number	Percent <sup>10</sup>
0-20 years	12,416	52%
21-64 years	9,761	41%
65+ years	1,921	8%
85+ years	331	1%

Medallion 3 Plans Operating in State <sup>16</sup>	
Anthem	
Virginia Premier Health Plan	
Optima Family Care	
Coventry Cares of Virginia	

### **Most Utilized Hospitals**

Virginia Commonwealth University Health Systems

### Chippenham Johnston-Willis

Total Costs for All recipients<sup>8</sup>:

Henrico Doctors Hospital

Richmond Community Hospital

### **Most Utilized Nursing Facilities**

Manor Care of Imperial Richmond, Virginia LLC

#### **Envoy of Stratford Hills**

Manor Care Stratford Hall of Rich Virginia LLC

Parham Health Care and Rehabilitation Center

<sup>&</sup>lt;sup>1</sup> This data is deemed reliable, however, due to the transient nature of the population and exacting geographic boundaries of the districts, there may be some variation in the data.

<sup>&</sup>lt;sup>2</sup> Figures based on all enrollees with a valid Virginia zip code; individuals enrolled under a temporary detention order are not included

<sup>&</sup>lt;sup>3</sup> Fee-for-Service includes individuals enrolled in adult care residences

<sup>&</sup>lt;sup>4</sup> Individuals are mutually exclusive between FFS, CCC, PACE or MCO categories

<sup>&</sup>lt;sup>5</sup> Based on any Medicare insurance, Part A, Part B or Parts A and B; individuals may be included in FFS, CCC or PACE counts

<sup>&</sup>lt;sup>6</sup> Includes skilled nursing facilities and intermediate care facilities; individuals included in FFS or CCC counts

<sup>&</sup>lt;sup>7</sup> Individuals in waivers may be included in FFS, CCC or MCO counts

<sup>&</sup>lt;sup>8</sup> Excludes transportation and other per member per month costs

<sup>&</sup>lt;sup>9</sup> Full coverage groups may include emergency (i.e., short term) Medicaid enrollees; **Adults** include adults in low-income families with children categories, former foster care and adult refugees; **Children** does not include children in blind, disabled, or pregnant women categories; **Other** includes individuals enrolled in limited benefit categories such as family planning services, the SMI GAP program and certain Medicare beneficiaries; **SMI Gap** is a sub-category of **Other** 

<sup>10</sup> Numbers may not add up to 100% due to rounding

<sup>11</sup> Recipients are unduplicated within each category but may be duplicated between categories

<sup>&</sup>lt;sup>12</sup> Includes skilled nursing facilities, intermediate care facilities, home health, consumer directed services and assessments

<sup>&</sup>lt;sup>13</sup> Includes capitation payments to plans

<sup>&</sup>lt;sup>14</sup> Includes laboratory, x-ray, physician and other practitioner claims

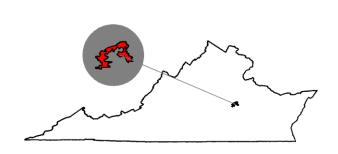
<sup>&</sup>lt;sup>15</sup> Age 85+ is a subset of the 65+ category

<sup>&</sup>lt;sup>16</sup>Does not include health plans participating in the CCC program: Humana, Virginia Premier Health Plan and Anthem

Comprised of part of Henrico County

(SFY 2015 Data Below)

<b>Total Population District (2010):</b>	80,764
Medicaid/FAMIS Population <sup>2</sup> :	8,498
Population with Medicaid or FAMIS:	11%
Enrolled Fee-for-Service (FFS) <sup>3</sup> :	2,123
Enrolled Managed Care Organization (MCO):	5,911
Commonwealth Coordinate Care (CCC):	454
In PACE Program <sup>4</sup> :	10
Dually Eligible Medicare Enrollees <sup>5</sup> :	1,233
In Nursing Facility <sup>6</sup> :	453
In Home/Community-based Waiver <sup>7</sup> :	196
In Money Follows the Person Program (MFP):	1
Total Costs for All recipients <sup>8</sup> :	\$50,272,301



**Total cost** 

\$4,683,875

Covered Population <sup>9</sup>	Number	Percent <sup>10</sup>
Adults	712	8%
Aged	606	7%
Blind and Disabled	948	11%
Children	4,797	56%
Other	1,140	13%
SMI GAP	20	0%
Pregnant women	295	3%

295	3%	Primary Care <sup>14</sup>	\$9,470,207	2,954
20	0%	Pharmacy	\$550,665	1,306
1,140	13%	MCO Payments <sup>13</sup>	\$18,991,872	6,464
4,797	56%	Long Term Care <sup>12</sup>	\$13,209,305	634
948	11%	Dental	\$143,737	2,839
606	7%	Behavioral Health	\$3,222,640	375

**Service Categories** 

**Acute Care** 

Age Group <sup>15</sup>	Number	Percent <sup>10</sup>
0-20 years	5,128	60%
21-64 years	2,513	30%
65+ years	857	10%
85+ years	257	3%

Medallion 3 Plans Operating in State <sup>16</sup>		
Anthem		
Optima Family Care		
Virginia Premier Health Plan		
Coventry Cares of Virginia		

#### **Most Utilized Hospitals**

Henrico Doctors Hospital

Virginia Commonwealth University Health Systems

St. Mary's Hospital of Richmond

Bon Secours St. Francis Medical Center

Poplar Springs Hospital

#### **Most Utilized Nursing Facilities**

Golden Living Elizabeth Adam Crump Manor

Parham Health Care and Rehabilitation Center

Lexington Court Rehabilitation Health Center LLC

Manor Care Stratford Hall of Richmond Virginia LLC

Beth Sholom Home of Central Virginia

<sup>&</sup>lt;sup>1</sup> This data is deemed reliable, however, due to the transient nature of the population and exacting geographic boundaries of the districts, there may be some variation in the data.

<sup>&</sup>lt;sup>2</sup> Figures based on all enrollees with a valid Virginia zip code; individuals enrolled under a temporary detention order are not included

<sup>&</sup>lt;sup>3</sup> Fee-for-Service includes individuals enrolled in adult care residences

<sup>&</sup>lt;sup>4</sup> Individuals are mutually exclusive between FFS, CCC, PACE or MCO categories

<sup>&</sup>lt;sup>5</sup> Based on any Medicare insurance, Part A, Part B or Parts A and B; individuals may be included in FFS, CCC or PACE counts

<sup>&</sup>lt;sup>6</sup> Includes skilled nursing facilities and intermediate care facilities; individuals included in FFS or CCC counts

<sup>&</sup>lt;sup>7</sup> Individuals in waivers may be included in FFS, CCC or MCO counts

<sup>&</sup>lt;sup>8</sup> Excludes transportation and other per member per month costs

<sup>&</sup>lt;sup>9</sup> Full coverage groups may include emergency (i.e., short term) Medicaid enrollees; **Adults** include adults in low-income families with children categories, former foster care and adult refugees; **Children** does not include children in blind, disabled, or pregnant women categories; **Other** includes individuals enrolled in limited benefit categories such as family planning services, the SMI GAP program and certain Medicare beneficiaries; **SMI Gap** is a sub-category of **Other** 

<sup>&</sup>lt;sup>10</sup> Numbers may not add up to 100% due to rounding

<sup>11</sup> Recipients are unduplicated within each category but may be duplicated between categories

<sup>&</sup>lt;sup>12</sup> Includes skilled nursing facilities, intermediate care facilities, home health, consumer directed services and assessments

<sup>&</sup>lt;sup>13</sup> Includes capitation payments to plans

<sup>&</sup>lt;sup>14</sup> Includes laboratory, x-ray, physician and other practitioner claims

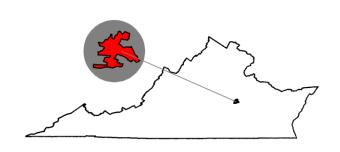
<sup>&</sup>lt;sup>15</sup> Age 85+ is a subset of the 65+ category

<sup>&</sup>lt;sup>16</sup>Does not include health plans participating in the CCC program: Humana, Virginia Premier Health Plan and Anthem

Comprised of part of Henrico County

(SFY 2015 Data Below)

<b>Total Population District (2010):</b>	80,135
Medicaid/FAMIS Population <sup>2</sup> :	11,642
Population with Medicaid or FAMIS:	15%
Enrolled Fee-for-Service (FFS) <sup>3</sup> :	2,733
Enrolled Managed Care Organization (MCO):	8,553
Commonwealth Coordinate Care (CCC):	341
In PACE Program <sup>4</sup> :	15
Dually Eligible Medicare Enrollees <sup>5</sup> :	1,300
In Nursing Facility <sup>6</sup> :	245
In Home/Community-based Waiver <sup>7</sup> :	414
In Money Follows the Person Program (MFP):	0
Total Costs for All recipients <sup>8</sup> :	\$54,014,770



Covered Population <sup>9</sup>	Number	Percent <sup>10</sup>
Adults	1,076	9%
Aged	603	5%
Blind and Disabled	1,021	9%
Children	6,898	59%
Other	1,558	13%
SMI GAP	25	0%
Pregnant women	486	4%

Acute Care	\$6,325,768	1,983
<b>Behavioral Health</b>	\$6,006,447	423
Dental	\$204,312	4,040
Long Term Care <sup>12</sup>	\$8,145,993	399
MCO Payments <sup>13</sup>	\$23,601,506	8,407
Pharmacy	\$683,691	1,296
Primary Care <sup>14</sup>	\$9,047,053	3,527
Medallion 3 Plans Operating in State <sup>16</sup>		

0		
Age Group <sup>15</sup>	Number	Percent <sup>10</sup>
0-20 years	7,253	62%
21-64 years	3,450	30%
65+ years	939	8%
85+ years	239	2%

### **Most Utilized Hospitals**

Henrico Doctors Hospital

Virginia Commonwealth University Health Systems

St. Mary's Hospital of Richmond

Bon Secours St. Francis Medical Center

Chippenham Johnston-Willis

### **Most Utilized Nursing Facilities**

The Laurels of University Park

Westport Health Care Center

Glenburnie Rehabilitation and Nursing Center

Little Sisters of The Poor

Service Categories

Lexington Court Rehabilitation Health Center LLC

<sup>&</sup>lt;sup>1</sup> This data is deemed reliable, however, due to the transient nature of the population and exacting geographic boundaries of the districts, there may be some variation in the data.

<sup>&</sup>lt;sup>2</sup> Figures based on all enrollees with a valid Virginia zip code; individuals enrolled under a temporary detention order are not included

<sup>&</sup>lt;sup>3</sup> Fee-for-Service includes individuals enrolled in adult care residences

<sup>&</sup>lt;sup>4</sup> Individuals are mutually exclusive between FFS, CCC, PACE or MCO categories

<sup>&</sup>lt;sup>5</sup> Based on any Medicare insurance, Part A, Part B or Parts A and B; individuals may be included in FFS, CCC or PACE counts

<sup>&</sup>lt;sup>6</sup> Includes skilled nursing facilities and intermediate care facilities; individuals included in FFS or CCC counts

<sup>&</sup>lt;sup>7</sup> Individuals in waivers may be included in FFS, CCC or MCO counts

<sup>&</sup>lt;sup>8</sup> Excludes transportation and other per member per month costs

<sup>&</sup>lt;sup>9</sup> Full coverage groups may include emergency (i.e., short term) Medicaid enrollees; **Adults** include adults in low-income families with children categories, former foster care and adult refugees; **Children** does not include children in blind, disabled, or pregnant women categories; **Other** includes individuals enrolled in limited benefit categories such as family planning services, the SMI GAP program and certain Medicare beneficiaries; **SMI Gap** is a sub-category of **Other** 

Numbers may not add up to 100% due to rounding
 Recipients are unduplicated within each category but may be duplicated between categories

<sup>&</sup>lt;sup>12</sup> Includes skilled nursing facilities, intermediate care facilities, home health, consumer directed services and assessments

<sup>&</sup>lt;sup>13</sup> Includes capitation payments to plans

<sup>&</sup>lt;sup>14</sup> Includes laboratory, x-ray, physician and other practitioner claims


<sup>&</sup>lt;sup>15</sup> Age 85+ is a subset of the 65+ category

<sup>&</sup>lt;sup>16</sup>Does not include health plans participating in the CCC program: Humana, Virginia Premier Health Plan and Anthem

Comprised of all of Charles City County; part of Henrico County; and part of the City of Richmond (SFY 2015 Data Below)

**Acute Care** 

<b>Total Population District (2010):</b>	79,594
<b>Medicaid/FAMIS Population<sup>2</sup>:</b>	22,625
Population with Medicaid or FAMIS:	28%
Enrolled Fee-for-Service (FFS) <sup>3</sup> :	4,939
Enrolled Managed Care Organization (MCO):	16,759
Commonwealth Coordinate Care (CCC):	888
In PACE Program <sup>4</sup> :	39
Dually Eligible Medicare Enrollees <sup>5</sup> :	2,704
In Nursing Facility <sup>6</sup> :	249
In Home/Community-based Waiver <sup>7</sup> :	791
In Money Follows the Person Program (MFP):	5
Total Costs for All recipients <sup>8</sup> :	\$112,251,146



\$10,930,822

3,986

Covered Population <sup>9</sup>	Number	Percent <sup>10</sup>
Adults	2,624	12%
Aged	706	3%
Blind and Disabled	3,045	13%
Children	12,354	55%
Other	3,283	15%
SMI GAP	40	0%
Pregnant women	613	3%

\$17,920,939	1,655	
\$211,029	7,711	
\$9,002,843	697	
\$56,141,715	17,977	
\$793,977	2,731	
\$17,249,822	6,652	
Medallion 3 Plans Operating in State <sup>16</sup>		
	\$211,029 \$9,002,843 \$56,141,715 \$793,977 \$17,249,822	

Age Group <sup>15</sup>	Number	Percent <sup>10</sup>
0-20 years	13,355	59%
21-64 years	7,923	35%
65+ years	1,347	6%
85+ years	261	1%

### **Most Utilized Hospitals**

Virginia Commonwealth University Health Systems

#### Henrico Doctors Hospital

Bon Secours Memorial Regional Medical Center

### St. Mary's Hospital of Richmond

Richmond Community Hospital

### **Most Utilized Nursing Facilities**

Henrico Health Care Center

Parham Health Care and Rehabilitation Center

Golden Living Elizabeth Adam Crump Manor

Envoy of Westover Hills-Envoy of Richmond

Manor Care Stratford Hall of Richmond Virginia LLC

<sup>&</sup>lt;sup>1</sup> This data is deemed reliable, however, due to the transient nature of the population and exacting geographic boundaries of the districts, there may be some variation in the data.

<sup>&</sup>lt;sup>2</sup> Figures based on all enrollees with a valid Virginia zip code; individuals enrolled under a temporary detention order are not included

<sup>&</sup>lt;sup>3</sup> Fee-for-Service includes individuals enrolled in adult care residences

<sup>&</sup>lt;sup>4</sup> Individuals are mutually exclusive between FFS, CCC, PACE or MCO categories

<sup>&</sup>lt;sup>5</sup> Based on any Medicare insurance, Part A, Part B or Parts A and B; individuals may be included in FFS, CCC or PACE counts

<sup>&</sup>lt;sup>6</sup> Includes skilled nursing facilities and intermediate care facilities; individuals included in FFS or CCC counts

<sup>&</sup>lt;sup>7</sup> Individuals in waivers may be included in FFS, CCC or MCO counts

<sup>&</sup>lt;sup>8</sup> Excludes transportation and other per member per month costs

<sup>&</sup>lt;sup>9</sup> Full coverage groups may include emergency (i.e., short term) Medicaid enrollees; **Adults** include adults in low-income families with children categories, former foster care and adult refugees; **Children** does not include children in blind, disabled, or pregnant women categories; **Other** includes individuals enrolled in limited benefit categories such as family planning services, the SMI GAP program and certain Medicare beneficiaries; **SMI Gap** is a sub-category of **Other** 

Numbers may not add up to 100% due to rounding
 Recipients are unduplicated within each category but may be duplicated between categories

<sup>&</sup>lt;sup>12</sup> Includes skilled nursing facilities, intermediate care facilities, home health, consumer directed services and assessments

<sup>&</sup>lt;sup>13</sup> Includes capitation payments to plans

<sup>&</sup>lt;sup>14</sup> Includes laboratory, x-ray, physician and other practitioner claims

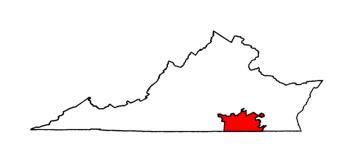
<sup>&</sup>lt;sup>15</sup> Age 85+ is a subset of the 65+ category

<sup>&</sup>lt;sup>16</sup>Does not include health plans participating in the CCC program: Humana, Virginia Premier Health Plan and Anthem

Comprised of all of Brunswick and Greensville Counties; all of the City of Emporia; part of Dinwiddie, Isle of Wight, Lunenburg, Southampton, Surry, and Sussex Counties; and part of the City of Franklin

(SFY 2015 Data Below)

	(DI I ZUIC Data L
<b>Total Population District (2010):</b>	79,295
Medicaid/FAMIS Population <sup>2</sup> :	20,976
Population with Medicaid or FAMIS:	26%
Enrolled Fee-for-Service (FFS) <sup>3</sup> :	5,744
Enrolled Managed Care Organization (MCO):	13,770
Commonwealth Coordinate Care (CCC):	1,459
In PACE Program <sup>4</sup> :	3
Dually Eligible Medicare Enrollees <sup>5</sup> :	4,314
In Nursing Facility <sup>6</sup> :	454
In Home/Community-based Waiver <sup>7</sup> :	1,301
In Money Follows the Person Program (MFP):	1
Total Costs for All recipients <sup>8</sup> :	\$120,844,011



Covered Population <sup>9</sup>	Number	Percent <sup>10</sup>
Adults	2,055	10%
Aged	1,519	7%
Blind and Disabled	3,400	16%
Children	9,762	47%
Other	3,797	18%
SMI GAP	52	0%
Pregnant women	443	2%

Service Categories	Total cost	Recipients <sup>11</sup>
Acute Care	\$8,422,917	4,065
Behavioral Health	\$16,578,760	1,272
Dental	\$177,366	5,490
Long Term Care <sup>12</sup>	\$23,171,142	1,458
MCO Payments <sup>13</sup>	\$56,584,679	14,812
Pharmacy	\$884,081	3,013
Primary Care <sup>14</sup>	\$15,025,067	6,790

Age Group <sup>15</sup>	Number	Percent <sup>10</sup>
0-20 years	10,593	51%
21-64 years	7,682	37%
65+ years	2,701	13%
85+ years	567	3%

Medallion 3 Plans Operating in State <sup>16</sup>		
Optima Family Care		
Anthem		
Virginia Premier Health Plan		

### **Most Utilized Hospitals**

Southside Regional Medical Center

Virginia Commonwealth University Health Systems

Poplar Springs Hospital

Southern Virginia Regional Medical Center

Southside Community Hospital Association

### **Most Utilized Nursing Facilities**

Emporia Manor

Envoy of Lawrenceville, LLC

Courtland Health and Rehabilitation Center

Greensville Manor

Southampton Memorial Hospital East Pavilion

<sup>&</sup>lt;sup>1</sup> This data is deemed reliable, however, due to the transient nature of the population and exacting geographic boundaries of the districts, there may be some variation in the data.

<sup>&</sup>lt;sup>2</sup> Figures based on all enrollees with a valid Virginia zip code; individuals enrolled under a temporary detention order are not included

<sup>&</sup>lt;sup>3</sup> Fee-for-Service includes individuals enrolled in adult care residences

<sup>&</sup>lt;sup>4</sup> Individuals are mutually exclusive between FFS, CCC, PACE or MCO categories

<sup>&</sup>lt;sup>5</sup> Based on any Medicare insurance, Part A, Part B or Parts A and B; individuals may be included in FFS, CCC or PACE counts

<sup>&</sup>lt;sup>6</sup> Includes skilled nursing facilities and intermediate care facilities; individuals included in FFS or CCC counts

<sup>&</sup>lt;sup>7</sup> Individuals in waivers may be included in FFS, CCC or MCO counts

<sup>&</sup>lt;sup>8</sup> Excludes transportation and other per member per month costs

<sup>&</sup>lt;sup>9</sup> Full coverage groups may include emergency (i.e., short term) Medicaid enrollees; **Adults** include adults in low-income families with children categories, former foster care and adult refugees; **Children** does not include children in blind, disabled, or pregnant women categories; **Other** includes individuals enrolled in limited benefit categories such as family planning services, the SMI GAP program and certain Medicare beneficiaries; **SMI Gap** is a sub-category of **Other** 

<sup>10</sup> Numbers may not add up to 100% due to rounding

<sup>&</sup>lt;sup>11</sup> Recipients are unduplicated within each category but may be duplicated between categories

<sup>&</sup>lt;sup>12</sup> Includes skilled nursing facilities, intermediate care facilities, home health, consumer directed services and assessments

<sup>&</sup>lt;sup>13</sup> Includes capitation payments to plans

<sup>&</sup>lt;sup>14</sup> Includes laboratory, x-ray, physician and other practitioner claims


<sup>&</sup>lt;sup>15</sup> Age 85+ is a subset of the 65+ category

<sup>&</sup>lt;sup>16</sup>Does not include health plans participating in the CCC program: Humana, Virginia Premier Health Plan and Anthem

Comprised of part of the Cities of Chesapeake and Suffolk

(SFY 2015 Data Below)

<b>Total Population District (2010):</b>	80,313
<b>Medicaid/FAMIS Population<sup>2</sup>:</b>	9,318
Population with Medicaid or FAMIS:	12%
Enrolled Fee-for-Service (FFS) <sup>3</sup> :	2,679
Enrolled Managed Care Organization (MCO):	6,174
Commonwealth Coordinate Care (CCC):	451
In PACE Program <sup>4</sup> :	14
Dually Eligible Medicare Enrollees <sup>5</sup> :	1,431
In Nursing Facility <sup>6</sup> :	293
In Home/Community-based Waiver <sup>7</sup> :	456
In Money Follows the Person Program (MFP):	4
Total Costs for All recipients <sup>8</sup> :	\$57,635,587



Covered Population <sup>9</sup>	Number	Percent <sup>10</sup>
Adults	971	10%
Aged	523	6%
Blind and Disabled	1,319	14%
Children	4,671	50%
Other	1,643	18%
SMI GAP	24	0%
Pregnant women	191	2%

Service Categories	Total cost	Recipients <sup>11</sup>
Acute Care	\$4,365,075	1,611
Behavioral Health	\$4,139,207	525
Dental	\$65,361	2,541
Long Term Care <sup>12</sup>	\$16,456,611	720
MCO Payments <sup>13</sup>	\$22,599,856	7,116
Pharmacy	\$578,736	1,430
Primary Care <sup>14</sup>	\$9,430,741	3,168

regnant women	171	270
Age Group <sup>15</sup>	Number	Percent <sup>10</sup>
0-20 years	5,059	54%
21-64 years	3,408	37%
65+ years	851	9%
85+ years	220	2%

Medallion 3 Plans Operating in State <sup>16</sup>		
Optima Family Care		
Anthem		
Virginia Premier Health Plan		

### **Most Utilized Hospitals**

Louise Obici Memorial Hospital

Maryview Hospital

Virginia Beach Psychiatric Center

Children's Hospital of Kings Daughters

Riverside Behavioral Health Center

### **Most Utilized Nursing Facilities**

Autumn Care of Suffolk

Nansemond Pointe Rehabilitation and Health Center

Bon Secours-Maryview NCC

Finney Avenue Residence

Vince's Place/Chase's Way ICF/ID

<sup>&</sup>lt;sup>1</sup> This data is deemed reliable, however, due to the transient nature of the population and exacting geographic boundaries of the districts, there may be some variation in the data.

<sup>&</sup>lt;sup>2</sup> Figures based on all enrollees with a valid Virginia zip code; individuals enrolled under a temporary detention order are not included

<sup>&</sup>lt;sup>3</sup> Fee-for-Service includes individuals enrolled in adult care residences

<sup>&</sup>lt;sup>4</sup> Individuals are mutually exclusive between FFS, CCC, PACE or MCO categories

<sup>&</sup>lt;sup>5</sup> Based on any Medicare insurance, Part A, Part B or Parts A and B; individuals may be included in FFS, CCC or PACE counts

<sup>&</sup>lt;sup>6</sup> Includes skilled nursing facilities and intermediate care facilities; individuals included in FFS or CCC counts

<sup>&</sup>lt;sup>7</sup> Individuals in waivers may be included in FFS, CCC or MCO counts

<sup>&</sup>lt;sup>8</sup> Excludes transportation and other per member per month costs

<sup>&</sup>lt;sup>9</sup> Full coverage groups may include emergency (i.e., short term) Medicaid enrollees; Adults include adults in low-income families with children categories, former foster care and adult refugees; Children does not include children in blind, disabled, or pregnant women categories; Other includes individuals enrolled in limited benefit categories such as family planning services, the SMI GAP program and certain Medicare beneficiaries; SMI Gap is a sub-category of Other
<sup>10</sup> Numbers may not add up to 100% due to rounding

<sup>&</sup>lt;sup>11</sup> Recipients are unduplicated within each category but may be duplicated between categories

<sup>&</sup>lt;sup>12</sup> Includes skilled nursing facilities, intermediate care facilities, home health, consumer directed services and assessments

<sup>&</sup>lt;sup>13</sup> Includes capitation payments to plans

<sup>&</sup>lt;sup>14</sup> Includes laboratory, x-ray, physician and other practitioner claims

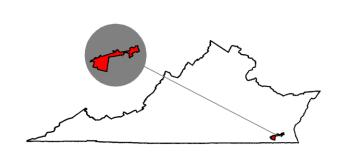
<sup>&</sup>lt;sup>15</sup> Age 85+ is a subset of the 65+ category

<sup>&</sup>lt;sup>16</sup>Does not include health plans participating in the CCC program: Humana, Virginia Premier Health Plan and Anthem

Comprised of part of the Cities of Chesapeake and Suffolk

(SFY 2015 Data Below)

Total Population District (2010): Medicaid/FAMIS Population <sup>2</sup> :	79,627 26,177
Population with Medicaid or FAMIS:	33%
Enrolled Fee-for-Service (FFS) <sup>3</sup> :	5,953
Enrolled Managed Care Organization (MCO):	19,020
Commonwealth Coordinate Care (CCC):	1,180
In PACE Program <sup>4</sup> :	24
Dually Eligible Medicare Enrollees <sup>5</sup> :	3,235
In Nursing Facility <sup>6</sup> :	275
In Home/Community-based Waiver <sup>7</sup> :	1,046
In Money Follows the Person Program (MFP):	14
Total Costs for All recipients <sup>8</sup> :	\$146,440,317



Covered Population <sup>9</sup>	Number	Percent <sup>10</sup>
Adults	2,957	11%
Aged	809	3%
Blind and Disabled	3,794	14%
Children	13,817	53%
Other	4,191	16%
SMI GAP	73	0%
Pregnant women	609	2%

Pregnant women	609	2%
Age Group <sup>15</sup>	Number	Percent <sup>10</sup>
0-20 years	14,861	57%
21-64 years	9,692	37%
65+ years	1,624	6%
85+ years	279	1%

Service Categories	Total cost	Recipients <sup>11</sup>
Acute Care	\$9,306,824	4,107
Behavioral Health	\$11,990,634	1,278
Dental	\$159,280	7,759
Long Term Care <sup>12</sup>	\$36,725,252	1,168
MCO Payments <sup>13</sup>	\$67,714,497	21,035
Pharmacy	\$1,111,731	3,257
Primary Care <sup>14</sup>	\$19,432,100	7,960

Medallion 3 Plans Operating in State <sup>16</sup>		
Optima Family Care		
Anthem		
Virginia Premier Health Plan		

Most Utilized Hospitals
Chesapeake General Hospital
Louise Obici Memorial Hospital
Sentara Norfolk General Hospital
Virginia Beach Psychiatric Center
Maryview Hospital

Most Utilized Nursing Facilities
Carrington Place of Chesapeake
Chesapeake Health Care Center
Sentara Nursing Center-Portsmouth
Chesapeake Integrated Behavioral Healthcare
Norfolk Health and Rehabilitation Center

<sup>&</sup>lt;sup>1</sup> This data is deemed reliable, however, due to the transient nature of the population and exacting geographic boundaries of the districts, there may be some variation in the data.

<sup>&</sup>lt;sup>2</sup> Figures based on all enrollees with a valid Virginia zip code; individuals enrolled under a temporary detention order are not included

<sup>&</sup>lt;sup>3</sup> Fee-for-Service includes individuals enrolled in adult care residences

<sup>&</sup>lt;sup>4</sup> Individuals are mutually exclusive between FFS, CCC, PACE or MCO categories

<sup>&</sup>lt;sup>5</sup> Based on any Medicare insurance, Part A, Part B or Parts A and B; individuals may be included in FFS, CCC or PACE counts

<sup>&</sup>lt;sup>6</sup> Includes skilled nursing facilities and intermediate care facilities; individuals included in FFS or CCC counts

<sup>&</sup>lt;sup>7</sup> Individuals in waivers may be included in FFS, CCC or MCO counts

<sup>&</sup>lt;sup>8</sup> Excludes transportation and other per member per month costs

<sup>&</sup>lt;sup>9</sup> Full coverage groups may include emergency (i.e., short term) Medicaid enrollees; **Adults** include adults in low-income families with children categories, former foster care and adult refugees; **Children** does not include children in blind, disabled, or pregnant women categories; **Other** includes individuals enrolled in limited benefit categories such as family planning services, the SMI GAP program and certain Medicare beneficiaries; **SMI Gap** is a sub-category of **Other** 

<sup>10</sup> Numbers may not add up to 100% due to rounding

<sup>&</sup>lt;sup>11</sup> Recipients are unduplicated within each category but may be duplicated between categories

<sup>&</sup>lt;sup>12</sup> Includes skilled nursing facilities, intermediate care facilities, home health, consumer directed services and assessments

<sup>&</sup>lt;sup>13</sup> Includes capitation payments to plans

<sup>&</sup>lt;sup>14</sup> Includes laboratory, x-ray, physician and other practitioner claims

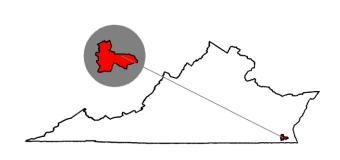
<sup>&</sup>lt;sup>15</sup> Age 85+ is a subset of the 65+ category

<sup>&</sup>lt;sup>16</sup>Does not include health plans participating in the CCC program: Humana, Virginia Premier Health Plan and Anthem

Comprised of part of the City of Chesapeake

(SFY 2015 Data Below)

Total Population District (2010): Medicaid/FAMIS Population <sup>2</sup> :	80,475 7,446
Population with Medicaid or FAMIS:	9%
Enrolled Fee-for-Service (FFS) <sup>3</sup> :	2,163
Enrolled Managed Care Organization (MCO):	4,945
Commonwealth Coordinate Care (CCC):	308
In PACE Program <sup>4</sup> :	30
Dually Eligible Medicare Enrollees <sup>5</sup> :	1,014
In Nursing Facility <sup>6</sup> :	275
In Home/Community-based Waiver <sup>7</sup> :	308
In Money Follows the Person Program (MFP):	11
Total Costs for All recipients <sup>8</sup> :	\$38,604,259



Total cost

Recipients

Covered Population <sup>9</sup>	Number	Percent <sup>10</sup>
Adults	768	10%
Aged	447	6%
Blind and Disabled	889	12%
Children	3,842	52%
Other	1,305	18%
SMI GAP	38	0%
Pregnant women	195	3%

Acute Care	\$4,233,750	1,334	
Behavioral Health	\$2,255,442	342	
Dental	\$90,887	1,911	
Long Term Care <sup>12</sup>	\$8,760,375	482	
MCO Payments <sup>13</sup>	\$15,946,874	5,487	
Pharmacy	\$586,474	1,200	
Primary Care <sup>14</sup>	\$6,730,456	2,528	
M I III 2 DI O 41 1 G 4 16			

- 1 - 8	-,-	- 70
Age Group <sup>15</sup>	Number	Percent <sup>10</sup>
0-20 years	4,117	55%
21-64 years	2,642	35%
65+ years	687	9%
85+ years	205	3%

Medallion 3 Plans Operating in State	
Optima Family Care	
Anthem	
Virginia Premier Health Plan	

Most U	tilized H	ospi	tals
--------	-----------	------	------

Chesapeake General Hospital

Virginia Beach Psychiatric Center

Sentara Norfolk General Hospital

Children's Hospital of Kings Daughters

Sentara Leigh Hospital

### **Most Utilized Nursing Facilities**

Chesapeake Health Care Center

Sentara Nursing Center Chesapeake

Autumn Care of Chesapeake

St. Mary's Infant Home

**Service Categories** 

Kindred Nursing and Rehabilitation -River Pointe

<sup>&</sup>lt;sup>1</sup> This data is deemed reliable, however, due to the transient nature of the population and exacting geographic boundaries of the districts, there may be some variation in the data.

<sup>&</sup>lt;sup>2</sup> Figures based on all enrollees with a valid Virginia zip code; individuals enrolled under a temporary detention order are not included

<sup>&</sup>lt;sup>3</sup> Fee-for-Service includes individuals enrolled in adult care residences

<sup>&</sup>lt;sup>4</sup> Individuals are mutually exclusive between FFS, CCC, PACE or MCO categories

<sup>&</sup>lt;sup>5</sup> Based on any Medicare insurance, Part A, Part B or Parts A and B; individuals may be included in FFS, CCC or PACE counts

<sup>&</sup>lt;sup>6</sup> Includes skilled nursing facilities and intermediate care facilities; individuals included in FFS or CCC counts

<sup>&</sup>lt;sup>7</sup> Individuals in waivers may be included in FFS, CCC or MCO counts

<sup>&</sup>lt;sup>8</sup> Excludes transportation and other per member per month costs

<sup>&</sup>lt;sup>9</sup> Full coverage groups may include emergency (i.e., short term) Medicaid enrollees; **Adults** include adults in low-income families with children categories, former foster care and adult refugees; **Children** does not include children in blind, disabled, or pregnant women categories; **Other** includes individuals enrolled in limited benefit categories such as family planning services, the SMI GAP program and certain Medicare beneficiaries; **SMI Gap** is a sub-category of **Other** 

<sup>10</sup> Numbers may not add up to 100% due to rounding

<sup>&</sup>lt;sup>11</sup> Recipients are unduplicated within each category but may be duplicated between categories

<sup>&</sup>lt;sup>12</sup> Includes skilled nursing facilities, intermediate care facilities, home health, consumer directed services and assessments

<sup>&</sup>lt;sup>13</sup> Includes capitation payments to plans

<sup>&</sup>lt;sup>14</sup> Includes laboratory, x-ray, physician and other practitioner claims

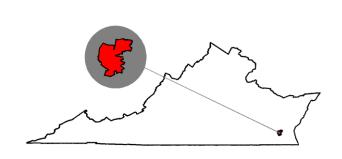
<sup>15</sup> Age 85+ is a subset of the 65+ category

<sup>&</sup>lt;sup>16</sup>Does not include health plans participating in the CCC program: Humana, Virginia Premier Health Plan and Anthem

Comprised of part of the Cities of Norfolk and Portsmouth

(SFY 2015 Data Below)

Total Population District (2010):	80,243
Medicaid/FAMIS Population <sup>2</sup> :	10,923
Population with Medicaid or FAMIS:	14%
Enrolled Fee-for-Service (FFS) <sup>3</sup> :	3,009
Enrolled Managed Care Organization (MCO):	7,420
Commonwealth Coordinate Care (CCC):	480
In PACE Program <sup>4</sup> :	14
Dually Eligible Medicare Enrollees <sup>5</sup> :	1,496
In Nursing Facility <sup>6</sup> :	313
In Home/Community-based Waiver <sup>7</sup> :	324
In Money Follows the Person Program (MFP):	13
Total Costs for All recipients <sup>8</sup> :	\$66,102,109



Recipients

Covered Population <sup>9</sup>	Number	Percent <sup>10</sup>
Adults	1,207	11%
Aged	469	4%
Blind and Disabled	1,577	14%
Children	5,391	49%
Other	1,996	18%
SMI GAP	67	0%
Pregnant women	283	3%

Acute Care	\$6,113,856	1,857	
Behavioral Health	\$7,459,108	624	
Dental	\$32,179	2,879	
Long Term Care <sup>12</sup>	\$13,668,453	497	
MCO Payments <sup>13</sup>	\$25,491,459	7,463	
Pharmacy	\$784,823	1,509	
Primary Care <sup>14</sup>	\$12,552,232	3,215	
Modellion 3 Plans Operating in State <sup>16</sup>			

1 regnant women	203	370
Age Group <sup>15</sup>	Number	Percent <sup>10</sup>
0-20 years	5,805	53%
21-64 years	4,284	39%
65+ years	834	8%
85+ years	182	2%

Medallion 3 Plans Operating in State <sup>16</sup>
Optima Family Care
Anthem
Virginia Premier Health Plan

	Most	Utilized	Hosp	itals
--	------	----------	------	-------

Maryview Hospital

Sentara Norfolk General Hospital

Chesapeake General Hospital

Louise Obici Memorial Hospital

Children's Hospital of Kings Daughters

### **Most Utilized Nursing Facilities**

Autumn Care of Portsmouth

**Beverly Manor-Portsmouth** 

Norfolk Opco, LLC

**Service Categories** 

Signature Healthcare of Harbour Pointe

Holiday House-Portsmouth

<sup>&</sup>lt;sup>1</sup> This data is deemed reliable, however, due to the transient nature of the population and exacting geographic boundaries of the districts, there may be some variation in the data.

<sup>&</sup>lt;sup>2</sup> Figures based on all enrollees with a valid Virginia zip code; individuals enrolled under a temporary detention order are not included

<sup>&</sup>lt;sup>3</sup> Fee-for-Service includes individuals enrolled in adult care residences

<sup>&</sup>lt;sup>4</sup> Individuals are mutually exclusive between FFS, CCC, PACE or MCO categories

<sup>&</sup>lt;sup>5</sup> Based on any Medicare insurance, Part A, Part B or Parts A and B; individuals may be included in FFS, CCC or PACE counts

<sup>&</sup>lt;sup>6</sup> Includes skilled nursing facilities and intermediate care facilities; individuals included in FFS or CCC counts

<sup>&</sup>lt;sup>7</sup> Individuals in waivers may be included in FFS, CCC or MCO counts

<sup>&</sup>lt;sup>8</sup> Excludes transportation and other per member per month costs

<sup>&</sup>lt;sup>9</sup> Full coverage groups may include emergency (i.e., short term) Medicaid enrollees; **Adults** include adults in low-income families with children categories, former foster care and adult refugees; **Children** does not include children in blind, disabled, or pregnant women categories; **Other** includes individuals enrolled in limited benefit categories such as family planning services, the SMI GAP program and certain Medicare beneficiaries; **SMI Gap** is a sub-category of **Other** 

<sup>10</sup> Numbers may not add up to 100% due to rounding

<sup>11</sup> Recipients are unduplicated within each category but may be duplicated between categories

<sup>&</sup>lt;sup>12</sup> Includes skilled nursing facilities, intermediate care facilities, home health, consumer directed services and assessments

<sup>&</sup>lt;sup>13</sup> Includes capitation payments to plans

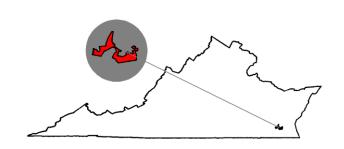
<sup>&</sup>lt;sup>14</sup> Includes laboratory, x-ray, physician and other practitioner claims

<sup>&</sup>lt;sup>15</sup> Age 85+ is a subset of the 65+ category

<sup>&</sup>lt;sup>16</sup>Does not include health plans participating in the CCC program: Humana, Virginia Premier Health Plan and Anthem

Comprised of part of the Cities of Chesapeake, Norfolk, Portsmouth, and Suffolk (SFY 2015 Data Below)

Total Population District (2010): Medicaid/FAMIS Population <sup>2</sup> :	80,705 23,032
Population with Medicaid or FAMIS:	29%
Enrolled Fee-for-Service (FFS) <sup>3</sup> :	5,254
Enrolled Managed Care Organization (MCO):	16,752
Commonwealth Coordinate Care (CCC):	993
In PACE Program <sup>4</sup> :	33
Dually Eligible Medicare Enrollees <sup>5</sup> :	2,708
In Nursing Facility <sup>6</sup> :	223
In Home/Community-based Waiver <sup>7</sup> :	645
In Money Follows the Person Program (MFP):	10
Total Costs for All recipients <sup>8</sup> :	\$116,286,064



Covered Population <sup>9</sup>	Number	Percent <sup>10</sup>
Adults	2,633	11%
Aged	695	3%
Blind and Disabled	3,278	14%
Children	12,053	52%
Other	3,824	17%
SMI GAP	110	0%
Pregnant women	549	2%

Service Categories	Total cost	Recipients <sup>11</sup>
Acute Care	\$9,727,465	3,742
Behavioral Health	\$15,733,770	1,259
Dental	\$78,041	6,524
Long Term Care <sup>12</sup>	\$12,016,214	756
MCO Payments <sup>13</sup>	\$57,940,428	17,319
Pharmacy	\$988,944	2,839
Primary Care <sup>14</sup>	\$19,801,202	6,357

1 regnant women	547	270
Age Group <sup>15</sup>	Number	Percent <sup>10</sup>
0-20 years	12,983	56%
21-64 years	8,644	38%
65+ years	1,405	6%
85+ years	275	1%

Medallion 3 Plans Operating in State <sup>16</sup>
Optima Family Care
Anthem
Virginia Premier Health Plan

### **Most Utilized Hospitals**

Maryview Hospital

Sentara Norfolk General Hospital

Virginia Beach Psychiatric Center

Louise Obici Memorial Hospital

Chesapeake General Hospital

### **Most Utilized Nursing Facilities**

Sentara Nursing Center-Portsmouth

Bon Secours-Maryview NCC

**Beverly Manor-Portsmouth** 

Kindred Nursing and Rehabilitation -River Pointe

Nansemond Pointe Rehabilitation and Health Center

<sup>&</sup>lt;sup>1</sup> This data is deemed reliable, however, due to the transient nature of the population and exacting geographic boundaries of the districts, there may be some variation in the data.

<sup>&</sup>lt;sup>2</sup> Figures based on all enrollees with a valid Virginia zip code; individuals enrolled under a temporary detention order are not included

<sup>&</sup>lt;sup>3</sup> Fee-for-Service includes individuals enrolled in adult care residences

<sup>&</sup>lt;sup>4</sup> Individuals are mutually exclusive between FFS, CCC, PACE or MCO categories

<sup>&</sup>lt;sup>5</sup> Based on any Medicare insurance, Part A, Part B or Parts A and B; individuals may be included in FFS, CCC or PACE counts

<sup>&</sup>lt;sup>6</sup> Includes skilled nursing facilities and intermediate care facilities; individuals included in FFS or CCC counts

<sup>&</sup>lt;sup>7</sup> Individuals in waivers may be included in FFS, CCC or MCO counts

<sup>&</sup>lt;sup>8</sup> Excludes transportation and other per member per month costs

<sup>&</sup>lt;sup>9</sup> Full coverage groups may include emergency (i.e., short term) Medicaid enrollees; **Adults** include adults in low-income families with children categories, former foster care and adult refugees; **Children** does not include children in blind, disabled, or pregnant women categories; **Other** includes individuals enrolled in limited benefit categories such as family planning services, the SMI GAP program and certain Medicare beneficiaries; **SMI Gap** is a sub-category of **Other** 

<sup>&</sup>lt;sup>10</sup> Numbers may not add up to 100% due to rounding

<sup>&</sup>lt;sup>11</sup> Recipients are unduplicated within each category but may be duplicated between categories

<sup>&</sup>lt;sup>12</sup> Includes skilled nursing facilities, intermediate care facilities, home health, consumer directed services and assessments

<sup>&</sup>lt;sup>13</sup> Includes capitation payments to plans


<sup>&</sup>lt;sup>14</sup> Includes laboratory, x-ray, physician and other practitioner claims

<sup>&</sup>lt;sup>15</sup> Age 85+ is a subset of the 65+ category

<sup>&</sup>lt;sup>16</sup>Does not include health plans participating in the CCC program: Humana, Virginia Premier Health Plan and Anthem

### Medicaid At-A-Glance<sup>1</sup> January 2016 – House District 81 Comprised of part of the Cities of Chesapeake and Virginia Beach (SFY 2015 Data Below)

Total Population District (2010): Medicaid/FAMIS Population <sup>2</sup> :	79,438 10,054
Population with Medicaid or FAMIS:	13%
Enrolled Fee-for-Service (FFS) <sup>3</sup> :	2,340
Enrolled Managed Care Organization (MCO):	7,385
Commonwealth Coordinate Care (CCC):	321
In PACE Program <sup>4</sup> :	8
Dually Eligible Medicare Enrollees <sup>5</sup> :	1,031
In Nursing Facility <sup>6</sup> :	138
In Home/Community-based Waiver <sup>7</sup> :	274
In Money Follows the Person Program (MFP):	7
Total Costs for All recipients <sup>8</sup> :	\$42,013,653



Covered Population <sup>9</sup>	Number	Percent <sup>10</sup>
Adults	1,104	11%
Aged	297	3%
Blind and Disabled	1,130	11%
Children	5,638	56%
Other	1,585	16%
SMI GAP	51	0%
Pregnant women	300	3%

Service Categories	Total cost	Recipients11
Acute Care	\$4,406,522	1,539
Behavioral Health	\$2,632,329	381
Dental	\$111,116	3,031
Long Term Care <sup>12</sup>	\$4,835,232	337
MCO Payments <sup>13</sup>	\$22,701,350	7,940
Pharmacy	\$437,244	1,239
Primary Care <sup>14</sup>	\$6,889,861	2,928

regnant women	300	570
Age Group <sup>15</sup>	Number	Percent <sup>10</sup>
0-20 years	5,993	60%
21-64 years	3,509	35%
65+ years	552	5%
85+ years	107	1%

Medallion 3 Plans Operating in State <sup>16</sup>			
Optima Family Care			
Anthem			
Virginia Premier Health Plan			

Most Utilized Hospitals
Virginia Beach Psychiatric Center
Sentara Princess Anne Hospital
Chesapeake General Hospital
Sentara Norfolk General Hospital
Virginia Beach General Hospital

Most	t Util	ized	Nursi	ing	Faci	lities	S

Carrington Place of Chesapeake

Chesapeake Health Care Center

Bay Pointe Medical and Rehabilitation Center.

Virginia Beach Health Care and Rehabilitation

Kindred Nursing and Rehabilitation -River Pointe

<sup>&</sup>lt;sup>1</sup> This data is deemed reliable, however, due to the transient nature of the population and exacting geographic boundaries of the districts, there may be some variation in the data.

<sup>&</sup>lt;sup>2</sup> Figures based on all enrollees with a valid Virginia zip code; individuals enrolled under a temporary detention order are not included

<sup>&</sup>lt;sup>3</sup> Fee-for-Service includes individuals enrolled in adult care residences

<sup>&</sup>lt;sup>4</sup> Individuals are mutually exclusive between FFS, CCC, PACE or MCO categories

<sup>&</sup>lt;sup>5</sup> Based on any Medicare insurance, Part A, Part B or Parts A and B; individuals may be included in FFS, CCC or PACE counts

<sup>&</sup>lt;sup>6</sup> Includes skilled nursing facilities and intermediate care facilities; individuals included in FFS or CCC counts

<sup>&</sup>lt;sup>7</sup> Individuals in waivers may be included in FFS, CCC or MCO counts

<sup>&</sup>lt;sup>8</sup> Excludes transportation and other per member per month costs

<sup>&</sup>lt;sup>9</sup> Full coverage groups may include emergency (i.e., short term) Medicaid enrollees; **Adults** include adults in low-income families with children categories, former foster care and adult refugees; **Children** does not include children in blind, disabled, or pregnant women categories; **Other** includes individuals enrolled in limited benefit categories such as family planning services, the SMI GAP program and certain Medicare beneficiaries; **SMI Gap** is a sub-category of **Other** 

<sup>10</sup> Numbers may not add up to 100% due to rounding

<sup>&</sup>lt;sup>11</sup> Recipients are unduplicated within each category but may be duplicated between categories

<sup>&</sup>lt;sup>12</sup> Includes skilled nursing facilities, intermediate care facilities, home health, consumer directed services and assessments

<sup>&</sup>lt;sup>13</sup> Includes capitation payments to plans

<sup>&</sup>lt;sup>14</sup> Includes laboratory, x-ray, physician and other practitioner claims

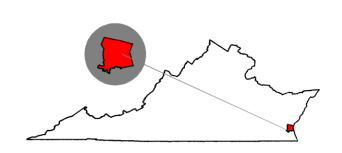
<sup>&</sup>lt;sup>15</sup> Age 85+ is a subset of the 65+ category

<sup>&</sup>lt;sup>16</sup>Does not include health plans participating in the CCC program: Humana, Virginia Premier Health Plan and Anthem

### Comprised of part of the City of Virginia Beach

(SFY 2015 Data Below)

<b>Total Population District (2010):</b> Medicaid/FAMIS Population <sup>2</sup> :	80,463 8,678
Population with Medicaid or FAMIS:	11%
Enrolled Fee-for-Service (FFS) <sup>3</sup> :	2,401
Enrolled Managed Care Organization (MCO):	5,827
Commonwealth Coordinate Care (CCC):	432
In PACE Program <sup>4</sup> :	18
Dually Eligible Medicare Enrollees <sup>5</sup> :	1,260
In Nursing Facility <sup>6</sup> :	376
In Home/Community-based Waiver <sup>7</sup> :	275
In Money Follows the Person Program (MFP):	9
Total Costs for All recipients <sup>8</sup> :	\$47,092,904



Covered Population <sup>9</sup>	Number	Percent <sup>10</sup>
Adults	820	9%
Aged	515	6%
Blind and Disabled	1,011	12%
Children	4,505	52%
Other	1,501	17%
SMI GAP	53	0%
Pregnant women	326	4%

Acute Care       \$4,479,290       1,553         Behavioral Health       \$5,366,295       514         Dental       \$92,658       2,314         Long Term Care <sup>12</sup> \$10,315,672       596         MCO Payments <sup>13</sup> \$19,130,457       6,352         Pharmacy       \$751,022       1,343         Primary Care <sup>14</sup> \$6,957,511       2,912	Service Categories	Total cost	Recipients11
Dental       \$92,658       2,314         Long Term Care <sup>12</sup> \$10,315,672       596         MCO Payments <sup>13</sup> \$19,130,457       6,352         Pharmacy       \$751,022       1,343	Acute Care	\$4,479,290	1,553
Long Term Care <sup>12</sup> \$10,315,672       596         MCO Payments <sup>13</sup> \$19,130,457       6,352         Pharmacy       \$751,022       1,343	Behavioral Health	\$5,366,295	514
MCO Payments <sup>13</sup> \$19,130,457       6,352         Pharmacy       \$751,022       1,343	Dental	\$92,658	2,314
<b>Pharmacy</b> \$751,022 1,343	Long Term Care <sup>12</sup>	\$10,315,672	596
	MCO Payments <sup>13</sup>	\$19,130,457	6,352
Primary Care <sup>14</sup> \$6.957.511 2.912	Pharmacy	\$751,022	1,343
<i>y</i>	Primary Care <sup>14</sup>	\$6,957,511	2,912

regnant women	320	170
Age Group <sup>15</sup>	Number	Percent <sup>10</sup>
0-20 years	4,803	55%
21-64 years	3,065	35%
65+ years	810	9%
85+ years	213	2%

Medallion 3 Plans Operating in State <sup>16</sup>
Optima Family Care
Anthem
Virginia Premier Health Plan

### **Most Utilized Hospitals**

Virginia Beach Psychiatric Center

Sentara Princess Anne Hospital

Virginia Beach General Hospital

Sentara Norfolk General Hospital

Children's Hospital of Kings Daughters

### **Most Utilized Nursing Facilities**

Virginia Beach Health Care and Rehabilitation

Virginia Shores Health Care

Bay Pointe Medical and Rehabilitation Center.

Sentara Nursing Center Windmere

Kindred Nursing and Rehabilitation -River Pointe

<sup>&</sup>lt;sup>1</sup> This data is deemed reliable, however, due to the transient nature of the population and exacting geographic boundaries of the districts, there may be some variation in the data.

<sup>&</sup>lt;sup>2</sup> Figures based on all enrollees with a valid Virginia zip code; individuals enrolled under a temporary detention order are not included

<sup>&</sup>lt;sup>3</sup> Fee-for-Service includes individuals enrolled in adult care residences

<sup>&</sup>lt;sup>4</sup> Individuals are mutually exclusive between FFS, CCC, PACE or MCO categories

<sup>&</sup>lt;sup>5</sup> Based on any Medicare insurance, Part A, Part B or Parts A and B; individuals may be included in FFS, CCC or PACE counts

<sup>&</sup>lt;sup>6</sup> Includes skilled nursing facilities and intermediate care facilities; individuals included in FFS or CCC counts

<sup>&</sup>lt;sup>7</sup> Individuals in waivers may be included in FFS, CCC or MCO counts

<sup>&</sup>lt;sup>8</sup> Excludes transportation and other per member per month costs

<sup>&</sup>lt;sup>9</sup> Full coverage groups may include emergency (i.e., short term) Medicaid enrollees; **Adults** include adults in low-income families with children categories, former foster care and adult refugees; **Children** does not include children in blind, disabled, or pregnant women categories; **Other** includes individuals enrolled in limited benefit categories such as family planning services, the SMI GAP program and certain Medicare beneficiaries; **SMI Gap** is a sub-category of **Other** 

<sup>10</sup> Numbers may not add up to 100% due to rounding

<sup>11</sup> Recipients are unduplicated within each category but may be duplicated between categories

<sup>&</sup>lt;sup>12</sup> Includes skilled nursing facilities, intermediate care facilities, home health, consumer directed services and assessments

<sup>&</sup>lt;sup>13</sup> Includes capitation payments to plans

<sup>&</sup>lt;sup>14</sup> Includes laboratory, x-ray, physician and other practitioner claims

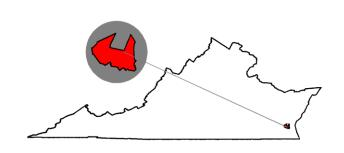
<sup>&</sup>lt;sup>15</sup> Age 85+ is a subset of the 65+ category

<sup>&</sup>lt;sup>16</sup>Does not include health plans participating in the CCC program: Humana, Virginia Premier Health Plan and Anthem

Comprised of part of the Cities of Norfolk and Virginia Beach

(SFY 2015 Data Below)

<b>Total Population District (2010):</b>	79,538
<b>Medicaid/FAMIS Population<sup>2</sup>:</b>	10,373
Population with Medicaid or FAMIS:	13%
Enrolled Fee-for-Service (FFS) <sup>3</sup> :	2,615
Enrolled Managed Care Organization (MCO):	7,456
Commonwealth Coordinate Care (CCC):	283
In PACE Program <sup>4</sup> :	19
Dually Eligible Medicare Enrollees <sup>5</sup> :	1,065
In Nursing Facility <sup>6</sup> :	76
In Home/Community-based Waiver <sup>7</sup> :	281
In Money Follows the Person Program (MFP):	7
Total Costs for All recipients <sup>8</sup> :	\$41,275,124



Covered Population <sup>9</sup>	Number	Percent <sup>10</sup>
Adults	1,221	12%
Aged	289	3%
Blind and Disabled	1,185	11%
Children	5,541	53%
Other	1,784	17%
SMI GAP	61	0%
Pregnant women	353	3%

Acute Care	\$3,831,090	1,707
Behavioral Health	\$3,289,877	431
Dental	\$91,382	2,792
Long Term Care <sup>12</sup>	\$3,341,419	265
MCO Payments <sup>13</sup>	\$21,503,451	7,516
Pharmacy	\$470,797	1,349
Primary Care <sup>14</sup>	\$8,747,108	3,073
		. 16

1 regnant women	333	370
Age Group <sup>15</sup>	Number	Percent <sup>10</sup>
0-20 years	5,874	57%
21-64 years	3,953	38%
65+ years	546	5%
85+ years	92	1%

Medallion 3 Plans Operating in State <sup>16</sup>		
Optima Family Care		
Anthem		
Virginia Premier Health Plan		

Most	Util	ized	Ho	spi	tal	S

Sentara Norfolk General Hospital

Virginia Beach Psychiatric Center

Bon Secours Depaul Medical Center

Sentara Leigh Hospital

Virginia Beach General Hospital

### **Most Utilized Nursing Facilities**

Bayside Health Care Center

Virginia Beach Health Care and Rehabilitation

Bay Pointe Medical and Rehabilitation Center.

Lake Taylor Transitional Care Hospital

Sentara Nursing Center - Virginia Beach

<sup>&</sup>lt;sup>1</sup> This data is deemed reliable, however, due to the transient nature of the population and exacting geographic boundaries of the districts, there may be some variation in the data.

<sup>&</sup>lt;sup>2</sup> Figures based on all enrollees with a valid Virginia zip code; individuals enrolled under a temporary detention order are not included

<sup>&</sup>lt;sup>3</sup> Fee-for-Service includes individuals enrolled in adult care residences

<sup>&</sup>lt;sup>4</sup> Individuals are mutually exclusive between FFS, CCC, PACE or MCO categories

<sup>&</sup>lt;sup>5</sup> Based on any Medicare insurance, Part A, Part B or Parts A and B; individuals may be included in FFS, CCC or PACE counts

<sup>&</sup>lt;sup>6</sup> Includes skilled nursing facilities and intermediate care facilities; individuals included in FFS or CCC counts

<sup>&</sup>lt;sup>7</sup> Individuals in waivers may be included in FFS, CCC or MCO counts

<sup>&</sup>lt;sup>8</sup> Excludes transportation and other per member per month costs

<sup>&</sup>lt;sup>9</sup> Full coverage groups may include emergency (i.e., short term) Medicaid enrollees; **Adults** include adults in low-income families with children categories, former foster care and adult refugees; **Children** does not include children in blind, disabled, or pregnant women categories; **Other** includes individuals enrolled in limited benefit categories such as family planning services, the SMI GAP program and certain Medicare beneficiaries; **SMI Gap** is a sub-category of **Other** 

<sup>10</sup> Numbers may not add up to 100% due to rounding

<sup>&</sup>lt;sup>11</sup> Recipients are unduplicated within each category but may be duplicated between categories

<sup>&</sup>lt;sup>12</sup> Includes skilled nursing facilities, intermediate care facilities, home health, consumer directed services and assessments

<sup>&</sup>lt;sup>13</sup> Includes capitation payments to plans

<sup>&</sup>lt;sup>14</sup> Includes laboratory, x-ray, physician and other practitioner claims

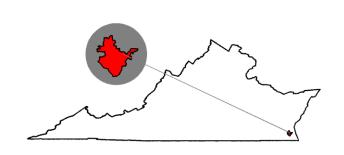
<sup>&</sup>lt;sup>15</sup> Age 85+ is a subset of the 65+ category

<sup>&</sup>lt;sup>16</sup>Does not include health plans participating in the CCC program: Humana, Virginia Premier Health Plan and Anthem

Comprised of part of the City of Virginia Beach

(SFY 2015 Data Below)

<b>Total Population District (2010):</b>	80,281
Medicaid/FAMIS Population <sup>2</sup> :	10,166
Population with Medicaid or FAMIS:	13%
Enrolled Fee-for-Service (FFS) <sup>3</sup> :	2,366
Enrolled Managed Care Organization (MCO):	7,511
Commonwealth Coordinate Care (CCC):	276
In PACE Program <sup>4</sup> :	13
Dually Eligible Medicare Enrollees <sup>5</sup> :	951
In Nursing Facility <sup>6</sup> :	76
In Home/Community-based Waiver <sup>7</sup> :	330
In Money Follows the Person Program (MFP):	3
Total Costs for All recipients <sup>8</sup> :	\$48,883,714



Covered Population <sup>9</sup>	Number	Percent <sup>10</sup>
Adults	991	10%
Aged	351	3%
Blind and Disabled	1,062	10%
Children	5,935	58%
Other	1,529	15%
SMI GAP	42	0%
Pregnant women	298	3%

Service Categories	Total cost	Recipients11
Acute Care	\$4,833,028	1,592
Behavioral Health	\$3,440,545	456
Dental	\$115,703	3,345
Long Term Care <sup>12</sup>	\$7,249,122	341
MCO Payments <sup>13</sup>	\$20,796,712	8,185
Pharmacy	\$728,892	1,368
Primary Care <sup>14</sup>	\$11,719,712	3,096

regnant women	2,0	570
Age Group <sup>15</sup>	Number	Percent <sup>10</sup>
0-20 years	6,303	62%
21-64 years	3,318	33%
65+ years	545	5%
85+ years	113	1%

Medallion 3 Plans Operating in State <sup>16</sup>		
Optima Family Care		
Anthem		
Virginia Premier Health Plan		

Most	Uti	lized	Hosp	itals
TITODE		III Cu		

Sentara Princess Anne Hospital

Virginia Beach Psychiatric Center

Sentara Norfolk General Hospital

Virginia Beach General Hospital

Sentara Leigh Hospital

### **Most Utilized Nursing Facilities**

City of Virginia Beach West Neck Residence

Kindred Nursing and Rehabilitation -River Pointe

Bay Pointe Medical and Rehabilitation Center.

Virginia Shores Health Care

Virginia Beach Health Care and Rehabilitation

<sup>&</sup>lt;sup>1</sup> This data is deemed reliable, however, due to the transient nature of the population and exacting geographic boundaries of the districts, there may be some variation in the data.

<sup>&</sup>lt;sup>2</sup> Figures based on all enrollees with a valid Virginia zip code; individuals enrolled under a temporary detention order are not included

<sup>&</sup>lt;sup>3</sup> Fee-for-Service includes individuals enrolled in adult care residences

<sup>&</sup>lt;sup>4</sup> Individuals are mutually exclusive between FFS, CCC, PACE or MCO categories

<sup>&</sup>lt;sup>5</sup> Based on any Medicare insurance, Part A, Part B or Parts A and B; individuals may be included in FFS, CCC or PACE counts

<sup>&</sup>lt;sup>6</sup> Includes skilled nursing facilities and intermediate care facilities; individuals included in FFS or CCC counts

<sup>&</sup>lt;sup>7</sup> Individuals in waivers may be included in FFS, CCC or MCO counts

<sup>&</sup>lt;sup>8</sup> Excludes transportation and other per member per month costs

<sup>&</sup>lt;sup>9</sup> Full coverage groups may include emergency (i.e., short term) Medicaid enrollees; **Adults** include adults in low-income families with children categories, former foster care and adult refugees; **Children** does not include children in blind, disabled, or pregnant women categories; **Other** includes individuals enrolled in limited benefit categories such as family planning services, the SMI GAP program and certain Medicare beneficiaries; **SMI Gap** is a sub-category of **Other** 

<sup>10</sup> Numbers may not add up to 100% due to rounding

<sup>&</sup>lt;sup>11</sup> Recipients are unduplicated within each category but may be duplicated between categories

<sup>&</sup>lt;sup>12</sup> Includes skilled nursing facilities, intermediate care facilities, home health, consumer directed services and assessments

<sup>&</sup>lt;sup>13</sup> Includes capitation payments to plans

<sup>&</sup>lt;sup>14</sup> Includes laboratory, x-ray, physician and other practitioner claims

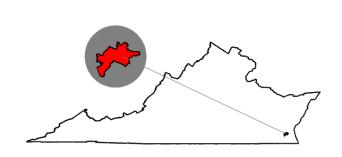
<sup>15</sup> Age 85+ is a subset of the 65+ category

<sup>&</sup>lt;sup>16</sup>Does not include health plans participating in the CCC program: Humana, Virginia Premier Health Plan and Anthem

### Comprised of part of the City of Virginia Beach

(SFY 2015 Data Below)

Total Population District (2010): Medicaid/FAMIS Population <sup>2</sup> :	80,800 12,425
Population with Medicaid or FAMIS:	15%
Enrolled Fee-for-Service (FFS) <sup>3</sup> :	3,286
Enrolled Managed Care Organization (MCO):	8,603
Commonwealth Coordinate Care (CCC):	489
In PACE Program <sup>4</sup> :	47
Dually Eligible Medicare Enrollees <sup>5</sup> :	1,684
In Nursing Facility <sup>6</sup> :	487
In Home/Community-based Waiver <sup>7</sup> :	485
In Money Follows the Person Program (MFP):	16
Total Costs for All recipients <sup>8</sup> :	\$77,968,250



Covered Population <sup>9</sup>	Number	Percent <sup>10</sup>
Adults	1,206	10%
Aged	702	6%
Blind and Disabled	1,545	12%
Children	6,694	54%
Other	1,921	15%
SMI GAP	49	0%
Pregnant women	357	3%

SMI GAP	49	0%
Pregnant women	357	3%
Age Group <sup>15</sup>	Number	Percent <sup>10</sup>
0-20 years	7,105	57%
21-64 years	4,288	35%
65+ years	1,032	8%
85+ years	284	2%

Service Categories	Total cost	Recipients <sup>11</sup>
Acute Care	\$8,533,097	2,161
Behavioral Health	\$4,537,038	547
Dental	\$165,880	3,700
Long Term Care <sup>12</sup>	\$18,769,477	799
MCO Payments <sup>13</sup>	\$26,113,745	9,191
Pharmacy	\$1,224,080	2,017
Primary Care <sup>14</sup>	\$18,624,933	3,969

Medallion 3 Plans Operating in State <sup>16</sup>		
Optima Family Care		
Anthem		
Virginia Premier Health Plan		

	Most	Utilized	Hosp	itals
--	------	----------	------	-------

Virginia Beach Psychiatric Center

Sentara Princess Anne Hospital

Sentara Norfolk General Hospital

Sentara Leigh Hospital

Virginia Beach General Hospital

### **Most Utilized Nursing Facilities**

Sentara Nursing Center-Norfolk

Kindred Nursing and Rehabilitation -River Pointe

Sentara Nursing Center - Virginia Beach

Consulate Healthcare of Norfolk

Kempsville Health and Rehabilitation Center

<sup>&</sup>lt;sup>1</sup> This data is deemed reliable, however, due to the transient nature of the population and exacting geographic boundaries of the districts, there may be some variation in the data.

<sup>&</sup>lt;sup>2</sup> Figures based on all enrollees with a valid Virginia zip code; individuals enrolled under a temporary detention order are not included

<sup>&</sup>lt;sup>3</sup> Fee-for-Service includes individuals enrolled in adult care residences

<sup>&</sup>lt;sup>4</sup> Individuals are mutually exclusive between FFS, CCC, PACE or MCO categories

<sup>&</sup>lt;sup>5</sup> Based on any Medicare insurance, Part A, Part B or Parts A and B; individuals may be included in FFS, CCC or PACE counts

<sup>&</sup>lt;sup>6</sup> Includes skilled nursing facilities and intermediate care facilities; individuals included in FFS or CCC counts

<sup>&</sup>lt;sup>7</sup> Individuals in waivers may be included in FFS, CCC or MCO counts

<sup>&</sup>lt;sup>8</sup> Excludes transportation and other per member per month costs

<sup>&</sup>lt;sup>9</sup> Full coverage groups may include emergency (i.e., short term) Medicaid enrollees; **Adults** include adults in low-income families with children categories, former foster care and adult refugees; **Children** does not include children in blind, disabled, or pregnant women categories; **Other** includes individuals enrolled in limited benefit categories such as family planning services, the SMI GAP program and certain Medicare beneficiaries; **SMI Gap** is a sub-category of **Other** 

<sup>10</sup> Numbers may not add up to 100% due to rounding

<sup>&</sup>lt;sup>11</sup> Recipients are unduplicated within each category but may be duplicated between categories

<sup>&</sup>lt;sup>12</sup> Includes skilled nursing facilities, intermediate care facilities, home health, consumer directed services and assessments

<sup>&</sup>lt;sup>13</sup> Includes capitation payments to plans

<sup>&</sup>lt;sup>14</sup> Includes laboratory, x-ray, physician and other practitioner claims

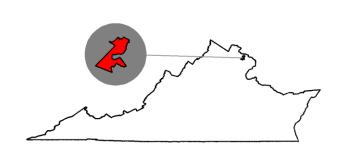
<sup>&</sup>lt;sup>15</sup> Age 85+ is a subset of the 65+ category

<sup>&</sup>lt;sup>16</sup>Does not include health plans participating in the CCC program: Humana, Virginia Premier Health Plan and Anthem

### Comprised of part of Fairfax and Loudoun Counties

(SFY 2015 Data Below)

Total Population District (2010):	80,747
Medicaid/FAMIS Population <sup>2</sup> :	10,691
Population with Medicaid or FAMIS:	13%
Enrolled Fee-for-Service (FFS) <sup>3</sup> :	2,280
Enrolled Managed Care Organization (MCO):	8,397
Commonwealth Coordinate Care (CCC):	9
In PACE Program <sup>4</sup> :	5
Dually Eligible Medicare Enrollees <sup>5</sup> :	800
In Nursing Facility <sup>6</sup> :	29
In Home/Community-based Waiver <sup>7</sup> :	254
In Money Follows the Person Program (MFP):	0
Total Costs for All recipients <sup>8</sup> :	\$33,187,699



Covered Population <sup>9</sup>	Number	Percent <sup>10</sup>
Adults	482	5%
Aged	552	5%
Blind and Disabled	512	5%
Children	7,680	72%
Other	844	8%
SMI GAP	9	0%
Pregnant women	621	6%

Service Categories	1 otal cost	Recipients
Acute Care	\$5,173,552	1,801
Behavioral Health	\$1,527,218	192
Dental	\$445,816	4,189
Long Term Care <sup>12</sup>	\$4,146,453	229
MCO Payments <sup>13</sup>	\$15,582,280	8,471
Pharmacy	\$401,555	877
Primary Care <sup>14</sup>	\$5,910,825	3,240

1 regnant women	021	070
Age Group <sup>15</sup>	Number	Percent <sup>10</sup>
0-20 years	7,926	74%
21-64 years	2,038	19%
65+ years	727	7%
85+ years	132	1%

Medallion 3 Plans Operating in State <sup>16</sup>		
Anthem		
NTotal Health		

### **Most Utilized Hospitals**

**INOVA Fairfax Hospital** 

Fair Oaks Hospital

Loudoun Memorial Hospital

Columbia Reston Hospital Center

**Dominion Hospital** 

### **Most Utilized Nursing Facilities**

Cameron Glen Health and Rehabilitation Center

Birmingham Green

Cherrydale Health and Rehabilitation Center

Manor Care of Arlington Virginia LLC

Sleepy Hollow Manor

<sup>&</sup>lt;sup>1</sup> This data is deemed reliable, however, due to the transient nature of the population and exacting geographic boundaries of the districts, there may be some variation in the data.

<sup>&</sup>lt;sup>2</sup> Figures based on all enrollees with a valid Virginia zip code; individuals enrolled under a temporary detention order are not included

<sup>&</sup>lt;sup>3</sup> Fee-for-Service includes individuals enrolled in adult care residences

<sup>&</sup>lt;sup>4</sup> Individuals are mutually exclusive between FFS, CCC, PACE or MCO categories

<sup>&</sup>lt;sup>5</sup> Based on any Medicare insurance, Part A, Part B or Parts A and B; individuals may be included in FFS, CCC or PACE counts

<sup>&</sup>lt;sup>6</sup> Includes skilled nursing facilities and intermediate care facilities; individuals included in FFS or CCC counts

<sup>&</sup>lt;sup>7</sup> Individuals in waivers may be included in FFS, CCC or MCO counts

<sup>&</sup>lt;sup>8</sup> Excludes transportation and other per member per month costs

Full coverage groups may include emergency (i.e., short term) Medicaid enrollees; **Adults** include adults in low-income families with children categories, former foster care and adult refugees; **Children** does not include children in blind, disabled, or pregnant women categories; **Other** includes individuals enrolled in limited benefit categories such as family planning services, the SMI GAP program and certain Medicare beneficiaries; **SMI Gap** is a sub-category of **Other** 

<sup>10</sup> Numbers may not add up to 100% due to rounding

<sup>11</sup> Recipients are unduplicated within each category but may be duplicated between categories

<sup>&</sup>lt;sup>12</sup> Includes skilled nursing facilities, intermediate care facilities, home health, consumer directed services and assessments

<sup>&</sup>lt;sup>13</sup> Includes capitation payments to plans

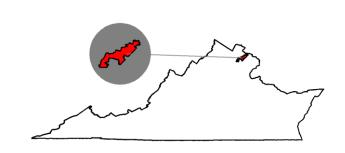
<sup>&</sup>lt;sup>14</sup> Includes laboratory, x-ray, physician and other practitioner claims

<sup>&</sup>lt;sup>15</sup> Age 85+ is a subset of the 65+ category

<sup>&</sup>lt;sup>16</sup>Does not include health plans participating in the CCC program: Humana, Virginia Premier Health Plan and Anthem

Comprised of part of Loudoun and Prince William Counties (SFY 2015 Data Below)

<b>Total Population District (2010):</b>	79,275
<b>Medicaid/FAMIS Population<sup>2</sup>:</b>	8,042
Population with Medicaid or FAMIS:	10%
Enrolled Fee-for-Service (FFS) <sup>3</sup> :	2,013
Enrolled Managed Care Organization (MCO):	5,986
Commonwealth Coordinate Care (CCC):	43
In PACE Program <sup>4</sup> :	0
Dually Eligible Medicare Enrollees <sup>5</sup> :	789
In Nursing Facility <sup>6</sup> :	95
In Home/Community-based Waiver <sup>7</sup> :	276
In Money Follows the Person Program (MFP):	1
Total Costs for All recipients <sup>8</sup> :	\$28,124,202



Covered Population <sup>9</sup>	Number	Percent <sup>10</sup>
Adults	546	7%
Aged	649	8%
Blind and Disabled	473	6%
Children	5,310	66%
Other	771	10%
SMI GAP	8	0%
Pregnant women	293	4%

Service Categories	Total cost	Recipients
Acute Care	\$3,651,076	1,259
Behavioral Health	\$1,204,242	119
Dental	\$366,116	2,882
Long Term Care <sup>12</sup>	\$5,915,340	286
MCO Payments <sup>13</sup>	\$12,273,783	5,992
Pharmacy	\$216,559	778
Primary Care <sup>14</sup>	\$4,497,087	2,405

8		
Age Group <sup>15</sup>	Number	Percent <sup>10</sup>
0-20 years	5,546	69%
21-64 years	1,677	21%
65+ years	819	10%
85+ years	145	2%

Medallion 3 Plans Operating in State <sup>16</sup>			
Anthem			
INTotal Health			

### **Most Utilized Hospitals**

Loudoun Memorial Hospital

Columbia Reston Hospital Center

**INOVA Fairfax Hospital** 

**Dominion Hospital** 

Fair Oaks Hospital

### **Most Utilized Nursing Facilities**

Cameron Glen Health and Rehabilitation Center

Heritage Hall Nursing and Rehabilitation Center

Fauquier Health Rehabilitation and Nursing Center

Gainesville Health and Rehabilitation

Commonwealth Health and Rehabilitation Center

<sup>&</sup>lt;sup>1</sup> This data is deemed reliable, however, due to the transient nature of the population and exacting geographic boundaries of the districts, there may be some variation in the data.

<sup>&</sup>lt;sup>2</sup> Figures based on all enrollees with a valid Virginia zip code; individuals enrolled under a temporary detention order are not included

<sup>&</sup>lt;sup>3</sup> Fee-for-Service includes individuals enrolled in adult care residences

<sup>&</sup>lt;sup>4</sup> Individuals are mutually exclusive between FFS, CCC, PACE or MCO categories

<sup>&</sup>lt;sup>5</sup> Based on any Medicare insurance, Part A, Part B or Parts A and B; individuals may be included in FFS, CCC or PACE counts

<sup>&</sup>lt;sup>6</sup> Includes skilled nursing facilities and intermediate care facilities; individuals included in FFS or CCC counts

<sup>&</sup>lt;sup>7</sup> Individuals in waivers may be included in FFS, CCC or MCO counts

<sup>&</sup>lt;sup>8</sup> Excludes transportation and other per member per month costs

Full coverage groups may include emergency (i.e., short term) Medicaid enrollees; **Adults** include adults in low-income families with children categories, former foster care and adult refugees; **Children** does not include children in blind, disabled, or pregnant women categories; **Other** includes individuals enrolled in limited benefit categories such as family planning services, the SMI GAP program and certain Medicare beneficiaries; **SMI Gap** is a sub-category of **Other** 

<sup>&</sup>lt;sup>10</sup> Numbers may not add up to 100% due to rounding

<sup>&</sup>lt;sup>11</sup> Recipients are unduplicated within each category but may be duplicated between categories

<sup>&</sup>lt;sup>12</sup> Includes skilled nursing facilities, intermediate care facilities, home health, consumer directed services and assessments

<sup>&</sup>lt;sup>13</sup> Includes capitation payments to plans


<sup>&</sup>lt;sup>14</sup> Includes laboratory, x-ray, physician and other practitioner claims

<sup>&</sup>lt;sup>15</sup> Age 85+ is a subset of the 65+ category

<sup>&</sup>lt;sup>16</sup>Does not include health plans participating in the CCC program: Humana, Virginia Premier Health Plan and Anthem

Comprised of part of Fauquier, Spotsylvania, and Stafford Counties; and part of the City of Fredericksburg (SFY 2015 Data Below)

Total Population District (2010): Medicaid/FAMIS Population <sup>2</sup> :	80,191 11,392
Population with Medicaid or FAMIS:	14%
Enrolled Fee-for-Service (FFS) <sup>3</sup> :	2,859
Enrolled Managed Care Organization (MCO):	8,243
Commonwealth Coordinate Care (CCC):	289
In PACE Program <sup>4</sup> :	1
Dually Eligible Medicare Enrollees <sup>5</sup> :	1,214
In Nursing Facility <sup>6</sup> :	268
In Home/Community-based Waiver <sup>7</sup> :	412
In Money Follows the Person Program (MFP):	0
Total Costs for All recipients <sup>8</sup> :	\$53,354,619



**Total cost** 

**Recipients** 

Covered Population <sup>9</sup>	Number	Percent <sup>10</sup>
Adults	1,173	10%
Aged	401	4%
Blind and Disabled	1,090	10%
Children	6,579	58%
Other	1,757	15%
SMI GAP	5	0%
Pregnant women	392	3%

Acute Care	\$5,170,604	1,765
Behavioral Health	\$4,078,161	408
Dental	\$208,738	3,898
Long Term Care <sup>12</sup>	\$10,863,650	431
MCO Payments <sup>13</sup>	\$22,778,560	8,513
Pharmacy	\$736,240	1,353
Primary Care <sup>14</sup>	\$9,518,666	3,421
Medallion 3 Plans Operating in State <sup>16</sup>		

8		
Age Group <sup>15</sup>	Number	Percent <sup>10</sup>
0-20 years	6,960	61%
21-64 years	3,696	32%
65+ years	736	6%
85+ years	165	1%

Medamon 5 Plans Operating in State
Anthem
Virginia Premier Health Plan

### **Most Utilized Hospitals**

Mary Washington Hospital

Stafford Hospital LLC

Fauquier Hospital

Spotsylvania Medical Center, Inc.

Mary Washington Healthcare Clinical Services

### **Most Utilized Nursing Facilities**

Golden Livingcenter-Fredericksburg

Fredericksburg Health Care LLC

Falls Run Nursing and Rehabilitation Center

Culpeper Health and Rehabilitation Center

Woodmont Center

**Service Categories** 

<sup>&</sup>lt;sup>1</sup> This data is deemed reliable, however, due to the transient nature of the population and exacting geographic boundaries of the districts, there may be some variation in the data.

<sup>&</sup>lt;sup>2</sup> Figures based on all enrollees with a valid Virginia zip code; individuals enrolled under a temporary detention order are not included

<sup>&</sup>lt;sup>3</sup> Fee-for-Service includes individuals enrolled in adult care residences

<sup>&</sup>lt;sup>4</sup> Individuals are mutually exclusive between FFS, CCC, PACE or MCO categories

<sup>&</sup>lt;sup>5</sup> Based on any Medicare insurance, Part A, Part B or Parts A and B; individuals may be included in FFS, CCC or PACE counts

<sup>&</sup>lt;sup>6</sup> Includes skilled nursing facilities and intermediate care facilities; individuals included in FFS or CCC counts

<sup>&</sup>lt;sup>7</sup> Individuals in waivers may be included in FFS, CCC or MCO counts

<sup>&</sup>lt;sup>8</sup> Excludes transportation and other per member per month costs

<sup>&</sup>lt;sup>9</sup> Full coverage groups may include emergency (i.e., short term) Medicaid enrollees; **Adults** include adults in low-income families with children categories, former foster care and adult refugees; **Children** does not include children in blind, disabled, or pregnant women categories; **Other** includes individuals enrolled in limited benefit categories such as family planning services, the SMI GAP program and certain Medicare beneficiaries; **SMI Gap** is a sub-category of **Other** 

<sup>10</sup> Numbers may not add up to 100% due to rounding

<sup>&</sup>lt;sup>11</sup> Recipients are unduplicated within each category but may be duplicated between categories

<sup>&</sup>lt;sup>12</sup> Includes skilled nursing facilities, intermediate care facilities, home health, consumer directed services and assessments

<sup>&</sup>lt;sup>13</sup> Includes capitation payments to plans

<sup>&</sup>lt;sup>14</sup> Includes laboratory, x-ray, physician and other practitioner claims

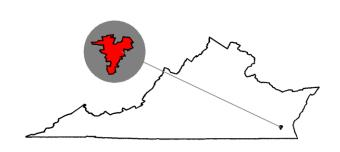
<sup>&</sup>lt;sup>15</sup> Age 85+ is a subset of the 65+ category

<sup>&</sup>lt;sup>16</sup>Does not include health plans participating in the CCC program: Humana, Virginia Premier Health Plan and Anthem

Comprised of part of the City of Norfolk (SFY 2015 Data Below)

\$130,289,021

Total Population District (2010):	79,614
Medicaid/FAMIS Population <sup>2</sup> :	24,475
Population with Medicaid or FAMIS:	31%
Enrolled Fee-for-Service (FFS) <sup>3</sup> :	5,555
Enrolled Managed Care Organization (MCO):	17,598
Commonwealth Coordinate Care (CCC):	1,291
In PACE Program <sup>4</sup> :	31
Dually Eligible Medicare Enrollees <sup>5</sup> :	3,297
In Nursing Facility <sup>6</sup> :	433
In Home/Community-based Waiver <sup>7</sup> :	723



Covered Population <sup>9</sup>	Number	Percent <sup>10</sup>
Adults	2,822	12%
Aged	933	4%
Blind and Disabled	3,716	15%
Children	12,412	51%
Other	4,002	16%
SMI GAP	104	0%
Pregnant women	590	2%

In Money Follows the Person Program (MFP):

Total Costs for All recipients<sup>8</sup>:

Service Categories	Total cost	Recipients <sup>11</sup>
Acute Care	\$12,284,748	4,330
Behavioral Health	\$16,473,505	1,404
Dental	\$186,775	6,614
Long Term Care <sup>12</sup>	\$18,833,316	1,086
MCO Payments <sup>13</sup>	\$66,786,491	18,875
Pharmacy	\$1,400,571	2,917
Primary Care <sup>14</sup>	\$14,323,613	7,167

regnant women	370	270
Age Group <sup>15</sup>	Number	Percent <sup>10</sup>
0-20 years	13,192	54%
21-64 years	9,450	39%
65+ years	1,833	7%
85+ years	266	1%

Medallion 3 Plans Operating in State <sup>16</sup>
Optima Family Care
Anthem
Virginia Premier Health Plan

Most	Uti	lized	Hosp	itals
TITODE		III Cu		

Sentara Norfolk General Hospital

Bon Secours Depaul Medical Center

Virginia Beach Psychiatric Center

Chesapeake General Hospital

Sentara Leigh Hospital

### **Most Utilized Nursing Facilities**

Consulate Healthcare of Norfolk

Norfolk Health and Rehabilitation Center

**Envoy of Thornton Hall** 

Norfolk Opco, LLC

Bay Pointe Medical and Rehabilitation Center.

<sup>&</sup>lt;sup>1</sup> This data is deemed reliable, however, due to the transient nature of the population and exacting geographic boundaries of the districts, there may be some variation in the data.

<sup>&</sup>lt;sup>2</sup> Figures based on all enrollees with a valid Virginia zip code; individuals enrolled under a temporary detention order are not included

<sup>&</sup>lt;sup>3</sup> Fee-for-Service includes individuals enrolled in adult care residences

<sup>&</sup>lt;sup>4</sup> Individuals are mutually exclusive between FFS, CCC, PACE or MCO categories

<sup>&</sup>lt;sup>5</sup> Based on any Medicare insurance, Part A, Part B or Parts A and B; individuals may be included in FFS, CCC or PACE counts

<sup>&</sup>lt;sup>6</sup> Includes skilled nursing facilities and intermediate care facilities; individuals included in FFS or CCC counts

<sup>&</sup>lt;sup>7</sup> Individuals in waivers may be included in FFS, CCC or MCO counts

<sup>&</sup>lt;sup>8</sup> Excludes transportation and other per member per month costs

<sup>&</sup>lt;sup>9</sup> Full coverage groups may include emergency (i.e., short term) Medicaid enrollees; **Adults** include adults in low-income families with children categories, former foster care and adult refugees; **Children** does not include children in blind, disabled, or pregnant women categories; **Other** includes individuals enrolled in limited benefit categories such as family planning services, the SMI GAP program and certain Medicare beneficiaries; **SMI Gap** is a sub-category of **Other** 

<sup>&</sup>lt;sup>10</sup> Numbers may not add up to 100% due to rounding

<sup>&</sup>lt;sup>11</sup> Recipients are unduplicated within each category but may be duplicated between categories

<sup>&</sup>lt;sup>12</sup> Includes skilled nursing facilities, intermediate care facilities, home health, consumer directed services and assessments

<sup>&</sup>lt;sup>13</sup> Includes capitation payments to plans

<sup>&</sup>lt;sup>14</sup> Includes laboratory, x-ray, physician and other practitioner claims

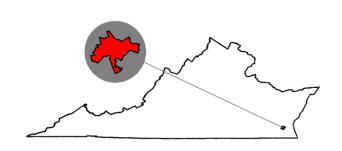
<sup>&</sup>lt;sup>15</sup> Age 85+ is a subset of the 65+ category

<sup>&</sup>lt;sup>16</sup>Does not include health plans participating in the CCC program: Humana, Virginia Premier Health Plan and Anthem

# Medicaid At-A-Glance<sup>1</sup> January 2016 – House District 90 Comprised of part of the Cities of Norfolk and Virginia Beach

(SFY 2015 Data Below)

Total Population District (2010): Medicaid/FAMIS Population <sup>2</sup> :	80,425 24,339
Population with Medicaid or FAMIS:	30%
Enrolled Fee-for-Service (FFS) <sup>3</sup> :	5,613
Enrolled Managed Care Organization (MCO):	17,655
Commonwealth Coordinate Care (CCC):	1,024
In PACE Program <sup>4</sup> :	47
Dually Eligible Medicare Enrollees <sup>5</sup> :	2,963
In Nursing Facility <sup>6</sup> :	412
In Home/Community-based Waiver <sup>7</sup> :	691
In Money Follows the Person Program (MFP):	18
Total Costs for All recipients <sup>8</sup> :	\$132,662,373



Covered Population <sup>9</sup>	Number	Percent <sup>10</sup>
Adults	2,668	11%
Aged	847	3%
Blind and Disabled	3,184	13%
Children	13,095	54%
Other	3,903	16%
SMI GAP	115	0%
Pregnant women	642	3%

Acute Care	\$19,715,296	4,056
Behavioral Health	\$13,247,868	1,096
Dental	\$190,206	7,128
Long Term Care <sup>12</sup>	\$24,622,856	973
MCO Payments <sup>13</sup>	\$57,898,284	18,186
Pharmacy	\$1,441,694	3,031
Primary Care <sup>14</sup>	\$15,546,168	7,000
		. 16

1 regnant women	042	370
Age Group <sup>15</sup>	Number	Percent <sup>10</sup>
0-20 years	13,993	57%
21-64 years	8,740	36%
65+ years	1,606	7%
85+ years	299	1%

Medamon 5 Plans Operating in State
Optima Family Care
Anthem
Virginia Premier Health Plan

Most	Util	ized	Ho	spi	tal	S

Sentara Norfolk General Hospital

### Sentara Leigh Hospital

Virginia Beach Psychiatric Center

#### Lake Taylor Hospital

Bon Secours Depaul Medical Center

### **Most Utilized Nursing Facilities**

Autumn Care of Norfolk

St. Mary's Infant Home

Heritage Hall-Virginia Beach

Lake Taylor Transitional Care Hospital

Beth Sholom Home of Eastern Virginia

<sup>&</sup>lt;sup>1</sup> This data is deemed reliable, however, due to the transient nature of the population and exacting geographic boundaries of the districts, there may be some variation in the data.

<sup>&</sup>lt;sup>2</sup> Figures based on all enrollees with a valid Virginia zip code; individuals enrolled under a temporary detention order are not included

<sup>&</sup>lt;sup>3</sup> Fee-for-Service includes individuals enrolled in adult care residences

<sup>&</sup>lt;sup>4</sup> Individuals are mutually exclusive between FFS, CCC, PACE or MCO categories

<sup>&</sup>lt;sup>5</sup> Based on any Medicare insurance, Part A, Part B or Parts A and B; individuals may be included in FFS, CCC or PACE counts

<sup>&</sup>lt;sup>6</sup> Includes skilled nursing facilities and intermediate care facilities; individuals included in FFS or CCC counts

<sup>&</sup>lt;sup>7</sup> Individuals in waivers may be included in FFS, CCC or MCO counts

<sup>&</sup>lt;sup>8</sup> Excludes transportation and other per member per month costs

<sup>&</sup>lt;sup>9</sup> Full coverage groups may include emergency (i.e., short term) Medicaid enrollees; **Adults** include adults in low-income families with children categories, former foster care and adult refugees; **Children** does not include children in blind, disabled, or pregnant women categories; **Other** includes individuals enrolled in limited benefit categories such as family planning services, the SMI GAP program and certain Medicare beneficiaries; **SMI Gap** is a sub-category of **Other** 

<sup>10</sup> Numbers may not add up to 100% due to rounding

<sup>&</sup>lt;sup>11</sup> Recipients are unduplicated within each category but may be duplicated between categories

<sup>&</sup>lt;sup>12</sup> Includes skilled nursing facilities, intermediate care facilities, home health, consumer directed services and assessments

<sup>&</sup>lt;sup>13</sup> Includes capitation payments to plans

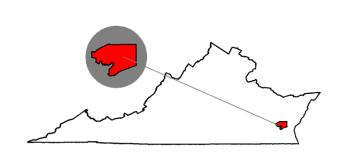
<sup>&</sup>lt;sup>14</sup> Includes laboratory, x-ray, physician and other practitioner claims

<sup>&</sup>lt;sup>15</sup> Age 85+ is a subset of the 65+ category

<sup>&</sup>lt;sup>16</sup>Does not include health plans participating in the CCC program: Humana, Virginia Premier Health Plan and Anthem

Comprised of all of the City of Poquoson; part of the City of Hampton; and part of York County (SFY 2015 Data Below)

Total Population District (2010):	79,229
Medicaid/FAMIS Population <sup>2</sup> :	9,426
Population with Medicaid or FAMIS:	12%
Enrolled Fee-for-Service (FFS) <sup>3</sup> :	2,384
Enrolled Managed Care Organization (MCO):	6,731
Commonwealth Coordinate Care (CCC):	280
In PACE Program <sup>4</sup> :	31
Dually Eligible Medicare Enrollees <sup>5</sup> :	976
In Nursing Facility <sup>6</sup> :	122
In Home/Community-based Waiver <sup>7</sup> :	227
In Money Follows the Person Program (MFP):	1
Total Costs for All recipients <sup>8</sup> :	\$43,608,006



Covered Population <sup>9</sup>	Number	Percent <sup>10</sup>
Adults	1,122	12%
Aged	276	3%
Blind and Disabled	1,132	12%
Children	5,087	54%
Other	1,529	16%
SMI GAP	42	0%
Pregnant women	280	3%

Service Categories	Total cost	Recipients <sup>11</sup>
Acute Care	\$5,197,830	1,432
Behavioral Health	\$5,021,866	642
Dental	\$192,070	2,582
Long Term Care <sup>12</sup>	\$3,942,967	291
MCO Payments <sup>13</sup>	\$19,939,651	6,685
Pharmacy	\$585,782	1,218
Primary Care <sup>14</sup>	\$8,727,840	2,657

1108		- , ,
Age Group <sup>15</sup>	Number	Percent <sup>10</sup>
0-20 years	5,458	58%
21-64 years	3,462	37%
65+ years	506	5%
85+ years	127	1%

Medallion 3 Plans Operating in State <sup>16</sup>
Anthem
Optima Family Care

	1	Most	Ut	ilized	losp	ital	S

Riverside Hospital

Riverside Behavioral Health Center

Sentara Hampton General Hospital

Mary Immaculate Hospital

Sentara Norfolk General Hospital

### **Most Utilized Nursing Facilities**

**Bayside Convalescent Center Poquoson** 

Coliseum Park Nursing Home

The Gardens At Warwick Forest

Bay Pointe Medical and Rehabilitation Center.

Newport News Nursing and Rehabilitation

<sup>&</sup>lt;sup>1</sup> This data is deemed reliable, however, due to the transient nature of the population and exacting geographic boundaries of the districts, there may be some variation in the data.

<sup>&</sup>lt;sup>2</sup> Figures based on all enrollees with a valid Virginia zip code; individuals enrolled under a temporary detention order are not included

<sup>&</sup>lt;sup>3</sup> Fee-for-Service includes individuals enrolled in adult care residences

<sup>&</sup>lt;sup>4</sup> Individuals are mutually exclusive between FFS, CCC, PACE or MCO categories

<sup>&</sup>lt;sup>5</sup> Based on any Medicare insurance, Part A, Part B or Parts A and B; individuals may be included in FFS, CCC or PACE counts

<sup>&</sup>lt;sup>6</sup> Includes skilled nursing facilities and intermediate care facilities; individuals included in FFS or CCC counts

<sup>&</sup>lt;sup>7</sup> Individuals in waivers may be included in FFS, CCC or MCO counts

<sup>&</sup>lt;sup>8</sup> Excludes transportation and other per member per month costs

<sup>&</sup>lt;sup>9</sup> Full coverage groups may include emergency (i.e., short term) Medicaid enrollees; Adults include adults in low-income families with children categories, former foster care and adult refugees; Children does not include children in blind, disabled, or pregnant women categories; Other includes individuals enrolled in limited benefit categories such as family planning services, the SMI GAP program and certain Medicare beneficiaries; SMI Gap is a sub-category of Other
Numbers may not add up to 100% due to rounding

<sup>11</sup> Recipients are unduplicated within each category but may be duplicated between categories

<sup>&</sup>lt;sup>12</sup> Includes skilled nursing facilities, intermediate care facilities, home health, consumer directed services and assessments

<sup>&</sup>lt;sup>13</sup> Includes capitation payments to plans

<sup>&</sup>lt;sup>14</sup> Includes laboratory, x-ray, physician and other practitioner claims

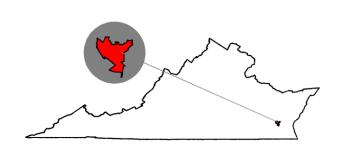
<sup>&</sup>lt;sup>15</sup> Age 85+ is a subset of the 65+ category

<sup>&</sup>lt;sup>16</sup>Does not include health plans participating in the CCC program: Humana, Virginia Premier Health Plan and Anthem

Comprised of part of the City of Hampton

(SFY 2015 Data Below)

<b>Total Population District (2010):</b>	79,689
Medicaid/FAMIS Population <sup>2</sup> :	20,800
Population with Medicaid or FAMIS:	26%
Enrolled Fee-for-Service (FFS) <sup>3</sup> :	4,928
Enrolled Managed Care Organization (MCO):	14,926
Commonwealth Coordinate Care (CCC):	866
In PACE Program <sup>4</sup> :	80
Dually Eligible Medicare Enrollees <sup>5</sup> :	2,541
In Nursing Facility <sup>6</sup> :	317
In Home/Community-based Waiver <sup>7</sup> :	527
In Money Follows the Person Program (MFP):	3
Total Costs for All recipients <sup>8</sup> :	\$105,714,580



Covered Population <sup>9</sup>	Number	Percent <sup>10</sup>
Adults	2,723	13%
Aged	720	3%
Blind and Disabled	2,807	14%
Children	10,735	52%
Other	3,368	16%
SMI GAP	66	0%
Pregnant women	447	2%

Service Categories	Total cost	Recipients
Acute Care	\$10,784,185	3,256
Behavioral Health	\$13,987,308	1,501
Dental	\$372,957	5,743
Long Term Care <sup>12</sup>	\$15,227,758	813
MCO Payments <sup>13</sup>	\$50,828,459	15,034
Pharmacy	\$897,518	2,534
Primary Care <sup>14</sup>	\$13,616,395	5,663

i regnant women	,	270
Age Group <sup>15</sup>	Number	Percent <sup>10</sup>
0-20 years	11,554	56%
21-64 years	7,848	38%
65+ years	1,398	7%
85+ years	299	1%

Medallion 3 Plans Operating in State <sup>16</sup>
Anthem
Optima Family Care
Virginia Premier Health Plan

### **Most Utilized Hospitals**

Riverside Hospital

Riverside Behavioral Health Center

Sentara Hampton General Hospital

Mary Immaculate Hospital

Sentara Norfolk General Hospital

### **Most Utilized Nursing Facilities**

Coliseum Park Nursing Home

Riverside Rehabilitation Center At Hampton

Sentara Nursing Center-Hampton

The ARC of the Virginia Peninsula

Northampton Convalescent Center

<sup>&</sup>lt;sup>1</sup> This data is deemed reliable, however, due to the transient nature of the population and exacting geographic boundaries of the districts, there may be some variation in the data.

Figures based on all enrollees with a valid Virginia zip code; individuals enrolled under a temporary detention order are not included

<sup>&</sup>lt;sup>3</sup> Fee-for-Service includes individuals enrolled in adult care residences

<sup>&</sup>lt;sup>4</sup> Individuals are mutually exclusive between FFS, CCC, PACE or MCO categories

<sup>&</sup>lt;sup>5</sup> Based on any Medicare insurance, Part A, Part B or Parts A and B; individuals may be included in FFS, CCC or PACE counts

<sup>&</sup>lt;sup>6</sup> Includes skilled nursing facilities and intermediate care facilities; individuals included in FFS or CCC counts

<sup>&</sup>lt;sup>7</sup> Individuals in waivers may be included in FFS, CCC or MCO counts

<sup>&</sup>lt;sup>8</sup> Excludes transportation and other per member per month costs

<sup>&</sup>lt;sup>9</sup> Full coverage groups may include emergency (i.e., short term) Medicaid enrollees; **Adults** include adults in low-income families with children categories, former foster care and adult refugees; Children does not include children in blind, disabled, or pregnant women categories; Other includes individuals enrolled in limited benefit categories such as family planning services, the SMI GAP program and certain Medicare beneficiaries; SMI Gap is a sub-category of Other

<sup>10</sup> Numbers may not add up to 100% due to rounding

<sup>11</sup> Recipients are unduplicated within each category but may be duplicated between categories

<sup>&</sup>lt;sup>12</sup> Includes skilled nursing facilities, intermediate care facilities, home health, consumer directed services and assessments

<sup>&</sup>lt;sup>13</sup> Includes capitation payments to plans

<sup>&</sup>lt;sup>14</sup> Includes laboratory, x-ray, physician and other practitioner claims

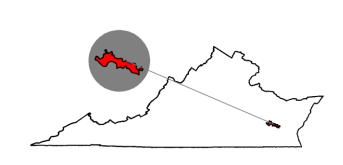
<sup>&</sup>lt;sup>15</sup> Age 85+ is a subset of the 65+ category

<sup>&</sup>lt;sup>16</sup>Does not include health plans participating in the CCC program: Humana, Virginia Premier Health Plan and Anthem

Comprised of all of the City of Williamsburg; part of James City and York Counties; and part of the City of

## Newport News (SFY 2015 Data Below)

	(SFY 2015 Data I
<b>Total Population District (2010):</b>	79,211
Medicaid/FAMIS Population <sup>2</sup> :	11,202
Population with Medicaid or FAMIS:	14%
Enrolled Fee-for-Service (FFS) <sup>3</sup> :	2,650
Enrolled Managed Care Organization (MCO):	8,075
Commonwealth Coordinate Care (CCC):	441
In PACE Program <sup>4</sup> :	36
Dually Eligible Medicare Enrollees <sup>5</sup> :	1,247
In Nursing Facility <sup>6</sup> :	352
In Home/Community-based Waiver <sup>7</sup> :	173
In Money Follows the Person Program (MFP):	8
Total Costs for All recipients <sup>8</sup> :	\$64,149,201



Covered Population <sup>9</sup>	Number	Percent <sup>10</sup>
Adults	1,168	10%
Aged	486	4%
Blind and Disabled	1,126	10%
Children	6,323	56%
Other	1,757	16%
SMI GAP	31	0%
Pregnant women	342	3%

Service Categories	Total Cost	Recipients
Acute Care	\$7,183,844	2,017
Behavioral Health	\$5,515,316	557
Dental	\$139,361	3,242
Long Term Care <sup>12</sup>	\$22,093,091	559
MCO Payments <sup>13</sup>	\$23,584,528	8,652
Pharmacy	\$616,362	1,434
Primary Care <sup>14</sup>	\$5,016,698	3,289
		17

· ·		
Age Group <sup>15</sup>	Number	Percent <sup>10</sup>
0-20 years	6,677	60%
21-64 years	3,788	34%
65+ years	737	7%
85+ years	207	2%

Medallion 3 Plans Operating in State <sup>16</sup>
Anthem
Optima Family Care

### **Most Utilized Hospitals**

Sentara Williamsburg Community Hospital

#### Riverside Hospital

Riverside Behavioral Health Center

#### Mary Immaculate Hospital

The Pavilion At Williamsburg Place

### **Most Utilized Nursing Facilities**

Envoy of Williamsburg, LLC

The Gardens At Warwick Forest

Eastern State Hospital

St. Francis Nursing Center

Williamsburg Facility Operations LLC

<sup>&</sup>lt;sup>1</sup> This data is deemed reliable, however, due to the transient nature of the population and exacting geographic boundaries of the districts, there may be some variation in the data.

<sup>&</sup>lt;sup>2</sup> Figures based on all enrollees with a valid Virginia zip code; individuals enrolled under a temporary detention order are not included

<sup>&</sup>lt;sup>3</sup> Fee-for-Service includes individuals enrolled in adult care residences

<sup>&</sup>lt;sup>4</sup> Individuals are mutually exclusive between FFS, CCC, PACE or MCO categories

<sup>&</sup>lt;sup>5</sup> Based on any Medicare insurance, Part A, Part B or Parts A and B; individuals may be included in FFS, CCC or PACE counts

<sup>&</sup>lt;sup>6</sup> Includes skilled nursing facilities and intermediate care facilities; individuals included in FFS or CCC counts

<sup>&</sup>lt;sup>7</sup> Individuals in waivers may be included in FFS, CCC or MCO counts

<sup>&</sup>lt;sup>8</sup> Excludes transportation and other per member per month costs

<sup>&</sup>lt;sup>9</sup> Full coverage groups may include emergency (i.e., short term) Medicaid enrollees; **Adults** include adults in low-income families with children categories, former foster care and adult refugees; **Children** does not include children in blind, disabled, or pregnant women categories; **Other** includes individuals enrolled in limited benefit categories such as family planning services, the SMI GAP program and certain Medicare beneficiaries; **SMI Gap** is a sub-category of **Other** 

<sup>10</sup> Numbers may not add up to 100% due to rounding

<sup>11</sup> Recipients are unduplicated within each category but may be duplicated between categories

<sup>&</sup>lt;sup>12</sup> Includes skilled nursing facilities, intermediate care facilities, home health, consumer directed services and assessments

<sup>&</sup>lt;sup>13</sup> Includes capitation payments to plans

<sup>&</sup>lt;sup>14</sup> Includes laboratory, x-ray, physician and other practitioner claims

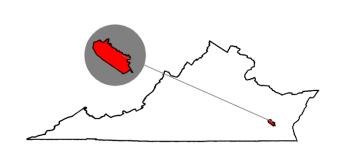
<sup>&</sup>lt;sup>15</sup> Age 85+ is a subset of the 65+ category

<sup>&</sup>lt;sup>16</sup>Does not include health plans participating in the CCC program: Humana, Virginia Premier Health Plan and Anthem

### Comprised of part of the City of Newport News

(SFY 2015 Data Below)

Total Population District (2010): Medicaid/FAMIS Population <sup>2</sup> :	79,429 12,901
Population with Medicaid or FAMIS:	16%
Enrolled Fee-for-Service (FFS) <sup>3</sup> :	3,257
Enrolled Managed Care Organization (MCO):	9,183
Commonwealth Coordinate Care (CCC):	415
In PACE Program <sup>4</sup> :	46
Dually Eligible Medicare Enrollees <sup>5</sup> :	1,365
In Nursing Facility <sup>6</sup> :	135
In Home/Community-based Waiver <sup>7</sup> :	222
In Money Follows the Person Program (MFP):	6
Total Costs for All recipients <sup>8</sup> :	\$53,825,559



Covered Population <sup>9</sup>	Number	Percent <sup>10</sup>
Adults	1,542	12%
Aged	375	3%
Blind and Disabled	1,420	11%
Children	6,957	54%
Other	2,181	17%
SMI GAP	38	0%
Pregnant women	426	3%

Service Categories	Total cost	Recipients <sup>11</sup>
Acute Care	\$6,509,217	2,152
Behavioral Health	\$5,127,298	663
Dental	\$178,795	3,622
Long Term Care <sup>12</sup>	\$6,745,222	339
MCO Payments <sup>13</sup>	\$26,181,523	9,650
Pharmacy	\$498,051	1,483
Primary Care <sup>14</sup>	\$8,585,454	3,636

1 1 6 Britaire // 0111611		- 7,5
Age Group <sup>15</sup>	Number	Percent <sup>10</sup>
0-20 years	7,408	57%
21-64 years	4,756	37%
65+ years	737	6%
85+ years	150	1%

Medallion 3 Plans Operating in State <sup>16</sup>
Anthem
Optima Family Care

Wiost Othizeu Hospitals
Riverside Hospital
Riverside Behavioral Health Center
Mary Immaculate Hospital
Maryview Hospital
Children's Hospital of Kings Daughters

Most Utilized Nursing Facilities
Newport News Nursing and Rehabilitation
James River Convalescent Center
Hampton-Newport News CSB
Coliseum Park Nursing Home
St. Francis Nursing Center

<sup>1</sup> This data is deemed reliable, however, due to the transient nature of the population and exacting geographic boundaries of the districts, there may be some variation in the data.

<sup>&</sup>lt;sup>2</sup> Figures based on all enrollees with a valid Virginia zip code; individuals enrolled under a temporary detention order are not included

<sup>&</sup>lt;sup>3</sup> Fee-for-Service includes individuals enrolled in adult care residences

<sup>&</sup>lt;sup>4</sup> Individuals are mutually exclusive between FFS, CCC, PACE or MCO categories

<sup>&</sup>lt;sup>5</sup> Based on any Medicare insurance, Part A, Part B or Parts A and B; individuals may be included in FFS, CCC or PACE counts

<sup>&</sup>lt;sup>6</sup> Includes skilled nursing facilities and intermediate care facilities; individuals included in FFS or CCC counts

<sup>&</sup>lt;sup>7</sup> Individuals in waivers may be included in FFS, CCC or MCO counts

<sup>&</sup>lt;sup>8</sup> Excludes transportation and other per member per month costs

<sup>&</sup>lt;sup>9</sup> Full coverage groups may include emergency (i.e., short term) Medicaid enrollees; **Adults** include adults in low-income families with children categories, former foster care and adult refugees; **Children** does not include children in blind, disabled, or pregnant women categories; **Other** includes individuals enrolled in limited benefit categories such as family planning services, the SMI GAP program and certain Medicare beneficiaries; **SMI Gap** is a sub-category of **Other** 

<sup>10</sup> Numbers may not add up to 100% due to rounding

<sup>11</sup> Recipients are unduplicated within each category but may be duplicated between categories

<sup>&</sup>lt;sup>12</sup> Includes skilled nursing facilities, intermediate care facilities, home health, consumer directed services and assessments

<sup>&</sup>lt;sup>13</sup> Includes capitation payments to plans

<sup>&</sup>lt;sup>14</sup> Includes laboratory, x-ray, physician and other practitioner claims

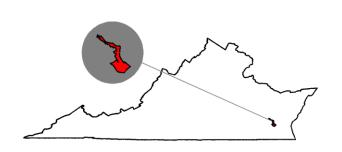
<sup>&</sup>lt;sup>15</sup> Age 85+ is a subset of the 65+ category

<sup>&</sup>lt;sup>16</sup>Does not include health plans participating in the CCC program: Humana, Virginia Premier Health Plan and Anthem

### Medicaid At-A-Glance<sup>1</sup> January 2016 – House District 95 Comprised of part of the Cities of Hampton and Newport News

(SFY 2015 Data Below)

<b>Total Population District (2010):</b>	80,071
Medicaid/FAMIS Population <sup>2</sup> :	27,643
<b>Population with Medicaid or FAMIS:</b>	35%
Enrolled Fee-for-Service (FFS) <sup>3</sup> :	5,992
Enrolled Managed Care Organization (MCO):	20,477
Commonwealth Coordinate Care (CCC):	1,059
In PACE Program <sup>4</sup> :	115
Dually Eligible Medicare Enrollees <sup>5</sup> :	3,065
In Nursing Facility <sup>6</sup> :	232
In Home/Community-based Waiver <sup>7</sup> :	430
In Money Follows the Person Program (MFP):	3
Total Costs for All recipients <sup>8</sup> :	\$125,626,704



Covered Population <sup>9</sup>	Number	Percent <sup>10</sup>
Adults	3,453	12%
Aged	761	3%
Blind and Disabled	3,570	13%
Children	14,653	53%
Other	4,428	16%
SMI GAP	94	0%
Pregnant women	778	3%

Pregnant women	778	3%
Age Group <sup>15</sup>	Number	Percent <sup>10</sup>
0-20 years	15,641	57%
21-64 years	10,362	37%
65+ years	1,640	6%
85+ years	271	1%

<b>Service Categories</b>	Total cost	Recipients <sup>11</sup>
Acute Care	\$13,451,472	4,352
Behavioral Health	\$20,205,617	2,043
Dental	\$453,197	8,115
Long Term Care <sup>12</sup>	\$10,296,542	652
MCO Payments <sup>13</sup>	\$68,927,957	22,299
Pharmacy	\$804,962	3,115
Primary Care <sup>14</sup>	\$11,486,958	7,317

Medallion 3 Plans Operating in State <sup>16</sup>		
Anthem		
Optima Family Care		

Most	Utilized	Host	nitals
TATOSC	CUIIIZCU	T TTOO	JICUIS

Riverside Hospital

Riverside Behavioral Health Center

Mary Immaculate Hospital

Sentara Hampton General Hospital

Sentara Norfolk General Hospital

Most	Utilized	l Nurs	ing F	'acilities

James River Convalescent Center

Northampton Convalescent Center

Coliseum Park Nursing Home

The Gardens At Warwick Forest

The ARC of the Virginia Peninsula

<sup>&</sup>lt;sup>1</sup> This data is deemed reliable, however, due to the transient nature of the population and exacting geographic boundaries of the districts, there may be some variation in the data.

<sup>&</sup>lt;sup>2</sup> Figures based on all enrollees with a valid Virginia zip code; individuals enrolled under a temporary detention order are not included

<sup>&</sup>lt;sup>3</sup> Fee-for-Service includes individuals enrolled in adult care residences

<sup>&</sup>lt;sup>4</sup> Individuals are mutually exclusive between FFS, CCC, PACE or MCO categories

<sup>&</sup>lt;sup>5</sup> Based on any Medicare insurance, Part A, Part B or Parts A and B; individuals may be included in FFS, CCC or PACE counts

<sup>&</sup>lt;sup>6</sup> Includes skilled nursing facilities and intermediate care facilities; individuals included in FFS or CCC counts

<sup>&</sup>lt;sup>7</sup> Individuals in waivers may be included in FFS, CCC or MCO counts

<sup>&</sup>lt;sup>8</sup> Excludes transportation and other per member per month costs

<sup>&</sup>lt;sup>9</sup> Full coverage groups may include emergency (i.e., short term) Medicaid enrollees; **Adults** include adults in low-income families with children categories, former foster care and adult refugees; **Children** does not include children in blind, disabled, or pregnant women categories; **Other** includes individuals enrolled in limited benefit categories such as family planning services, the SMI GAP program and certain Medicare beneficiaries; **SMI Gap** is a sub-category of **Other** 

<sup>&</sup>lt;sup>10</sup> Numbers may not add up to 100% due to rounding

<sup>&</sup>lt;sup>11</sup> Recipients are unduplicated within each category but may be duplicated between categories

<sup>&</sup>lt;sup>12</sup> Includes skilled nursing facilities, intermediate care facilities, home health, consumer directed services and assessments

<sup>&</sup>lt;sup>13</sup> Includes capitation payments to plans

<sup>&</sup>lt;sup>14</sup> Includes laboratory, x-ray, physician and other practitioner claims

<sup>&</sup>lt;sup>15</sup> Age 85+ is a subset of the 65+ category

<sup>&</sup>lt;sup>16</sup>Does not include health plans participating in the CCC program: Humana, Virginia Premier Health Plan and Anthem

### Comprised of part of James City and York Counties

(SFY 2015 Data Below)

Total Population District (2010): Medicaid/FAMIS Population <sup>2</sup> :	79,217 8,194
Population with Medicaid or FAMIS:	10%
Enrolled Fee-for-Service (FFS) <sup>3</sup> :	2,221
Enrolled Managed Care Organization (MCO):	5,693
Commonwealth Coordinate Care (CCC):	274
In PACE Program <sup>4</sup> :	6
Dually Eligible Medicare Enrollees <sup>5</sup> :	1,007
In Nursing Facility <sup>6</sup> :	137
In Home/Community-based Waiver <sup>7</sup> :	218
In Money Follows the Person Program (MFP):	2
Total Costs for All recipients <sup>8</sup> :	\$33,707,591



Covered Population <sup>9</sup>	Number	Percent <sup>10</sup>
Adults	745	9%
Aged	315	4%
Blind and Disabled	819	10%
Children	4,632	57%
Other	1,443	18%
SMI GAP	21	0%
Pregnant women	240	3%

Service Categories	Total cost	Recipients <sup>11</sup>
Acute Care	\$3,763,664	1,406
Behavioral Health	\$2,741,487	364
Dental	\$125,610	2,157
Long Term Care <sup>12</sup>	\$5,667,426	307
MCO Payments <sup>13</sup>	\$16,260,057	5,787
Pharmacy	\$368,627	1,094
Primary Care <sup>14</sup>	\$4,780,718	2,368

regnant women	210	370
Age Group <sup>15</sup>	Number	Percent <sup>10</sup>
0-20 years	4,912	60%
21-64 years	2,701	33%
65+ years	581	7%
85+ years	143	2%

Medallion 3 Plans Operating in State <sup>16</sup>
Anthem
Optima Family Care

Most	<b>Utilized</b>	Hosp	itals
------	-----------------	------	-------

Sentara Williamsburg Community Hospital

Riverside Behavioral Health Center

Riverside Hospital

The Pavilion At Williamsburg Place

Virginia Commonwealth University Health Systems

### **Most Utilized Nursing Facilities**

Regency Health Care Center

York Convalescent Center

Envoy of Williamsburg, LLC

St. Francis Nursing Center

Williamsburg Facility Operations LLC

<sup>&</sup>lt;sup>1</sup> This data is deemed reliable, however, due to the transient nature of the population and exacting geographic boundaries of the districts, there may be some variation in the data.

<sup>&</sup>lt;sup>2</sup> Figures based on all enrollees with a valid Virginia zip code; individuals enrolled under a temporary detention order are not included

<sup>&</sup>lt;sup>3</sup> Fee-for-Service includes individuals enrolled in adult care residences

<sup>&</sup>lt;sup>4</sup> Individuals are mutually exclusive between FFS, CCC, PACE or MCO categories

<sup>&</sup>lt;sup>5</sup> Based on any Medicare insurance, Part A, Part B or Parts A and B; individuals may be included in FFS, CCC or PACE counts

<sup>&</sup>lt;sup>6</sup> Includes skilled nursing facilities and intermediate care facilities; individuals included in FFS or CCC counts

<sup>&</sup>lt;sup>7</sup> Individuals in waivers may be included in FFS, CCC or MCO counts

<sup>&</sup>lt;sup>8</sup> Excludes transportation and other per member per month costs

<sup>&</sup>lt;sup>9</sup> Full coverage groups may include emergency (i.e., short term) Medicaid enrollees; **Adults** include adults in low-income families with children categories, former foster care and adult refugees; **Children** does not include children in blind, disabled, or pregnant women categories; **Other** includes individuals enrolled in limited benefit categories such as family planning services, the SMI GAP program and certain Medicare beneficiaries; **SMI Gap** is a sub-category of **Other** 

<sup>10</sup> Numbers may not add up to 100% due to rounding

<sup>&</sup>lt;sup>11</sup> Recipients are unduplicated within each category but may be duplicated between categories

<sup>&</sup>lt;sup>12</sup> Includes skilled nursing facilities, intermediate care facilities, home health, consumer directed services and assessments

<sup>&</sup>lt;sup>13</sup> Includes capitation payments to plans

<sup>&</sup>lt;sup>14</sup> Includes laboratory, x-ray, physician and other practitioner claims

<sup>&</sup>lt;sup>15</sup> Age 85+ is a subset of the 65+ category

<sup>&</sup>lt;sup>16</sup>Does not include health plans participating in the CCC program: Humana, Virginia Premier Health Plan and Anthem

Comprised of all of New Kent County; and part of Hanover and King William Counties (SFY 2015 Data Below)

Total Population District (2010): Medicaid/FAMIS Population <sup>2</sup> :	79,386 8,657
Population with Medicaid or FAMIS:	11%
Enrolled Fee-for-Service (FFS) <sup>3</sup> :	2,424
Enrolled Managed Care Organization (MCO):	5,922
Commonwealth Coordinate Care (CCC):	303
In PACE Program <sup>4</sup> :	8
Dually Eligible Medicare Enrollees <sup>5</sup> :	1,190
In Nursing Facility <sup>6</sup> :	204
In Home/Community-based Waiver <sup>7</sup> :	390
In Money Follows the Person Program (MFP):	4
Total Costs for All recipients <sup>8</sup> :	\$41,691,740



Covered Population <sup>9</sup>	Number	Percent <sup>10</sup>
Adults	901	10%
Aged	395	5%
Blind and Disabled	969	11%
Children	4,672	54%
Other	1,519	18%
SMI GAP	23	0%
Pregnant women	201	2%

Acute Care       \$3,493,415       1,340         Behavioral Health       \$4,369,165       516         Dental       \$83,406       2,618         Long Term Care <sup>12</sup> \$6,068,091       380         MCO Payments <sup>13</sup> \$17,912,375       6,224         Pharmacy       \$495,379       1,263         Primary Care <sup>14</sup> \$9,269,908       2,661	Service Categories	Total cost	Recipients
Dental       \$83,406       2,618         Long Term Care <sup>12</sup> \$6,068,091       380         MCO Payments <sup>13</sup> \$17,912,375       6,224         Pharmacy       \$495,379       1,263	Acute Care	\$3,493,415	1,340
Long Term Care <sup>12</sup> \$6,068,091       380         MCO Payments <sup>13</sup> \$17,912,375       6,224         Pharmacy       \$495,379       1,263	Behavioral Health	\$4,369,165	516
MCO Payments <sup>13</sup> \$17,912,375 6,224 Pharmacy \$495,379 1,263	Dental	\$83,406	2,618
<b>Pharmacy</b> \$495,379 1,263	Long Term Care <sup>12</sup>	\$6,068,091	380
	MCO Payments <sup>13</sup>	\$17,912,375	6,224
<b>Primary Care</b> <sup>14</sup> \$9,269,908 2,661	Pharmacy	\$495,379	1,263
·	Primary Care <sup>14</sup>	\$9,269,908	2,661

1 regnant women	201	270
Age Group <sup>15</sup>	Number	Percent <sup>10</sup>
0-20 years	5,039	58%
21-64 years	2,925	34%
65+ years	693	8%
85+ years	186	2%

Medallion 3 Plans Operating in State <sup>16</sup>
Anthem
Optima Family Care
Virginia Premier Health Plan

### **Most Utilized Hospitals**

Bon Secours Memorial Regional Medical Center

Virginia Commonwealth University Health Systems

St. Mary's Hospital of Richmond

Henrico Doctors Hospital

Richmond Community Hospital

	T. 474 T	·	
Most I	Itilized	Nurging	<b>Facilities</b>

Autumn Care of Mechanicsville

Hanover Health and Rehabilitation Center

Ashland Convalescent Center

Golden Living Elizabeth Adam Crump Manor

Manor Care Stratford Hall of Richmond Virginia LLC

<sup>&</sup>lt;sup>1</sup> This data is deemed reliable, however, due to the transient nature of the population and exacting geographic boundaries of the districts, there may be some variation in the data.

<sup>&</sup>lt;sup>2</sup> Figures based on all enrollees with a valid Virginia zip code; individuals enrolled under a temporary detention order are not included

<sup>&</sup>lt;sup>3</sup> Fee-for-Service includes individuals enrolled in adult care residences

<sup>&</sup>lt;sup>4</sup> Individuals are mutually exclusive between FFS, CCC, PACE or MCO categories

<sup>&</sup>lt;sup>5</sup> Based on any Medicare insurance, Part A, Part B or Parts A and B; individuals may be included in FFS, CCC or PACE counts

<sup>&</sup>lt;sup>6</sup> Includes skilled nursing facilities and intermediate care facilities; individuals included in FFS or CCC counts

<sup>&</sup>lt;sup>7</sup> Individuals in waivers may be included in FFS, CCC or MCO counts

<sup>&</sup>lt;sup>8</sup> Excludes transportation and other per member per month costs

<sup>&</sup>lt;sup>9</sup> Full coverage groups may include emergency (i.e., short term) Medicaid enrollees; **Adults** include adults in low-income families with children categories, former foster care and adult refugees; **Children** does not include children in blind, disabled, or pregnant women categories; **Other** includes individuals enrolled in limited benefit categories such as family planning services, the SMI GAP program and certain Medicare beneficiaries; **SMI Gap** is a sub-category of **Other** 

<sup>10</sup> Numbers may not add up to 100% due to rounding

<sup>&</sup>lt;sup>11</sup> Recipients are unduplicated within each category but may be duplicated between categories

<sup>&</sup>lt;sup>12</sup> Includes skilled nursing facilities, intermediate care facilities, home health, consumer directed services and assessments

<sup>&</sup>lt;sup>13</sup> Includes capitation payments to plans

<sup>&</sup>lt;sup>14</sup> Includes laboratory, x-ray, physician and other practitioner claims

<sup>&</sup>lt;sup>15</sup> Age 85+ is a subset of the 65+ category

<sup>&</sup>lt;sup>16</sup>Does not include health plans participating in the CCC program: Humana, Virginia Premier Health Plan and Anthem

Comprised of all of Essex, Gloucester, King and Queen, Mathews, and Middlesex Counties; and part of and Prince William County

(SFY 2015 Data Below)

	(DI I ZOIS Data I
<b>Total Population District (2010):</b>	79,251
Medicaid/FAMIS Population <sup>2</sup> :	14,422
Population with Medicaid or FAMIS:	18%
Enrolled Fee-for-Service (FFS) <sup>3</sup> :	4,046
Enrolled Managed Care Organization (MCO):	9,637
Commonwealth Coordinate Care (CCC):	739
In PACE Program <sup>4</sup> :	0
Dually Eligible Medicare Enrollees <sup>5</sup> :	2,569
In Nursing Facility <sup>6</sup> :	450
In Home/Community-based Waiver <sup>7</sup> :	584
In Money Follows the Person Program (MFP):	2
Total Costs for All recipients <sup>8</sup> :	\$80,105,387



Covered Population <sup>9</sup>	Number	Percent <sup>10</sup>
Adults	1,384	10%
Aged	875	6%
Blind and Disabled	1,988	14%
Children	7,140	50%
Other	2,648	18%
SMI GAP	39	0%
Pregnant women	387	3%

Age Group <sup>15</sup>	Number	Percent <sup>10</sup>
0-20 years	7,618	53%
21-64 years	5,248	36%
65+ years	1,556	11%
85+ years	389	3%

Service Categories	Total cost	Recipients <sup>11</sup>
Acute Care	\$5,541,491	2,746
Behavioral Health	\$6,698,476	1,019
Dental	\$279,343	3,725
Long Term Care <sup>12</sup>	\$15,348,648	921
MCO Payments <sup>13</sup>	\$33,338,500	10,416
Pharmacy	\$888,868	2,277
Primary Care <sup>14</sup>	\$18,010,061	5,035

Medallion 3 Plans Operating in State <sup>16</sup>	
Anthem	
Optima Family Care	

### **Most Utilized Hospitals**

Riverside Hospital

Virginia Commonwealth University Health Systems

Riverside Behavioral Health Center

Bon Secours Memorial Regional Medical Center

Sentara Williamsburg Community Hospital

#### **Most Utilized Nursing Facilities**

Walter Reed Convalescent and Rehabilitation Center

Riverside Convalescent Center-Mathews

Riverside Convalescent Center-Saluda

Mizpah Health Care Center, Inc.

Essex Rehabilitation and Care Center

<sup>&</sup>lt;sup>1</sup> This data is deemed reliable, however, due to the transient nature of the population and exacting geographic boundaries of the districts, there may be some variation in the data.

<sup>&</sup>lt;sup>2</sup> Figures based on all enrollees with a valid Virginia zip code; individuals enrolled under a temporary detention order are not included

<sup>&</sup>lt;sup>3</sup> Fee-for-Service includes individuals enrolled in adult care residences

<sup>&</sup>lt;sup>4</sup> Individuals are mutually exclusive between FFS, CCC, PACE or MCO categories

<sup>&</sup>lt;sup>5</sup> Based on any Medicare insurance, Part A, Part B or Parts A and B; individuals may be included in FFS, CCC or PACE counts

<sup>&</sup>lt;sup>6</sup> Includes skilled nursing facilities and intermediate care facilities; individuals included in FFS or CCC counts

<sup>&</sup>lt;sup>7</sup> Individuals in waivers may be included in FFS, CCC or MCO counts

<sup>&</sup>lt;sup>8</sup> Excludes transportation and other per member per month costs

<sup>&</sup>lt;sup>9</sup> Full coverage groups may include emergency (i.e., short term) Medicaid enrollees; **Adults** include adults in low-income families with children categories, former foster care and adult refugees; **Children** does not include children in blind, disabled, or pregnant women categories; **Other** includes individuals enrolled in limited benefit categories such as family planning services, the SMI GAP program and certain Medicare beneficiaries; **SMI Gap** is a sub-category of **Other** 

<sup>10</sup> Numbers may not add up to 100% due to rounding

<sup>&</sup>lt;sup>11</sup> Recipients are unduplicated within each category but may be duplicated between categories

<sup>12</sup> Includes skilled nursing facilities, intermediate care facilities, home health, consumer directed services and assessments

<sup>&</sup>lt;sup>13</sup> Includes capitation payments to plans

<sup>&</sup>lt;sup>14</sup> Includes laboratory, x-ray, physician and other practitioner claims


<sup>&</sup>lt;sup>15</sup> Age 85+ is a subset of the 65+ category

<sup>&</sup>lt;sup>16</sup>Does not include health plans participating in the CCC program: Humana, Virginia Premier Health Plan and Anthem

Comprised of all of King George, Lancaster, Northumberland, Richmond, and Westmoreland Counties; and part of Caroline County

(SFY 2015 Data Below)

	(DI I 2015 Data I
<b>Total Population District (2010):</b>	80,332
Medicaid/FAMIS Population <sup>2</sup> :	16,285
Population with Medicaid or FAMIS:	20%
Enrolled Fee-for-Service (FFS) <sup>3</sup> :	4,386
Enrolled Managed Care Organization (MCO):	11,068
Commonwealth Coordinate Care (CCC):	831
In PACE Program <sup>4</sup> :	0
Dually Eligible Medicare Enrollees <sup>5</sup> :	2,820
In Nursing Facility <sup>6</sup> :	423
In Home/Community-based Waiver <sup>7</sup> :	478
In Money Follows the Person Program (MFP):	0
Total Costs for All recipients <sup>8</sup> :	\$72,918,010



Covered Population9	Number	Percent <sup>10</sup>
Adults	1,682	10%
Aged	990	6%
Blind and Disabled	1,901	12%
Children	8,335	51%
Other	2,987	18%
SMI GAP	25	0%
Pregnant women	390	2%

8		
Age Group <sup>15</sup>	Number	Percent <sup>10</sup>
0-20 years	8,806	54%
21-64 years	5,613	34%
65+ years	1,866	11%
85+ years	425	3%

Service Categories	Total cost	Recipients <sup>11</sup>
Acute Care	\$6,952,632	2,750
Behavioral Health	\$6,856,245	852
Dental	\$224,621	4,587
Long Term Care <sup>12</sup>	\$13,864,879	829
MCO Payments <sup>13</sup>	\$36,766,891	11,656
Pharmacy	\$694,065	2,117
Primary Care <sup>14</sup>	\$7,558,677	5,134

Medallion 3 Plans Operating in State <sup>16</sup>
Anthem
Optima Family Care
Virginia Premier Health Plan

	-	-		
L W PAYS		8 I B W / AY		r s
Most		7 I I I I I I	 MILLER	

Mary Washington Hospital

Virginia Commonwealth University Health Systems

Bon Secours Memorial Regional Medical Center

Poplar Springs Hospital

Spotsylvania Medical Center, Inc.

#### **Most Utilized Nursing Facilities**

Lancashire Convalescent and Rehabilitation Center

Bowling Green Health and Rehabilitation Center

Heritage Hall-King George

Mary Washington Health Center LLC

The Orchard

<sup>&</sup>lt;sup>1</sup> This data is deemed reliable, however, due to the transient nature of the population and exacting geographic boundaries of the districts, there may be some variation in the data.

<sup>&</sup>lt;sup>2</sup> Figures based on all enrollees with a valid Virginia zip code; individuals enrolled under a temporary detention order are not included

<sup>&</sup>lt;sup>3</sup> Fee-for-Service includes individuals enrolled in adult care residences

<sup>&</sup>lt;sup>4</sup> Individuals are mutually exclusive between FFS, CCC, PACE or MCO categories

<sup>&</sup>lt;sup>5</sup> Based on any Medicare insurance, Part A, Part B or Parts A and B; individuals may be included in FFS, CCC or PACE counts

<sup>&</sup>lt;sup>6</sup> Includes skilled nursing facilities and intermediate care facilities; individuals included in FFS or CCC counts

<sup>&</sup>lt;sup>7</sup> Individuals in waivers may be included in FFS, CCC or MCO counts

<sup>&</sup>lt;sup>8</sup> Excludes transportation and other per member per month costs

<sup>&</sup>lt;sup>9</sup> Full coverage groups may include emergency (i.e., short term) Medicaid enrollees; **Adults** include adults in low-income families with children categories, former foster care and adult refugees; **Children** does not include children in blind, disabled, or pregnant women categories; **Other** includes individuals enrolled in limited benefit categories such as family planning services, the SMI GAP program and certain Medicare beneficiaries; **SMI Gap** is a sub-category of **Other** 

<sup>10</sup> Numbers may not add up to 100% due to rounding

<sup>&</sup>lt;sup>11</sup> Recipients are unduplicated within each category but may be duplicated between categories

<sup>&</sup>lt;sup>12</sup> Includes skilled nursing facilities, intermediate care facilities, home health, consumer directed services and assessments

<sup>&</sup>lt;sup>13</sup> Includes capitation payments to plans

<sup>&</sup>lt;sup>14</sup> Includes laboratory, x-ray, physician and other practitioner claims

<sup>&</sup>lt;sup>15</sup> Age 85+ is a subset of the 65+ category

<sup>&</sup>lt;sup>16</sup>Does not include health plans participating in the CCC program: Humana, Virginia Premier Health Plan and Anthem

Comprised of all of Accomack and Northampton Counties; and part of the Cities of Norfolk and Virginia Beach (SFY 2015 Data Below)

<b>Total Population District (2010):</b>	80,037
<b>Medicaid/FAMIS Population<sup>2</sup>:</b>	22,073
Population with Medicaid or FAMIS:	28%
Enrolled Fee-for-Service (FFS) <sup>3</sup> :	6,389
Enrolled Managed Care Organization (MCO):	14,975
Commonwealth Coordinate Care (CCC):	701
In PACE Program <sup>4</sup> :	8
Dually Eligible Medicare Enrollees <sup>5</sup> :	3,607
In Nursing Facility <sup>6</sup> :	404
In Home/Community-based Waiver <sup>7</sup> :	851
In Money Follows the Person Program (MFP):	7
Total Costs for All recipients <sup>8</sup> :	\$101,993,076



Covered Population <sup>9</sup>	Number	Percent <sup>10</sup>
Adults	2,064	9%
Aged	1,105	5%
Blind and Disabled	3,136	14%
Children	11,274	51%
Other	3,842	17%
SMI GAP	77	0%
Pregnant women	652	3%

<b>Service Categories</b>	Total cost	Recipients <sup>11</sup>
Acute Care	\$9,787,314	4,559
Behavioral Health	\$14,254,268	1,307
Dental	\$246,759	6,930
Long Term Care <sup>12</sup>	\$14,259,360	992
MCO Payments <sup>13</sup>	\$49,298,683	15,883
Pharmacy	\$1,008,633	3,249
Primary Care <sup>14</sup>	\$13,138,059	7,561

i regnant women	032	3/0
Age Group <sup>15</sup>	Number	Percent <sup>10</sup>
0-20 years	12,024	54%
21-64 years	7,858	36%
65+ years	2,191	10%
85+ years	442	2%

Medallion 3 Plans Operating in State <sup>16</sup>
Optima Family Care
Anthem
Virginia Premier Health Plan

Wost Ctilized Hospitals
Shore Memorial Hospital
Sentara Norfolk General Hospital
Bon Secours Depaul Medical Center
Virginia Beach Psychiatric Center
The Pavilion At Williamsburg Place

Most Utilized Nursing Facilities
Heritage Hall-Nassawadox
Riverside Shore Rehabilitation Center
Arcadia Nursing Center
Envoy of Thornton Hall
Autumn Care of Norfolk

<sup>&</sup>lt;sup>1</sup> This data is deemed reliable, however, due to the transient nature of the population and exacting geographic boundaries of the districts, there may be some variation in the data.

<sup>&</sup>lt;sup>2</sup> Figures based on all enrollees with a valid Virginia zip code; individuals enrolled under a temporary detention order are not included

<sup>&</sup>lt;sup>3</sup> Fee-for-Service includes individuals enrolled in adult care residences

<sup>&</sup>lt;sup>4</sup> Individuals are mutually exclusive between FFS, CCC, PACE or MCO categories

<sup>&</sup>lt;sup>5</sup> Based on any Medicare insurance, Part A, Part B or Parts A and B; individuals may be included in FFS, CCC or PACE counts

<sup>&</sup>lt;sup>6</sup> Includes skilled nursing facilities and intermediate care facilities; individuals included in FFS or CCC counts

<sup>&</sup>lt;sup>7</sup> Individuals in waivers may be included in FFS, CCC or MCO counts

<sup>&</sup>lt;sup>8</sup> Excludes transportation and other per member per month costs

<sup>&</sup>lt;sup>9</sup> Full coverage groups may include emergency (i.e., short term) Medicaid enrollees; Adults include adults in low-income families with children categories, former foster care and adult refugees; Children does not include children in blind, disabled, or pregnant women categories; Other includes individuals enrolled in limited benefit categories such as family planning services, the SMI GAP program and certain Medicare beneficiaries; SMI Gap is a sub-category of Other
<sup>10</sup> Numbers may not add up to 100% due to rounding

<sup>&</sup>lt;sup>11</sup> Recipients are unduplicated within each category but may be duplicated between categories

<sup>&</sup>lt;sup>12</sup> Includes skilled nursing facilities, intermediate care facilities, home health, consumer directed services and assessments

<sup>&</sup>lt;sup>13</sup> Includes capitation payments to plans

<sup>&</sup>lt;sup>14</sup> Includes laboratory, x-ray, physician and other practitioner claims

<sup>&</sup>lt;sup>15</sup> Age 85+ is a subset of the 65+ category

<sup>&</sup>lt;sup>16</sup>Does not include health plans participating in the CCC program: Humana, Virginia Premier Health Plan and Anthem